Mounting Option
#4-40 Unified Threaded Inserts

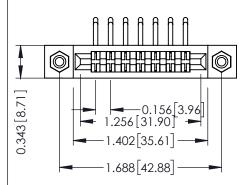
Contact Detail

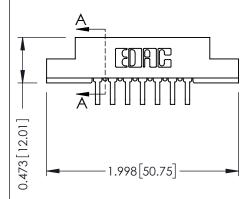
90 Degree Bend (Code 422 and 440 Contacts) .156 [3.96] Contact Spacing x .200 [5.08] Row Spacing THIS IS A C.A.D. GENERATED DRAWING DO NOT MAKE MANUAL REVISIONS TO MAS

ISSUE NUMBE

ORIGINAL







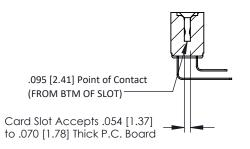
See Accompanying Pages for:

- Contact Bend Details
- Mounting Options

SECTION A-A

307 ENG MASTER
DATE: AUG. 11/09

SHEET 1 OF 3



J.LEE

307 Assembly

NTS

307 / 357 Card Edge Connector Part Number: 307-014-459-208			А
			D
			С
	EDAC INC	THESE DRAWINGS AND SPECIFICATIONS ARE THE PROPERTY OF EDAC INC.,AND	S
	TORONTO, ONTARIO CANADA	SHALL NOT BE REPRODUCED, OR COPIED OR USED AS THE BASIS FOR THE	D

YOUR CONNECTION TO QUALITY & SERVICE WITHOUT WRITTEN PERMISSION.



