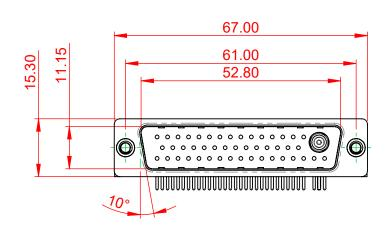


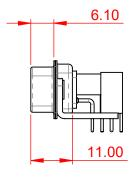
THIS IS A C.A.D. GENERATED DRAWING DO NOT MAKE MANUAL REVISIONS TO MASTER.



ORIGINAL

(1)

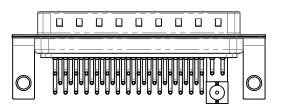




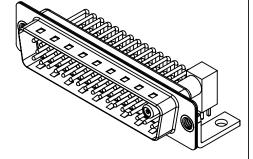
NOTES:

MATERIAL: HOUSING: THERMOPLASTIC POLYESTER, UL94V-0 SHELL: STEEL, Sn or Ni PLATED CONTACT: COPPER ALLOY SEE ORDERING GUIDE FOR PLATING





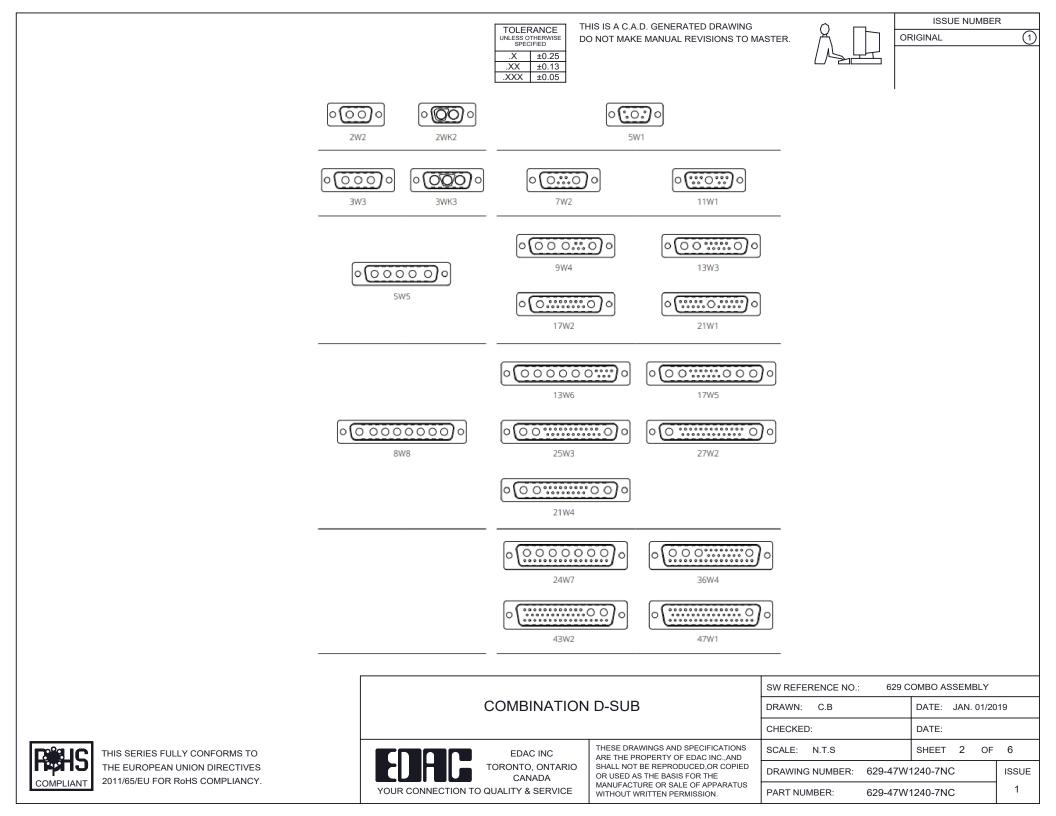
SIGNAL CONTACT CURRENT RATING: 5A PER CONTACT SIGNAL CONTACT RESISTANCE: 10mQ MAX. INSULATOR RESISTANCE: 5000MΩ min. DIELECTRIC WITHSTANDING VOLTAGE: 1000V AC rms



| | COMBINATION D-SUB | | SW REFERENCE NO.: 629 COMBO ASSEMBLY | | | |
|--------------------------------------|--|---------------------------------|--------------------------------------|-------|--|--|
| COMBINATION | | | DATE: JAN. 01/20 | 19 | | |
| | | | DATE: | | | |
| EDAC INC | THESE DRAWINGS AND SPECIFICATIONS ARE THE PROPERTY OF EDAC INC.,AND SHALL NOT BE REPRODUCED,OR COPIED OR USED AS THE BASIS FOR THE MANUFACTURE OR SALE OF APPARATUS WITHOUT WRITTEN PERMISSION. | SCALE: (IN C.A.D. 1:1) | SHEET 1 OF | 4 | | |
| TORONTO, ONTARIO CANADA | | DRAWING NUMBER: 629-47W1240-7NC | | ISSUE | | |
| YOUR CONNECTION TO QUALITY & SERVICE | | PART NUMBER: 629-47W | 1240-7NC | 1 | | |



THIS SERIES FULLY CONFORMS TO THE EUROPEAN UNION DIRECTIVES 2011/65/EU FOR RoHS COMPLIANCY.





THIS IS A C.A.D. GENERATED DRAWING DO NOT MAKE MANUAL REVISIONS TO MASTER.

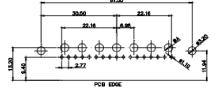




5W1 Male/Female

7W2 Male/Female





5W5 Male

2W2 / 2WK2

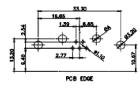


PCB EDGE

8W8 Male



PCB EDGE



POB EDGE

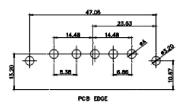
2.77

22.70

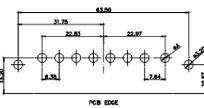
2.77

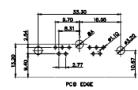
PCB EDGE

5W5 Female

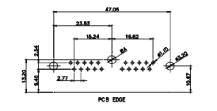




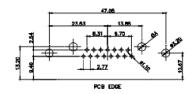


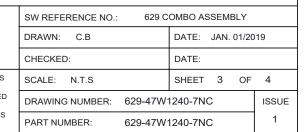


21W1 Male/Female

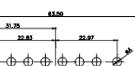


| CURRENT RATING / | ÞΙ |
|------------------|----|
| 10A / 2.2 | |
| 20A / 3.3 | |
| 30A / 3.7 | |
| 40A / 4.2 | |





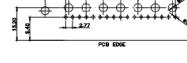
A











21W4 Male/Female

COMPLIANT

THIS SERIES FULLY CONFORMS TO THE EUROPEAN UNION DIRECTIVES 2011/65/EU FOR RoHS COMPLIANCY.

| | | SW REFEF | RENCE NO.: | 62 |
|--------------------------------------|--|----------|------------|--------|
| COMBINATION | I D-SUB | DRAWN: | C.B | |
| | | CHECKED | | |
| EDAC INC | THESE DRAWINGS AND SPECIFICATIONS ARE THE PROPERTY OF EDAC INC.,AND | SCALE: | N.T.S | |
| TORONTO, ONTARIO CANADA | SHALL NOT BE REPRODUCED, OR COPIED OR USED AS THE BASIS FOR THE | DRAWING | NUMBER: | 629-47 |
| YOUR CONNECTION TO QUALITY & SERVICE | MANUFACTURE OR SALE OF APPARATUS WITHOUT WRITTEN PERMISSION. | PART NUM | IBER: | 629-47 |

11W1 Male/Female

17W2 Male/Female

PCB EDGE

27W2 Male/Female

ORIGINAL

ISSUE NUMBER

(1)

THIS IS A C.A.D. GENERATED DRAWING TOLERANCE UNLESS OTHERWISE SPECIFIED DO NOT MAKE MANUAL REVISIONS TO MASTER.



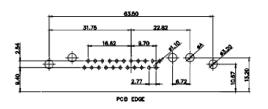












13W3 Male





25W3 Male





24.77

PCB EDGE

13W3 Female



31.75

32.00

15.50

36W4 Female



13W6 Male





0.50

2.77

22,16

20.78

20.70

13.72

PCB EDGE

13W6 Female

.X ±0.25 .XX ±0.13 .XXX ±0.05

43W2 Female



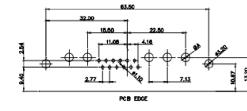
17W5 Male

COMPLIANT

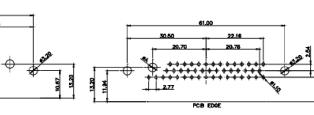












| | | | SW REFERENCE NO.: 629 COMBO ASSEMBLY | | |
|---|--------------------------------------|--|--------------------------------------|------------|-------|
| | COMBINATION | DRAWN: C.B | DATE: JAN. 01/20 | 19 | |
| | | CHECKED: | DATE: | | |
| THIS SERIES FULLY CONFORMS TO THE EUROPEAN UNION DIRECTIVES 2011/65/EU FOR RoHS COMPLIANCY. | EDAC INC | THESE DRAWINGS AND SPECIFICATIONS ARE THE PROPERTY OF EDAC INC.,AND SHALL NOT BE REPRODUCED,OR COPIED OR USED AS THE BASIS FOR THE MANUFACTURE OR SALE OF APPARATUS WITHOUT WRITTEN PERMISSION. | SCALE: N.T.S | SHEET 4 OF | 4 |
| | YOUR CONNECTION TO QUALITY & SERVICE | | DRAWING NUMBER: 629-47W1240-7NC | | ISSUE |
| | | | PART NUMBER: 629-47W | 1240-7NC | 1 |