

# PES.2M.319.CLCT

## SUMMARY

### # Wires

Low voltage 19

Image is for illustrative purpose only

Series 2M

**Termination type** Male crimp

 IP rating
 68 when mated

 AWG wire size
 26.00 - 22.00

 Cable Ø
 6.50 - 13.00 mm

**Status** active

Matching parts FGS.2M.319.CLM

## **Download**

Request a quote

Eplan Catalog

## **TECHNICAL DETAILS**

#### **Mechanics**

Shell Style/Model PE\*: Fixed receptacle, nut fixing and mold stop

**Keying** 3 keys (beta=155, gamma=50, plug: female contacts, receptacle: male contacts)

Housing Material

Brass (chrome plated [SAE AMS 2460]) shell and collet nut, nickel plated [SAE AMS QQ N 290]

brass latch sleeve and mid pieces

Weight 14.30 g

### **Performance**

Configuration 2M.319: 19 Low Voltage

Insulator L: PEEK
Rated Current 4 Amps

## **Specifications**

Contact Type: Crimp Contact Retention: 22 N Contact Dia.: 0.7 mm (0.028in) Bucket Dia.: 0.8 mm (0.031in)

Min. Conductor: 0.14 mm<sup>2</sup> (AWG 26) Max. Conductor: 0.34 mm<sup>2</sup> (AWG 22)

R (max): 6.1 mOhm

Test voltage (kV rms) Contact-contact: 1.2

LEMO products and services are provided "as is". LEMO makes no warranties or representations with regard to LEMO product & services or use of them, express, implied or statutory, including for accuracy, completeness, or security. The user is fully responsible for his products and applications using LEMO components.

Test voltage (kV rms) Contact-shell: 0.95

### **Others**

Endurance (Shell): 3000 mating cycles Temp (min / max): -55°C / +200°C Humidity (max): 21 days at 95%

Gunfire vibration: 25 Hz - 2000 Hz, 3 axis (Apache helicopter)

Vibration-Sine: 30 g, 3 axes, 12 hr [10 Hz - 2000 Hz]

Vibration-Random: 37.8 g rms - 3 axes, 4 hr amb [50 Hz - 2000 Hz]

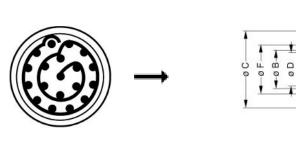
Shock Resistance: 300 g [ 3 ms]

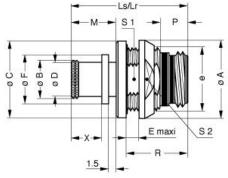
Lighting strike EIA 364-75: 10K amps - 6 times Thermal shock: 5 cycles: -65°C to +150°C

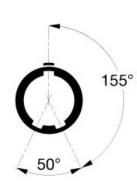
EMI Shielding EIA 364-66A: >= 80 dB (1 GHz), >= 70 dB (3 GHz), >= 58 dB (6 GHz), >= 40 dB (10 GHz)

Salt Spray Corrosion: >1000 hr

## **DRAWINGS**







## **Dimensions**

	А	В	С	D	Е	Lr	Ls	М	Р	R	<b>S</b> 1	S2	e
mm	21	14	20.8	13	5	26	26	10.1	5.3	13.8	15.5	18	M17x1.00
in.	0,83	0,55	0,82	0,51	0,20	1,02	1,02	0,40	0,21	0,54	0,61	0,71	

## **RECOMMENDED BY LEMO**

LEMO products and services are provided "as is". LEMO makes no warranties or representations with regard to LEMO product & services or use of them, express, implied or statutory, including for accuracy, completeness, or security. The user is fully responsible for his products and applications using LEMO components.

## **Tools**

Crimp Tool: DPC.91.701.V

Crimp settings: AWG/Selector = 22-24-26/6-5-5

Positionner: <a href="DCE.91.070.5MVC">DCE.91.070.5MVC</a>
Extractor: <a href="DCF.93.070.4LT">DCF.93.070.4LT</a>
Replacement contact: FGN.0M.555.ZZC

Spanner wrench: Socket for torque wrench DCM.65.180.AZ

LEMO products and services are provided "as is". LEMO makes no warranties or representations with regard to LEMO product & services or use of them, express, implied or statutory, including for accuracy, completeness, or security. The user is fully responsible for his products and applications using LEMO components.