

AEC-Q200 This component was always RoHS compliant from the first date of manufacture.

RF1396C

434.42 MHz

SAW Filter

SM5050-8 Case 5 x 5

- Ideal Front-End Filter for European Wireless Receivers
- · Low-Loss, Coupled-Resonator Quartz Design
- Simple External Impedance Matching
- Complies with Directive 2002/95/EC (RoHS)
- Tape and Reel Standard per ANSI/EIA-481

The RF1396C is a low-loss, compact, and economical surface-acoustic-wave (SAW) filter designed to provide front-end selectivity in 434.420 MHz receivers. Receiver designs using this filter include superheterodynes with 10.7 MHz or 500 kHz IF, direct conversions and super-regeneratives. Typical applications of these receivers are wireless remote-control and security devices operating in Europe under ETSI I-ETS 300 220.

This coupled-resonator filter (CRF) uses selective null placement to provide suppression, typically greater than 40 dB, of the LO and image spurious responses of superhet receivers with 10.7 MHz IF. RFMi's advanced SAW design and fabrication technology is utilized to achieve high performance and very low loss with simple external impedance matching.

Characteristic		Sym	Notes	Minimum	Typical	Maximu m	Units	
Center Frequency at 25°C	Absolute Frequency	f _c			434.420		MHz	
	Tolerance from 434.420 MHz	Δf_{C}				±160	kHz	
Insertion Loss		IL			3.0	5.0	dB	
3 dB Bandwidth		BW ₃		500	700	800	kHz	
Rejection	at f _c - 21.4 MHz (Image)			40	-			
	at f _c - 10.7 MHz (LO)			30	-		dB	
	Ultimate				-			
Temperature	Operating Case Temp.	Т _С		-40		+85	°C	
	Turnover Temperature	Т _О		15	25	35	°C	
	Turnover Frequency	f _O			f _c		MHz	
	Frequency Temperature Coefficient	FTC			0.032		ppm/°C ²	
Frequency Aging	Absolute Value during the First Year	fA			≤10		ppm/yr	
Impedance @ fc Input $Z_{IN} = R_{IN} C_{IN}$		Z _{IN}		2	227 Ω 3.3 pF			
	Output Z _{OUT} = R _{OUT} C _{OUT}	Z _{OUT}		227 Ω 3.3 pF				
Lid Symbolization (Y=year WW=week S=Shift)		427 <u>YWWS</u>						
Standard Reel Quantity 7 Incn Reel		500 Pieces/Reel						
Standard Reel Quantity 13 Inch Reel		3000 Pieces/Reel						



CAUTION: Electrostatic Sensitive Device. Observe precautions for handling.

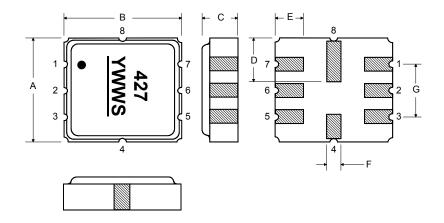
1. The design, manufacturing process, and specifications of this device are subject to change.

2. US or International patents may apply.

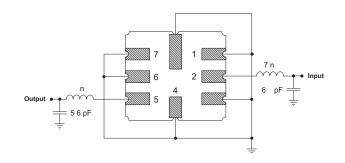
Rating		Value	Units
Input Power Level		10	dBm
DC Voltage		12	VDC
Storage Temperature		-40 to +85	°C
Soldering Temperature	(10 seconds / 5 cycles max.)	260	°C

Electrical Connections

Pin	Connection			
1	Input Ground			
2	Input			
3	Ground			
4	Case Ground			
5	Output			
6	Output Ground			
7	Ground			
8	Case Ground			



Matching Circuit to 50Ω



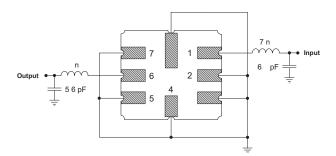
Optional Electrical Connections

Pin	Connection		
1	Input		
2	Input Ground		
3	Ground		
4	Case Ground		
5	Output Ground		
6	Output		
7	Ground		
8	Case Ground		

Case Dimensions

Dimension	mm			Inches			
Dimension	Min	Nom	Max	Min	Nom	Max	
Α	4.8	5.0	5.2	0.189	0.197	0.205	
В	4.8	5.0	5.2	0.189	0.197	0.205	
С			1.7			0.067	
D		2.08			0.082		
E		1.17			0.046		
F		0.64			0.025		
G	2.39	2.54	2.69	0.094	0.100	0.106	

Matching Circuit to 50Ω



Recommended Reflow Profile

- 1. Preheating shall be fixed at 150~180°C for 60~90 seconds.
- 2. Ascending time to preheating temperature 150°C shall be 30 seconds min.
- 3. Heating shall be fixed at 220°C for 50~80 seconds and at 260°C +0/-5°C peak (10 seconds).
- 4. Time: 5 times maximum.

