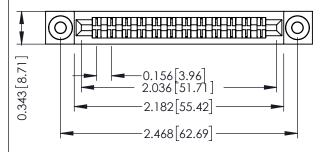
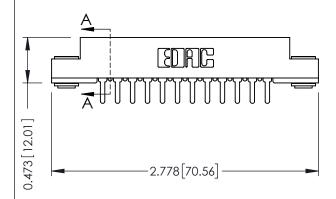
Mounting Option
.116 (2.95) I.D. Floating Eyelets

Contact Detail

PC Tail .046x.013(1.17x0.33) - Tail LG=.213(5.41) .156 [3.96] Contact Spacing x .200 [5.08] Row Spacing THIS IS A C.A.D. GENERATED DRAWING DO NOT MAKE MANUAL REVISIONS TO MAS

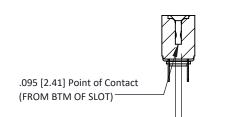
ORIGINAL





See Accompanying Pages for:

- Contact Bend Details
- Mounting Options



J.LEE

SECTION A-A

Card Slot Accepts .054 [1.37] to .070 [1.78] Thick P.C. Board

307 / 357 Card Edge Connector
Part Number: 357-024-520-203

EDAC INC TORONTO, ONTARIO SPECIFICATE OF EDAC ARE THE REPEROPERTY OF EDAC TORONTO, ONTARIO SPECIFICATE OF THE REPEROPERTY OF EDAC TORONTO.

CANADA

YOUR CONNECTION TO QUALITY & SERVICE

THESE DRAWINGS AND SPECIFICATIONS
ARE THE PROPERTY OF EDAC INC.,AND
SHALL NOT BE REPRODUCED,OR COPIEI
OR USED AS THE BASIS FOR THE
MANUFACTURE OR SALE OF APPARATUS
WITHOUT WRITTEN PERMISSION.

SCALE: NTS SHEET 1 OF 3

DRAWING NUMBER
307 Assembly 1

307 ENG MASTER

DATE: AUG. 11/09



