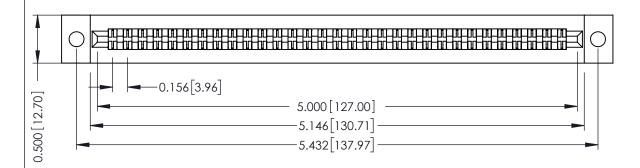
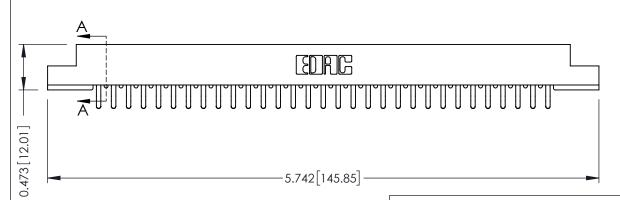
Mounting Option .128 (3.25) Dia. Mounting Holes **Contact Detail**

Extender Board Bend (Code 420 Contacts)

.156 [3.96] Contact Spacing x .200 [5.08] Row Spacing

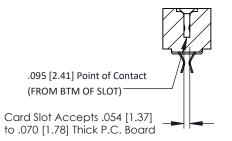




SECTION A-A

307 ENG MASTER

DATE: AUG. 11/09



J.LEE

307 / 357 Card Edge Connector Part Number: 357-062-456-202

YOUR CONNECTION TO QUALITY & SERVICE

NTS SHEET 1 OF 3 307 Assembly

See Accompanying Pages for:

- **Contact Bend Details**
- **Mounting Options**



