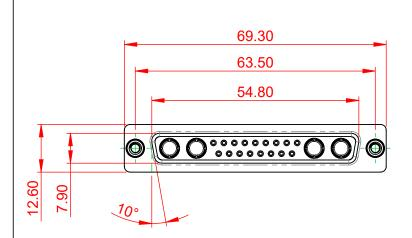
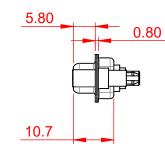


THIS IS A C.A.D. GENERATED DRAWING DO NOT MAKE MANUAL REVISIONS TO MASTER.



ISSUE NUMBER





NOTES:

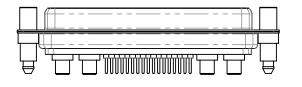
MATERIAL:

HOUSING: THERMOPLASTIC POLYESTER, UL94V-0 SHELL: STEEL, Sn or Ni PLATED CONTACT: COPPER ALLOY SEE ORDERING GUIDE FOR PLATING

OPERATING TEMPERATURE: -55°C ~ 125°C

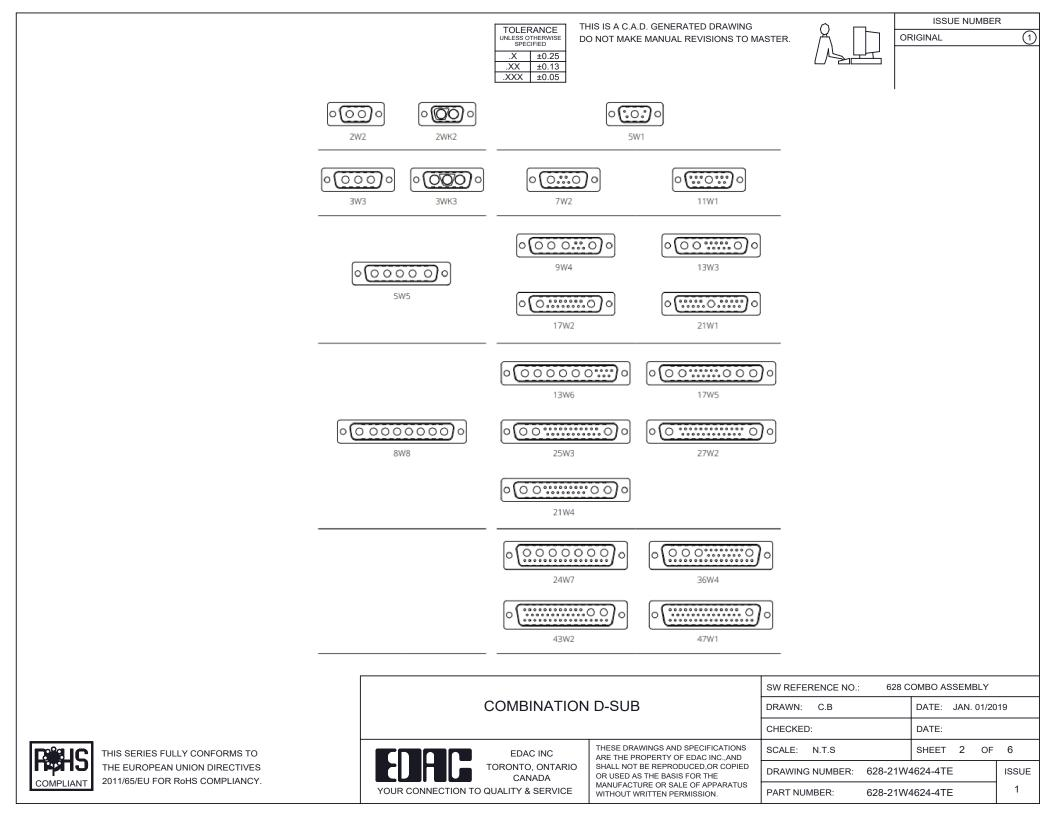
SIGNAL CONTACT CURRENT RATING: 5A PER CONTACT SIGNAL CONTACT RESISTANCE: $10m\Omega$ MAX. INSULATOR RESISTANCE: $5000M\Omega$ min. DIELECTRIC WITHSTANDING VOLTAGE: 1000V AC rms

| | | | | SW REFERENCE NO.: 628 COMBO ASSEMBLY | | | | | |
|--------------|----------------------------|--|------------------------|--------------------------------------|----------|--------------------|-------|--|--|
| | | | | DRAWN: C.B | | DATE: JAN. 01/2019 | | | |
| | | | CHECKED: | | DATE: | | | | |
| | EDAC INC | THESE DRAWINGS AND SPECIFICATIONS ARE THE PROPERTY OF EDAC INC.,AND | SCALE: (IN C.A.D. 1:1) | | SHEET 1 | OF | 4 | | |
| | TORONTO, ONTARIO CANADA | SHALL NOT BE REPRODUCED, OR COPIED OR USED AS THE BASIS FOR THE | DRAWING NUMBER: 62 | 28-21W4 | 1624-4TE | | ISSUE | | |
| YOUR CONNECT | TION TO QUALITY & SERVICE | MANUFACTURE OR SALE OF APPARATUS WITHOUT WRITTEN PERMISSION. | PART NUMBER: 62 | 28-21W4 | 1624-4TE | | 1 | | |





THIS SERIES FULLY CONFORMS TO THE EUROPEAN UNION DIRECTIVES 2011/65/EU FOR RoHS COMPLIANCY.



ISSUE NUMBER THIS IS A C.A.D. GENERATED DRAWING TOLERANCE UNLESS OTHERWISE SPECIFIED ORIGINAL DO NOT MAKE MANUAL REVISIONS TO MASTER. .X ±0.25 .XX ±0.13 .XXX ±0.05



3W3 / 3WK3

8W8 Male

5W1 Male/Female





(1)

21W4 Male/Female



Male/Female



Male/Female

16.5

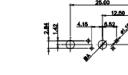
| | | | 15.85 -1.30 -1 | | ¥ 7 1 1 1 1 1 1 1 1 1 1 1 1 1 1 1 1 1 1 |
|---|---|---------------------------------------|--|-----------|--|
| | | 11W1 Male/Female | | : | 27W2 Ma |
| 8W8 Fe | male 31.75 22.83 22.97 4 4 4 4 4 4 4 4 4 4 | | an an an an an an an an an an | ł | |
| | | 17W2 Male/Female | | | 21W1 Ma |
| CURRENT RATING / ØA 10A / 2.2 20A / 3.3 30A / 3.7 40A / 4.2 | | | | | 284 284 |
| | | | | SW REFERI | ENCE NO.: |
| COMBINATION D-SUB | | | | DRAWN: | C.B |
| | | | | CHECKED: | |
| IES FULLY CONFORMS TO | | THESE DRAWINGS AI ARE THE PROPERTY | | SCALE: N | N.T.S |

5W5 Male

5W5 Female

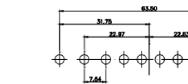
23.53





7W2 Male/Female

33.30





COMPLIANT

THIS SERIE THE EUROPEAN UNION DIRECTIVES 2011/65/EU FOR RoHS COMPLIANCY.

| | SW REFERENCE NO.: 628 COMBO ASSEMBLY | | | | | | |
|--------------------------------------|--|-------------------------|------------|-------|--|--|--|
| COMBINATION | COMBINATION D-SUB DRAWN: C.B DATE: CHECKED: DATE: CHECKED: DATE: CONDUCTORONTO, ONTARIO CANADA THESE DRAWINGS AND SPECIFICATIONS ARE THE PROPERTY OF EDAC INC., AND SHALL NOT BE REPRODUCED, OR COPIED OR USED AS THE BASIS FOR THE MANUFACTURE OR SALE OF APPARATUS SCALE: N.T.S SHEET DRAWING NUMBER: 628-21W4624-4TE | DATE: JAN. 01/20 | . 01/2019 | | | | |
| | | CHECKED: | DATE: | | | | |
| EDAC INC | | SCALE: N.T.S | SHEET 3 OF | 4 | | | |
| | OR USED AS THE BASIS FOR THE | DRAWING NUMBER: 628-21W | 4624-4TE | ISSUE | | | |
| YOUR CONNECTION TO QUALITY & SERVICE | | PART NUMBER: 628-21W | 4624-4TE | 1 | | | |

THIS IS A C.A.D. GENERATED DRAWING TOLERANCE UNLESS OTHERWISE SPECIFIED DO NOT MAKE MANUAL REVISIONS TO MASTER. .X ±0.25







25W3 Male





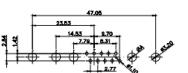




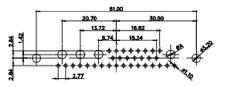
36W4 Female

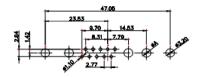


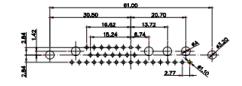
13W3 Male



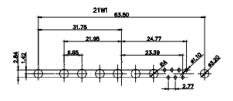








13W6 Male



43W2 Male





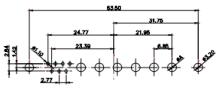
17W5 Female

.XX

±0.13 .XXX ±0.05

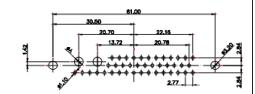
9W4 Female

13W3 Female



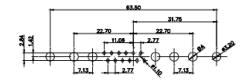


47W1 Female



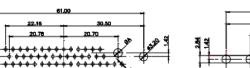
17W5 Male

COMPLIANT

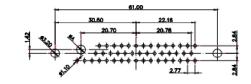




2.77







| | | SW REFERENCE NO.: 628 COMBO ASSEMBLY | | | |
|---|--------------------------------------|--|------------------------------|------------|-------|
| | COMBINATION | DRAWN: C.B | DATE: JAN. 01/20 | 19 | |
| | | | CHECKED: | DATE: | |
| THIS SERIES FULLY CONFORMS TO THE EUROPEAN UNION DIRECTIVES 2011/65/EU FOR RoHS COMPLIANCY. | EDAC INC | THESE DRAWINGS AND SPECIFICATIONS ARE THE PROPERTY OF EDAC INC.,AND SHALL NOT BE REPRODUCED,OR COPIED OR USED AS THE BASIS FOR THE MANUFACTURE OR SALE OF APPARATUS WITHOUT WRITTEN PERMISSION. | SCALE: N.T.S | SHEET 4 OF | 4 |
| | TORONTO, ONTARIO CANADA | | DRAWING NUMBER: 628-21W | 4624-4TE | ISSUE |
| | YOUR CONNECTION TO QUALITY & SERVICE | | PART NUMBER: 628-21W4624-4TE | | 1 |