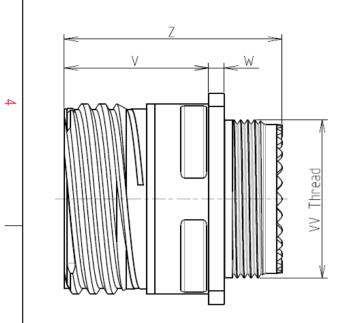
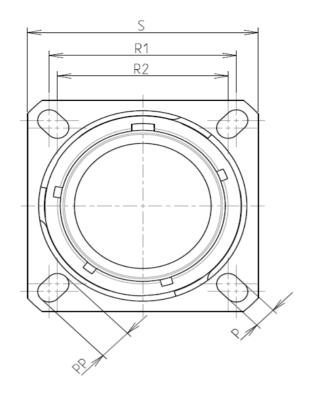
| | т | D D | г | — | | |
|--|---|-----|---|----------|---|--|
| | | | | | _ | |







LAYOUT SHOWN AS

Keying Shown as example

CHARACTERISTICS

ယ

 \sim

-Mass

BASIC SERIES:

SHELL SIZE : 11

SHELL TYPE : Square Flange Receptacle

PLATING : Z = Black Zinc Nickel

Н

CONTACT TYPE : Standard Crimp Contact

-Standard : Based on MIL-DTL-38999 Series III

| -Shell Material | : Aluminium | | | | |
|--|--|--|--|--|--|
| -Shell Plating | : Black Zinc Nickel | | | | |
| -Insulator | : Thermoplastic | | | | |
| -Contacts | : Copper Alloy | | | | |
| -Seals & Grommet | : Silicon Elastomer | | | | |
| -Contact Plating | : Gold over copper Alloy $0.8 \mu m$ minimum | | | | |
| -Durability | : 500 Mating cycles | | | | |
| -Delivered with Souriau contacts and Accessories | | | | | |
| -Temperature Range | : -65°C to +175°C | | | | |
| -Salt Spray | : 500 hours | | | | |

: 11.76 g ± 10%

8D 0

G

11

Ζ

35

А

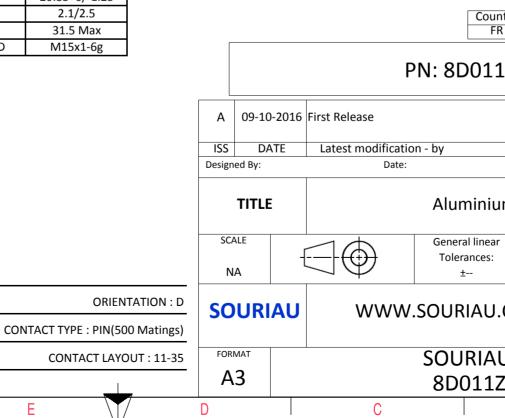
F

D

| Connector dimension | | | | |
|---------------------|---------------|--|--|--|
| Dim | Nominal | | | |
| Р | 3.25±0.2 | | | |
| РР | 4.93±0.2 | | | |
| R1 | 20.62 | | | |
| R2 | 18.26 | | | |
| S | 26.2±0.3 | | | |
| V | 20.83+0/-1.25 | | | |
| W | 2.1/2.5 | | | |
| Z | 31.5 Max | | | |
| VV THREAD | M15x1-6g | | | |

Е

SOURIAU shall not be liable for due to a use of the Products the Specifications issued by either (professional recomment



| σ | | A | | |
|--|-----------------|----|--------|---|
| | | | | |
| | | | | 4 |
| AS EXAMPLE | | | | 3 |
| any non-conformity or damage s which does not comply with er of the Parties or by a third party adation, technical notice.) | | | | |
| 1Z35AD | | | | |
| | | | MOD N° | |
| customer drawing | | | | |
| ar | NPRDS / PROJECT | | | |
| | | 59 | | 1 |
| J.COM This document is the property of SOURIAU it must not be reproduced or communicated without permission | | | | |
| UDRG N° SHEET | | | | |
| .Z35AD-C | | A | 1/2 | J |
| - | | | | |

| | | ۵ | וד | | D | 0 |
|----------|--|---|----|---|--------------|---|
| | | Contact Layout | | | | Panel Cutout |
| 4 | -×(| $ \begin{array}{c} & & & & \\ & & & & \\ & & & & \\ & & & & \\ & & & $ | | | A | SQUARE FLANGE RECEPTACLE (TYPE 0) REAR MOUNTING |
| | 2 +.085 (2.16) 3 +.138 (3.51) 4 +.138 (3.51) 5 +.085 (2.16) 6 +.000 (0.00) | Contacts Location Y-axis V-axis Y-axis Y-axis (mm) Contact Y-axis Y-axis (mm) (mm) +.146 (3.71) 8 138 (3.51) 045 (1.14) +.118 (3.00) 9 138 (3.51) 045 (1.14) 045 (1.14) 10 008 (2.16) +.118 (3.00) 045 (1.14) 11 +.009 (0.00) +.056 (1.62) 118 (3.00) 12 +.049 (1.24) 035 (0.89) 118 (3.00) - - - | | | ۲ ۲ | |
| | Shell Arrangement Nu size no. co | pplicable to MIL-DTL-38999 only) mber of Size Service Contact Supersedes notacts contacts rating location 13 22D M All MS27526-35 | | | | \øa_ |
| ω | | | | | | Dim ØA ØAA R1 ØT |
| | | | | | | |
| | | | | | | SOURIAU shall not be liable for any due to a use of the Products whi the Specifications issued by either of (professional recommendati |
| N | | | | | | Country FR |
| | | | | | | PN: 8D011Z |
| | | | | | ISS DATE | - |
| | | | | | Designed By: | Date: Aluminium |
| _ | | | | | SCALE NA | General linear Tolerances: |
| | | | | | SOURIA | WWW.SOURIAU.C |
| | | | | | FORMAT A3 | SOURIAU 8D011Z3 |
| | Н | G | F | E | D | С |

