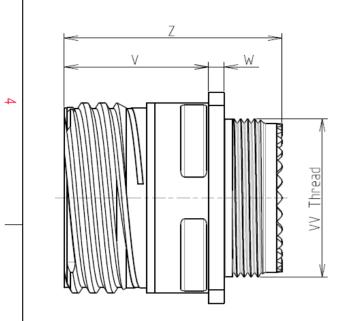
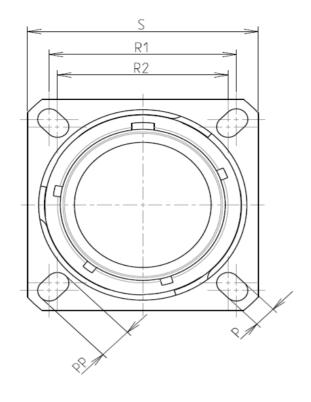
Ŧ	G	нт – – – – – – – – – – – – – – – – – – –	m	0







LAYOUT SHOWN AS

Keying Shown as example

## CHARACTERISTICS

ယ

 $\sim$ 

-Mass

BASIC SERIES:

SHELL SIZE : 11

SHELL TYPE : Square Flange Receptacle

PLATING : Z = Black Zinc Nickel

Н

CONTACT TYPE : Standard Crimp Contact

-Standard : Based on MIL-DTL-38999 Series III

-Shell Material	: Aluminium				
-Shell Plating	: Black Zinc Nickel				
-Insulator	: Thermoplastic				
-Contacts	: Copper Alloy				
-Seals & Grommet	: Silicon Elastomer				
-Contact Plating	: Gold over copper Alloy 0.8µm minimum				
-Durability	: 500 Mating cycles				
-Delivered with Souriau contacts and Accessories					
-Temperature Rang	e <sub>:</sub> -65°C to +175°C				
-Salt Spray	: 500 hours				

: 11.73 g ± 10%

8D 0

G

11

Ζ

98

А

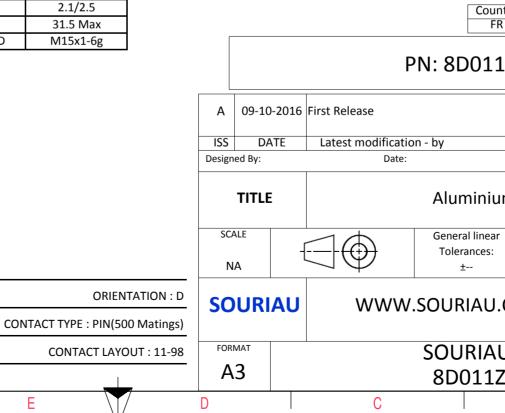
F

D

Connector dimension			
Dim	Nominal		
Р	3.25±0.2		
PP	4.93±0.2		
R1	20.62		
R2	18.26		
S	26.2±0.3		
V	20.83+0/-1.25		
W	2.1/2.5		
Z	31.5 Max		
VV THREAD	M15x1-6g		

Е

SOURIAU shall not be liable for due to a use of the Products the Specifications issued by either (professional recomment



	B				
					4
AS EXA	AMPLE				3
s which er of t ndatio	non-conformit ch does not co he Parties or t on, technical n Jurisd	mply with by a third part otice.) liction & Cont			
<sup>FR</sup>	98AD	Not Listed			2
		CUSTOME	R DRAWING	MOD N°	·
um	um Receptacle 8D series				
ar :			′ PROJECT <b>59</b>		1
J.COM This document is the property of SOURIAU it must not be reproduced or communicated without permission					
	DRG N° 8AD-C			SHEET 1/2	
	В		А		,

		۵	н Г	m		0	
		Contact Layout				Р	anel Cutou
4	-×(	$ \begin{array}{c} \bullet \bullet^{Y} \\ \bullet \\ $			ħ	SQUARE FLANGE RECEPTACLE (TYPE 0) REAR MOUNTING	
	Com posit IL A B C C D E F F Shell Arrangement Numb size no. cont	+.000 (0.00)  +.130 (3.30)    +.130 (3.30)  +.000 (0.00)    +.130 (3.30)  +.000 (0.00)    +.065 (1.65) 113 (2.87)   065 (1.65) 113 (2.87)   130 (3.30)  +.000 (0.00)    +.000 (0.00)  +.000 (0.00)    +.000 (0.00)  +.000 (0.00)	1		∑ ⊻		ØT
ယ	size no. conta 11 -98 6		]			Dim ØA ØAA R1 ØT	
	-					SOURIAU shall not be lia due to a use of the P	roducts whi
22						the Specifications issued b (professional rec	
					A 09-10-20	PN: 8	D011Z
					ISS DATE Designed By: TITLE	Date:	ıminium
-					SCALE NA SOURIA	Told	eral linear erances: ±
			1		FORMAT A3	SOL 8D	JRIAU 0011Z9
	Н	G	F F	E	D	C	

