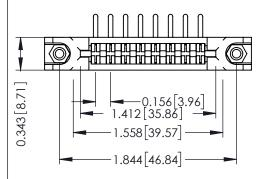
Mounting Option
In-Line Card Guides

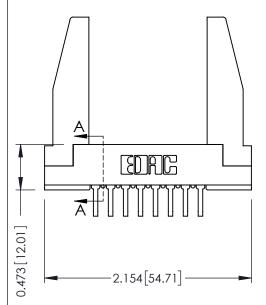
Contact Detail

90 Degree Bend (Code 522 and 540 Contacts)
.156 [3.96] Contact Spacing x .200 [5.08] Row Spacing

THIS IS A C.A.D. GENERATED DRAWING DO NOT MAKE MANUAL REVISIONS TO MAS

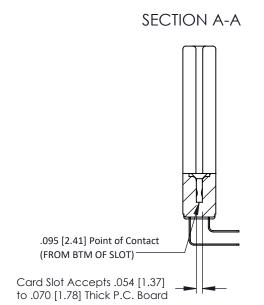
ORIGINAL





See Accompanying Pages for:

- Contact Bend Details
- Mounting Options





ector	ACAD REFERENCE NO. 307 ENG MASTER		
78	DRAWN: J.LEE	DATE: AU	G. 11/09
	CHECKED:	DATE:	
THESE DRAWINGS AND SPECIFICATIONS ARE THE PROPERTY OF EDAC INC.,AND SHALL NOT BE REPRODUCED, OR COPIED OR USED AS THE BASIS FOR THE MANUFACTURE OR SALE OF APPARATUS WITHOUT WRITTEN PERMISSION.	SCALE: NTS	SHEET '	1 OF 3
	DRAWING NUMBER		ISSUE
	307 Assembly		1



