
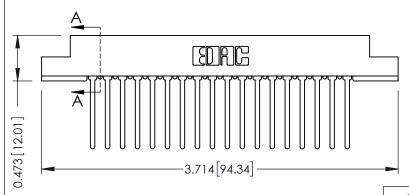
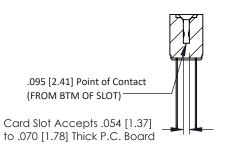
**Mounting Option** M3-0.5 Metric Threaded Inserts **Contact Detail** 

Wire Wrap .046x.013(1.17x0.33) - Tail LG=.708(17.98) .156 [3.96] Contact Spacing x .200 [5.08] Row Spacing





## SECTION A-A



J.LEE

307 / 357 Card Edge Connector Part Number: 357-036-540-207

YOUR CONNECTION TO QUALITY & SERVICE

DATE: AUG. 11/09 NTS SHEET 1 OF 3 307 Assembly

307 ENG MASTER

**See Accompanying Pages for:** 

- **Contact Bend Details**
- **Mounting Options**



