

OLGA-S

~11° spot beam with flange

TECHNICAL SPECIFICATIONS:

Dimensions Ø 30.0 mm

Height 18.5 mm

Fastening glue

ROHS compliant yes ①



MATERIAL SPECIFICATIONS:

ComponentTypeMaterialColourFinishOLGA-SSingle lensPMMAclear

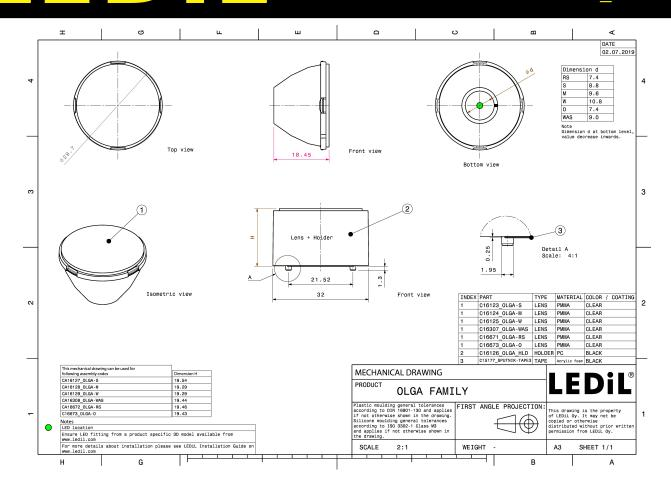
ORDERING INFORMATION:

» Box size: 476 x 273 x 292 mm

Component Qty in box MOQ MPQ Box weight (kg)

C16123_OLGA-S 792 132 66 7.3

PRODUCT DATASHEET C16123 OLGA-S



See also our general installation guide: www.ledil.com/installation_guide


Published: 10/07/2019



PHOTOMETRIC DATA (MEASURED):



LED V4 HD FWHM / FWTM 23.0° / 42.0° Efficiency 85 % Peak intensity 4.1 cd/lm LEDs/each optic Light colour White Required components:



bridgelux.

LED Vesta TW 6mm DP FWHM / FWTM 27.0° / 54.0° Efficiency 80 % Peak intensity 2.5 cd/lm LEDs/each optic 1 White Light colour Required components:

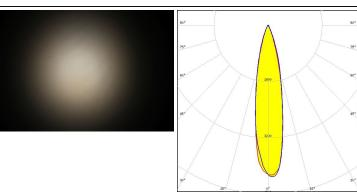


CITIZEN

LED CLU7A2 (LES 4.2mm)

FWHM / FWTM 21.0° / 43.0° Efficiency 87 % Peak intensity 4.3 cd/lm LEDs/each optic

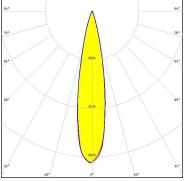
Light colour White Required components:



CITIZEN


CLU7B2 FWHM / FWTM 21.0° / 37.0° Efficiency 83 % Peak intensity 5 cd/lm LEDs/each optic White Light colour Required components:







PHOTOMETRIC DATA (MEASURED):

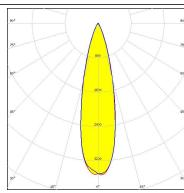




PHOTOMETRIC DATA (SIMULATED):



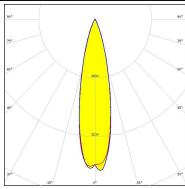
LED V6 HD $\mathsf{FWHM}\,/\,\mathsf{FWTM}$ 26.0° / 48.0° Efficiency 89 % Peak intensity 3.5 cd/lm LEDs/each optic Light colour White



CREE ÷

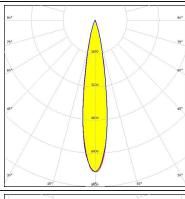
Required components:

LED CXA/B 13xx FWHM / FWTM 24.0° / 46.0° Efficiency 92 % Peak intensity 4.2 cd/lm LEDs/each optic 1 White Light colour Required components:



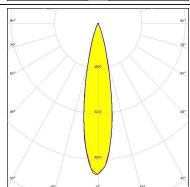
ELUMINUS

LED CXM-3 FWHM / FWTM 18.0° / 34.0° Efficiency 94 % Peak intensity 7.3 cd/lm LEDs/each optic 1 Light colour White Required components:



ELUMINUS


CXM-4 FWHM / FWTM 22.0° / 40.0° 93 % Efficiency Peak intensity 5.4 cd/lm LEDs/each optic White Light colour Required components:



Published: 10/07/2019



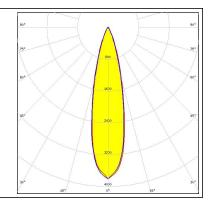
PHOTOMETRIC DATA (SIMULATED):



White

Required components:

Light colour



Published: 10/07/2019



GENERAL INFORMATION:

NOTE: The typical beam angle will be changed by different color, chip size and chip position tolerance. The typical total beam angle is the full angle measured where the luminous intensity is half of the peak value.

Due to use of high power COB's with this product, special attention to proper thermal design is highly recommended. LEDiL has no liability for direct, indirect or consecutive damages arising from the LEDiL products being used outside of the recommended temperature range.

MATERIALS:

As part of our continuous research and improvement processes, and to ensure the best possible quality and availability of our products, LEDiL reserves the right to change material grades without notice.

PRODUCT DATA USER AGREEMENT AND DISCLAIMER:

The measured data in the provided downloadable LEDiL Product Datasheets and Mechanical 2D-Drawings is rounded and provided as reference for planning. LEDiL Oy's optical specifications have been verified by conducting performance testing of the products in accordance with the company's quality system. The reported data are averaged results of multiple measurements with typical variation. LEDiL Oy reserves the right to without prior notification make changes and improvements to its products.

LEDiL Oy assumes neither warranty, nor guarantee nor any other liability of any kind for the contents and correctness of the provided data. The provided data has been generated with highest diligence but the provided data may in reality not represent the complete possible variation range of all intrinsic parameters. Therefore, in certain cases a deviation from the provided data could occur.

LEDiL Oy reserves the right to undertake technical changes of its products without further notification which could lead to changes in the provided data. LEDiL Oy assumes no liability of any kind for the possible deviation from any provided data or any other damage resulting from the usage of the provided data.

The user agrees to this disclaimer and user agreement with the download or usage of the provided files.

LEDIL Oy

Joensuunkatu 13 FI-24240 SALO Finland

LEDiL Inc.

228 West Page Street Suite D Sycamore IL 60178 USA

Ledil Optics Technology (Shenzhen) Co., Ltd.

405 , Block B Casic Motor Building Shenzhen 518057 P.R.CHINA

Local sales and technical support

www.ledil.com/ where_to_buy

Shipping locations

Salo, Finland Hong Kong, China

Distribution Partners

www.ledil.com/ where_to_buy