

DO NOT SCALE FROM THIS PRINT

DESIGNED & DIMENSIONED IN MILLIMETERS

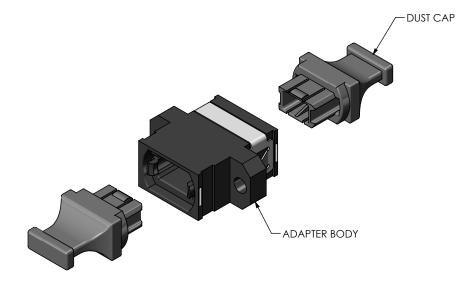
PORTS SINGLE: -S DOUBLE: -D

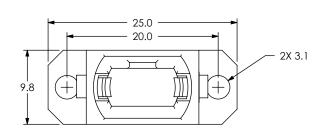
<u>FOOTPRINT</u> **BLANK STANDARD**

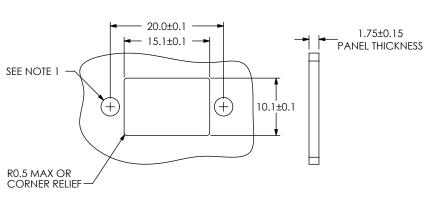
<u>KEY</u> OPPOSED: -1

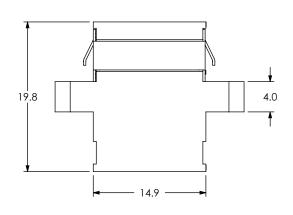
OPA-X-X-XX

<u>FLANGE</u> -F: FULL ALIGNED: -2









RECOMMENDED MOUNTING CUTOUT OPA-S-X-F

NOTES:

1. RECOMMEND USE OF M2.5 OR 4-40 SCREW, OR SCREW WITH NUT, SCREW HEAD DIAMETER & NUT WIDTH ≤ 5mm (SCREW & NUT NOT PROVIDED). RECOMMEND 2in-lbf TORQUE FOR SCREW MOUNT APPLICATIONS

UNLESS OTHERWISE SPECIFIED. DIMENSIONS ARE IN MILLIMETERS. TOLERANCES ARE: ANGLES

2°

DECIMALS X.X: ±0.3 X.XX: ±0.05 X.XXX: ±0.025

PROPRIETARY NOTE THIS DOCUMENT CONTAINS INFORMATION CONFIDENTIAL AND PROPRIETARY TO SAMTEC, INC. AND SHALL NOT BE REPRODUCED OR TRANSFERRED TO OTHER DOCUMENTS OR DISCLOSED TO OTHER DOCUMENTS OF DISCLOSED TO OTHERS OR USED FOR ANY PURPOSE OTHER THAN THAT WHICH IT WAS OBTAINED WITHOUT THE EXPRESSED WRITTEN CONSENT OF SAMTEC, INC

MATERIAL:

DO NOT SCALE DRAWING

SHEET SCALE: 2:1



520 PARK EAST BLVD, NEW ALBANY, IN 47150 PHONE: 812-944-6733 FAX: 812-948-5047 e-Mail info@SAMTEC.com code 55322

DESCRIPTION

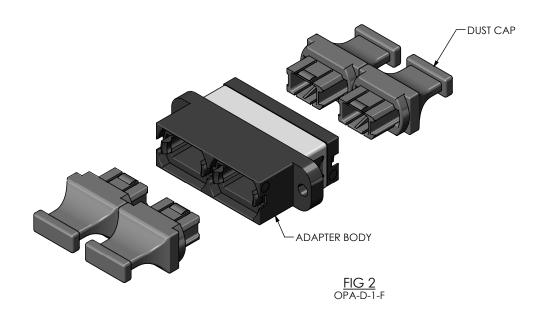
OPTICAL PANEL ADAPTER

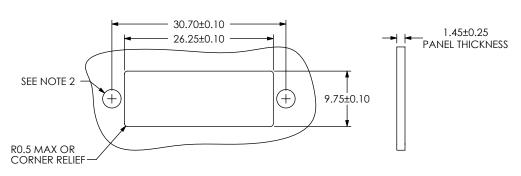
DWG. NO.

OPA-X-X-XX

02/05/2015 | SHEET 1 OF 3 BY: JEAN W.

F:\DWG\MISC\MKTG\OPA-X-X-X-XX-MKT.SLDDRW

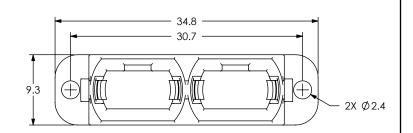


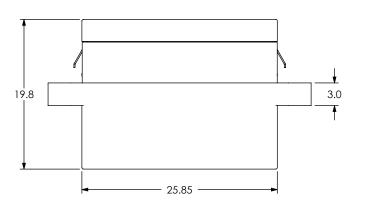


RECOMMENDED MOUNTING CUTOUT OPA-D-X-F

NOTES:

- 1. ALSO COMPLIANT WITH FOCIS STANDARD TOLERANCE OF ±0.25mm
 2. RECOMMEND USE OF M2 OR 2-56 SCREW, OR SCREW WITH NUT,
 (SCREW & NUT NOT PROVIDED).
 RECOMMEND 2in-lbf TORQUE FOR SCREW MOUNT APPLICATIONS.





PROPRIETARY NOTE

THIS DOCUMENT CONTAINS INFORMATION CONFIDENTIAL AND PROPRIETARY TO SAMTEC, INC. AND SHALL NOT BE REPRODUCED OR TRANSFERRED TO OTHER DOCUMENTS OR DISCLOSED TO OTHERS OR USED FOR ANY PURPOSE OTHER THAN THAT WHICH IT WAS OBTAINED WITHOUT THE EXPRESSED WRITTEN CONSENT OF SAMTEC, INC.

520 PARK EAST BLVD, NEW ALBANY, IN 47150 PHONE: 812-944-6733 FAX: 812-948-5047 e-Mail info@SAMTEC.com code 55322

SHEET SCALE: 2:1

DESCRIPTION:

OPTICAL PANEL ADAPTER

DWG. NO.

OPA-X-X-XX

BY: JEAN W. 02/05/2015 | SHEET 2 OF 3

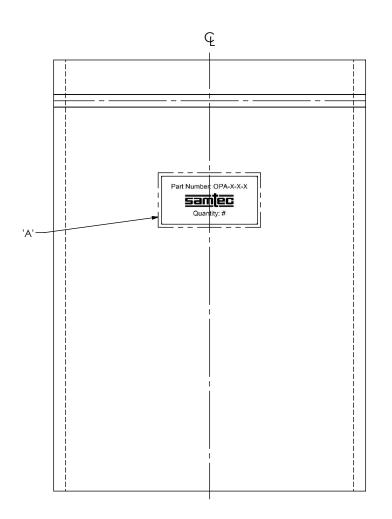
F:\DWG\MISC\MKTG\OPA-X-X-X-XX-MKT.SLDDRW

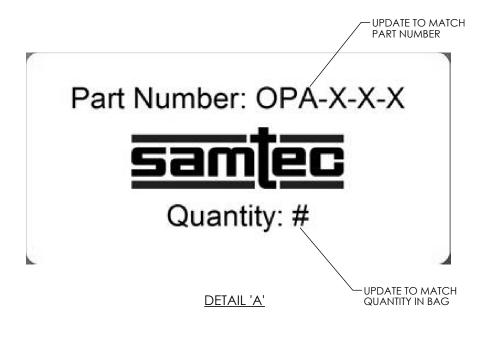
REVISION B

MATERIALS TABLE						
PART NUMBER	ADAPTER BODY	SPRING CLIP	DUST CAP			
OPA-S-1-F	POLYETHERIMIDE	STAINLESS STEEL	POLYCARBONATE			
OPA-S-2-F	POLYETHERIMIDE	STAINLESS STEEL	POLYCARBONATE			
OPA-D-1-F	POLYETHERIMIDE	STAINLESS STEEL	POLYCARBONATE			
OPA-D-2-F	POLYETHERIMIDE	STAINLESS STEEL	POLYCARBONATE			

COLOR TABLE				
PART NUMBER	ADAPTER BODY	DUST CAP		
OPA-S-1-F	BLACK	CHARCOAL		
OPA-S-2-F	GRAY	CHARCOAL		
OPA-D-1-F	BLACK	CHARCOAL		
OPA-D-2-F	GRAY	CHARCOAL		

BOM TABLE						
PART NUMBER	BOM ITEM	DESCRIPTION	QTY	COST QTY		
OPA-S-1-F	CCS-185473-01-CN	BULKHEAD ADAPTER	1	1		
	ZBAG-6x8x2-SSB	PACKAGING BAG	0.02	0.02		
	LABEL-4X2	LABEL	0	0.00001		
OPA-S-2-F	CCS-185473-02-CN	BULKHEAD ADAPTER	1	1		
	ZBAG-6x8x2-SSB	PACKAGING BAG	0.02	0.02		
	LABEL-4X2	LABEL	0	0.00001		
OPA-D-1-F	CCS-185473-03-CN	BULKHEAD ADAPTER	1	1		
	ZBAG-6x8x2-SSB	PACKAGING BAG	0.04	0.04		
	LABEL-4X2	LABEL	0	0.00002		
OPA-D-2-F	CCS-185473-04-CN	BULKHEAD ADAPTER	1	1		
	ZBAG-6x8x2-SSB	PACKAGING BAG	0.04	0.04		
	LABEL-4X2	LABEL	0	0.00002		





PACKAGING QUANTITY				
PART NUMBER	MAX PER BAG			
OPA-S-1-F	50			
OPA-S-2-F	50			
OPA-D-1-F	25			
OPA-D-2-F	25			

PROPRIETARY NOTE

THIS DOCUMENT CONTAINS INFORMATION CONFIDENTIAL AND PROPRIETARY TO SAMTEC, INC. AND SHALL NOT BE REPRODUCED OR TRANSFERRED TO OTHER DOCUMENTS OR DISCLOSED TO OTHERS OR USED FOR ANY PURPOSE OTHER THAN THAT WHICH IT WAS OBTAINED WITHOUT THE EXPRESSED WRITTEN CONSENT OF SAMTEC, INC.

520 PARK EAST BLVD, NEW ALBANY, IN 47150 PHONE: 812-944-6733 FAX: 812-948-5047 e-Mail info@SAMTEC.com code 55322

SHEET SCALE: 2:1

DESCRIPTION: **OPTICAL PANEL ADAPTER**

OPA-X-X-XX 02/05/2015 SHEET 3 OF 3 BY: JEAN W.

F:\DWG\MISC\MKTG\OPA-X-X-X-XX-MKT.SLDDRW