

Please be informed that the data shown in this PDF Document is generated from our Online Catalog. Please find the complete data in the user's documentation. Our General Terms of Use for Downloads are valid (http://phoenixcontact.com/download)



Connector, Universal, 3-position, Socket angled 7/8"-UNF, A-coded, Screw connection, knurl material: Zinc die-cast, nickel-plated, cable gland Pg9, external cable diameter 6 mm ... 8 mm

#### Your advantages

- Safe use in the field, thanks to a high degree of protection
- Flexible: connectors for on-site assembly
- Screw connection: proven connection technology for a large selection of different conductors



### **Key Commercial Data**

Packing unit	1 pc
GTIN	4 017918 949693
GTIN	4017918949693

### Technical data

#### Dimensions

Diameter housing	28 mm
Length	61.1 mm
External cable diameter	6 mm 8 mm
Stripping length of the sheath	30 mm
Stripping length of the individual wire	7 mm

#### Ambient conditions

Ambient temperature (operation)	-25 °C 85 °C (Plug / socket)
Degree of protection	IP67

#### General

Note	NOTE: Observe the permissible bending radii when laying conductors, since the degree of protection may be put in jeopardy if the bending forces are too high. Alleviate mechanical loads upstream of the
	connector, e.g. by using cable ties.



### Technical data

#### General

Rated current at 40°C	12 A
Rated voltage	300 V AC
	300 V DC
Number of positions	3
Insulation resistance	$\geq$ 100 M $\Omega$
Coding	A - standard
Signal type/category	Universal
Status display	No
Overvoltage category	III
Degree of pollution	3
Connection method	Screw connection
Conductor cross section	0.34 mm² 1.5 mm² (without ferrule)
	0.34 mm <sup>2</sup> 1.5 mm <sup>2</sup> (with ferrule)
	0.34 mm <sup>2</sup> 1.5 mm <sup>2</sup> (solid)
Conductor cross section AWG	22 16 (without ferrule)
	22 16 (with ferrule)
Insertion/withdrawal cycles	≥ 100
Torque	0.8 Nm (7/8" connectors)
	0.4 Nm (Screw terminal blocks)
	0.8 Nm 1 Nm (Pressure screw)
Tightening torque	Screw plug insert with sleeve housing as far it will go
Assembly instructions	The wires can be connected both with ferrules and without ferrules
	The connector pin assignment can be rotated 45° to the cable outlet

#### Material

Flammability rating according to UL 94	НВ
Contact material	CuZn
Contact surface material	Au
Contact carrier material	PUR / PA 6.6
Material of grip body	PBT
Material, knurls	Zinc die-cast, nickel-plated

### Standards and Regulations

Connection in acc. with standard	CUL
Flammability rating according to UL 94	НВ

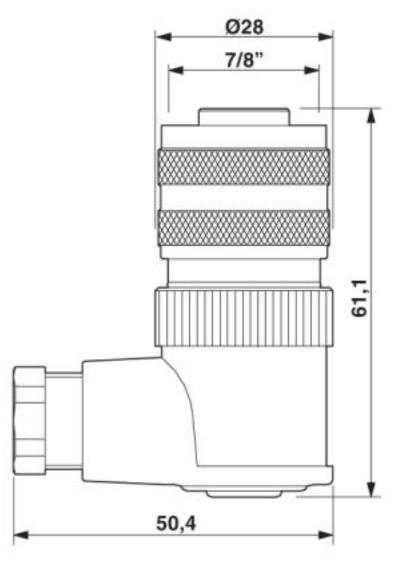
#### **Environmental Product Compliance**

REACh SVHC	Lead 7439-92-1
China RoHS	Environmentally Friendly Use Period = 50
	For details about hazardous substances go to tab "Downloads", Category "Manufacturer's declaration"

### Drawings



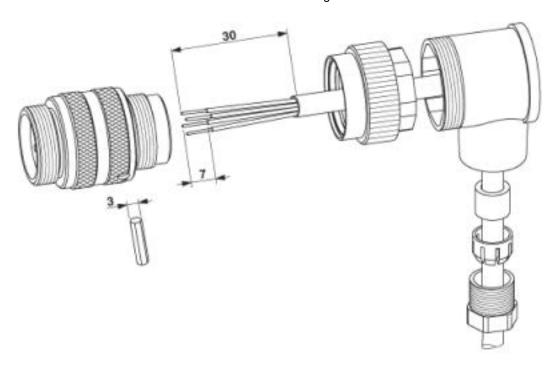
#### Dimensional drawing



Female 7/8"-16UNF, angled, Pg9

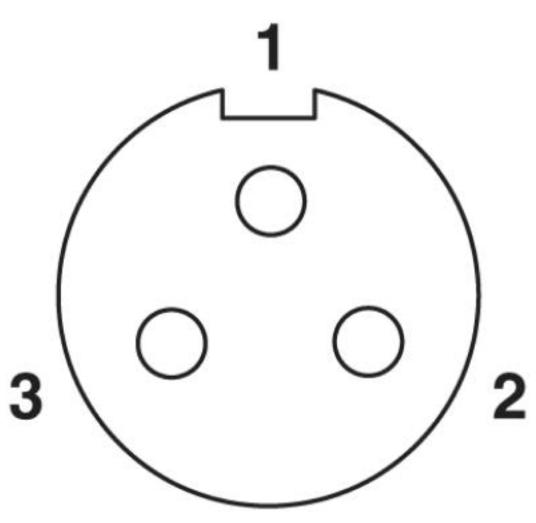


Functional drawing





Schematic diagram



Pin assignment, socket, 7/8"-16UNF, 3-pos., view of female side

### Approvals

Approvals

Approvals

UL Recognized / cUL Recognized / EAC / cULus Recognized

Ex Approvals

Approval details



### Approvals

UL Recognized	<i>9</i> 1	http://database.ul.com/cgi-bin/XYV/template/LISEXT/1FRAME/index.htm FILE E 221474		FILE E 221474
Nominal voltage UN			600 V	
Nominal current IN			12 A	

cUL Recognized	<b>.71</b>	http://database.ul.com/cgi-bin/XYV/template/LISEXT/1FRAME/index.htm FILE E 221474		FILE E 221474
Nominal voltage UN			600 V	
Nominal current IN			12 A	

EAC	RU C- DE.Al30.B.01102
-----	--------------------------

cULus Recognized CSUs

Phoenix Contact 2019 © - all rights reserved http://www.phoenixcontact.com

PHOENIX CONTACT GmbH & Co. KG Flachsmarktstr. 8 32825 Blomberg Germany

Tel. +49 5235 300 Fax +49 5235 3 41200

http://www.phoenixcontact.com