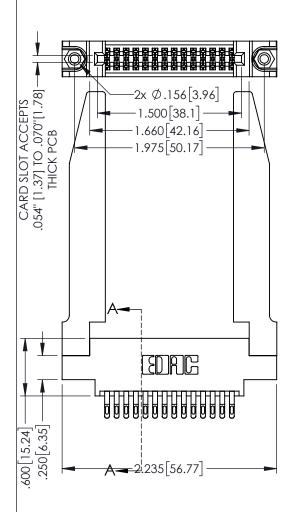
1





345/395 SERIES CARD EDGE CC PART NUMBER: 345-028-555-878

YOUR CONNECTION TO QUALITY & SERVICE

ONNECTOR				
8	DRAWN: R.STA.MONICA		DATE:MAY.16/2017	
0	CHECKE	D:	DATE:	
HESE DRAWINGS AND SPECIFICATIONS RE THE PROPERTY OF EDAC INCAND	SCALE:	1:1	SHEET '	I OF 2
SHALL NOT BE REPRODUCED,OR COPIED OR USED AS THE BASIS FOR THE	DRAWING NUMBER			ISSUE
MANUFACTURE OR SALE OF APPARATUS	3	45-ENG-MASTER		1

160 [4.06] POINT OF CONTACT .330[8.38] CARD SLOT

SECTION A-A

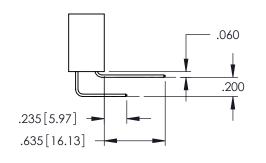
ACAD REFERENCE NO. 345-ENG-MASTER

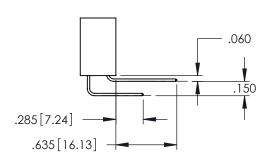
INSULATOR MATERIAL: THERMOPLASTIC PBT BLACK, UL 94V-0

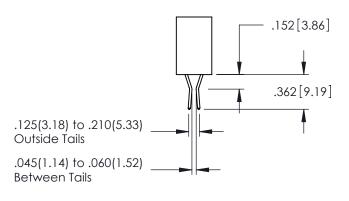
CONTACT MATERIAL; COPPER TIN ALLOY

CONTACT PLATING: GOLD ON THE MATING AREA, TIN PLATING ON THE CONTACT TAILS, NICKEL UNDERPLATE









**Contact Code 558** 

Contact Code 559

**Contact Code 560** 

INSULATOR MATERIAL: THERMOPLASTIC POLYESTER, UL 94V-0

DAP MATERIAL AVAILABLE UPON REQUEST

CONTACT MATERIAL; COPPER ALLOY CONTACT PLATING: GOLD ON THE MATING AREA, TIN PLATING ON THE CONTACT TAILS, NICKEL UNDERPLATE

345/395 SERIES CARD EDGE CONNECTOR CONTACT CODE 555,556,558,559,560 DIMENSIONS

YOUR CONNECTION TO QUALITY & SERVICE

	ACAD REFERENCE NO. 345-ENG-MASTER			
	DRAWN: R.STA.MONICA	DATE:MAY.16/2017		
	CHECKED:	DATE:		
	SCALE: 1:1	SHEET 2 OF 2		
D	DRAWING NUMBER	ISSUE		

345-ENG-MASTER