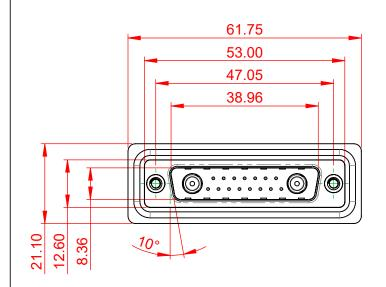


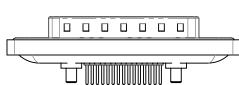
THIS IS A C.A.D. GENERATED DRAWING DO NOT MAKE MANUAL REVISIONS TO MASTER.

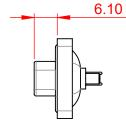


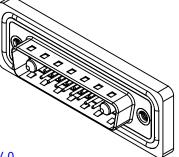
ISSUE NUMBER

(1)









NOTES:

MATERIAL:

HOUSING:THERMOPLASTIC POLYESTER, UL94V-0SHELL:STEEL, NICKEL PLATEDCONTACT:COPPER ALLOY, 5μ GOLD PLATING

OPERATING TEMPERATURE: -

-55°C ~ 125°C

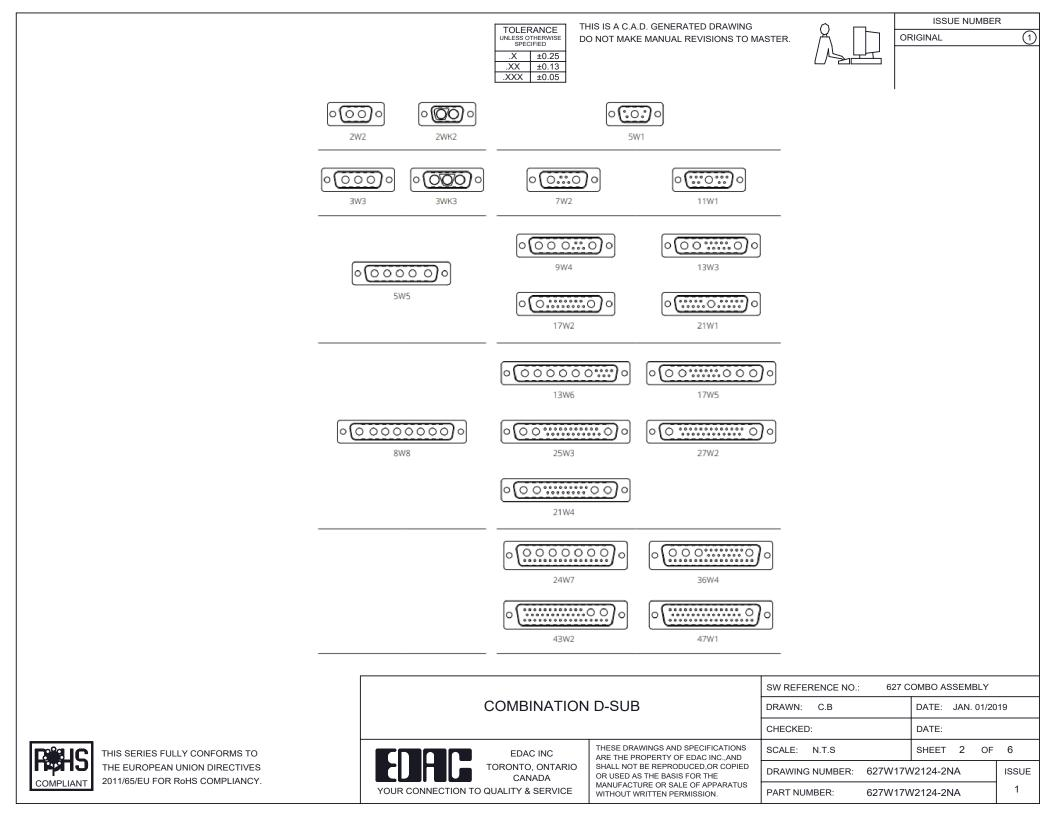
POWER CONTACT CURRENT RATING:20A POWER CONTACTSIGNAL CONTACT CURRENT RATING:5A PER CONTACTSIGNAL CONTACT RESISTANCE: $10m\Omega$ MAX.INSULATOR RESISTANCE: $5000M\Omega$ min.DIELECTRICU100V AC rms

		SW REFERENCE NO.: 627 COMBO ASSEMBLY			
COMBINATION	DRAWN: C.B	DATE: JAN. 01/20	19		
		CHECKED:	DATE:		
EDAC INC	THESE DRAWINGS AND SPECIFICATIONS ARE THE PROPERTY OF EDAC INC.,AND SHALL NOT BE REPRODUCED,OR COPIED OR USED AS THE BASIS FOR THE MANUFACTURE OR SALE OF APPARATUS WITHOUT WRITTEN PERMISSION.	SCALE: (IN C.A.D. 1:1)	SHEET 1 OF	4	
TORONTO, ONTARIO CANADA		DRAWING NUMBER: 627W17W2124-2NA		ISSUE	
YOUR CONNECTION TO QUALITY & SERVICE		PART NUMBER: 627W17V	V2124-2NA	1	





THIS SERIES FULLY CONFORMS TO THE EUROPEAN UNION DIRECTIVES 2011/65/EU FOR RoHS COMPLIANCY.



THIS IS A C.A.D. GENERATED DRAWING TOLERANCE UNLESS OTHERWISE SPECIFIED DO NOT MAKE MANUAL REVISIONS TO MASTER. .X ±0.25 .XX ±0.13 .XXX ±0.05





3W3 / 3WK3

5W1 Male/Female

7W2 Male/Female





(1)

21W4 Male/Female



27W2 Male/Female

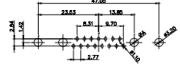


21W1 Male/Female

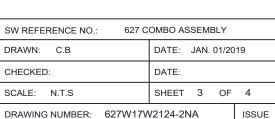
PART NUMBER:

4 +		+=10 4 =+	1304011		
				11W1 Male/Female	
		8W8 Female			
47.05 4.49 - 14. 0 0 0	23.63 48 90 93 95 95 95 95 95 95 95 95 95 95 95 95 95		° 	33.30 16.65 9.70 8.31 9.70 9.70 8.31 9.70	918 958 818
				17W2 Male/Female	
	CURRENT RATING	/ ØA			
	10A / 2.2			+= 47.05	
	20A / 3.3 30A / 3.7 40A / 4.2				an one
			COMBINA	TION D-SUB	
EUROPEA	ULLY CONFORMS TO N UNION DIRECTIVES R RoHS COMPLIANCY.	YOUR CONN	EDAC INC TORONTO, ON CANADA ECTION TO QUALITY & SER	TARIO SHALL NOT BE REPRODUCE OR USED AS THE BASIS FOR MANUFACTURE OR SALE OF	AC INC.,AND ED,OR COPIED R THE F APPARATUS

YOUR CONNECTION TO QUALITY & SERVICE



WITHOUT WRITTEN PERMISSION.



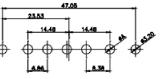
627W17W2124-2NA

1

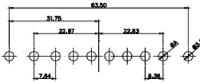
5W5 Male

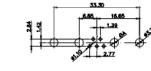
5W5 Female

COMPLIANT



8W8 Male





THIS S THE EU 2011/65/EU FOR RoHS COMPLIANCY.

THIS IS A C.A.D. GENERATED DRAWING TOLERANCE UNLESS OTHERWISE SPECIFIED DO NOT MAKE MANUAL REVISIONS TO MASTER. .X ±0.25







25W3 Male









36W4 Female



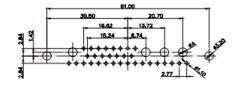
13W3 Male



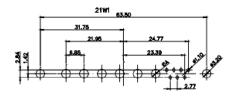




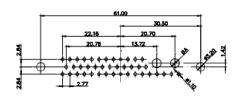




13W6 Male



43W2 Male



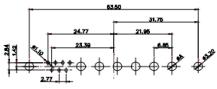


17W5 Female

.XX ±0.13 .XXX ±0.05

9W4 Female

13W3 Female



43W2 Female

47W1 Female



17W5 Male

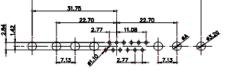
COMPLIANT

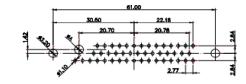




2.77







		SW REFERENCE NO.: 627 COMBO ASSEMBLY			
	COMBINATION	DRAWN: C.B	DATE: JAN. 01/20	19	
			CHECKED:	DATE:	
THIS SERIES FULLY CONFORMS TO	EDAC INC	THESE DRAWINGS AND SPECIFICATIONS ARE THE PROPERTY OF EDAC INC.,AND SHALL NOT BE REPRODUCED,OR COPIED OR USED AS THE BASIS FOR THE MANUFACTURE OR SALE OF APPARATUS WITHOUT WRITTEN PERMISSION.	SCALE: N.T.S	SHEET 4 OF	4
THE EUROPEAN UNION DIRECTIVES 2011/65/EU FOR R₀HS COMPLIANCY.	TORONTO, ONTARIO CANADA		DRAWING NUMBER: 627W17W2124-2NA		ISSUE
	YOUR CONNECTION TO QUALITY & SERVICE		PART NUMBER: 627W17	V2124-2NA	1

