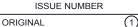
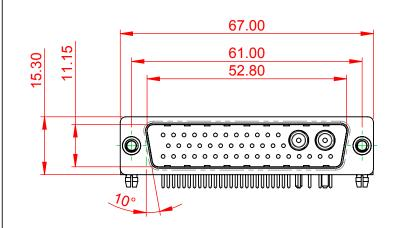
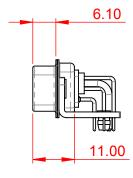


THIS IS A C.A.D. GENERATED DRAWING DO NOT MAKE MANUAL REVISIONS TO MASTER.





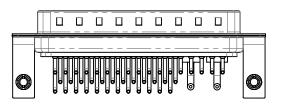




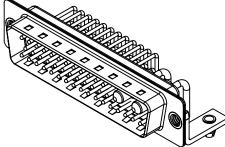
NOTES:

MATERIAL: HOUSING: THERMOPLASTIC POLYESTER, UL94V-0 SHELL: STEEL, Sn or Ni PLATED CONTACT: COPPER ALLOY SEE ORDERING GUIDE FOR PLATING





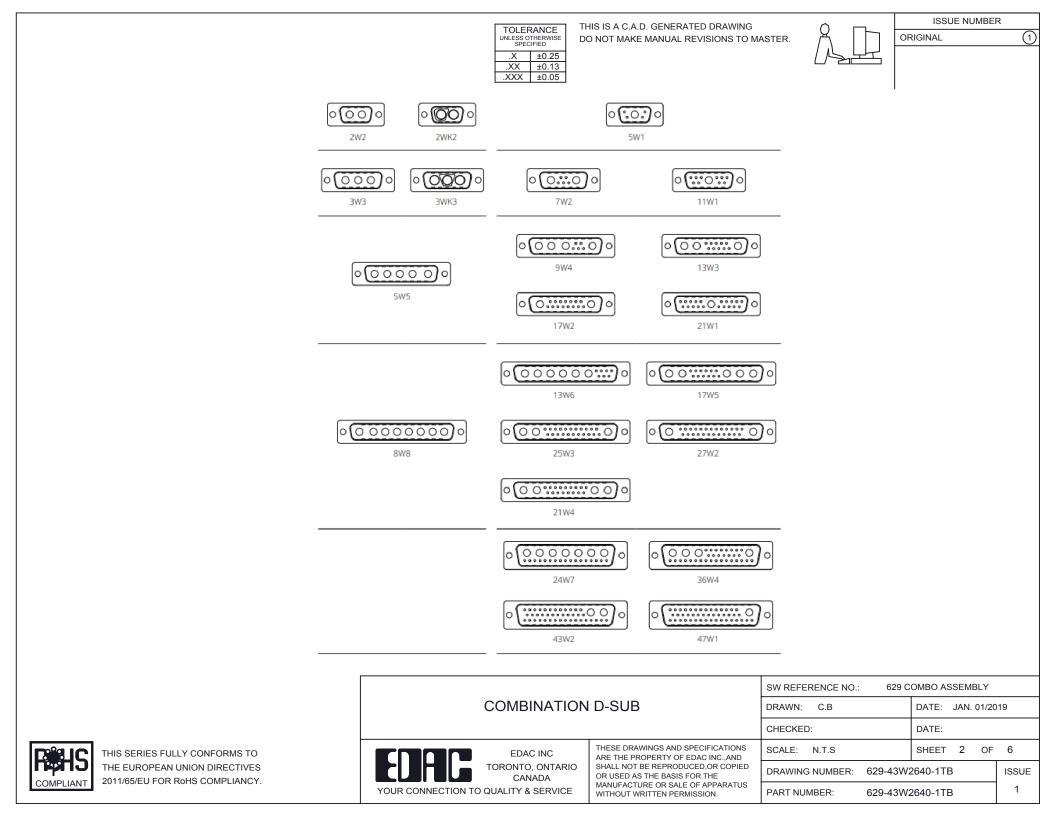
SIGNAL CONTACT CURRENT RATING: 5A PER CONTACT SIGNAL CONTACT RESISTANCE: 10mQ MAX. INSULATOR RESISTANCE: 5000MΩ min. DIELECTRIC WITHSTANDING VOLTAGE: 1000V AC rms



| COMBINATION D-SUB | | SW REFERENCE NO.: 629 COMBO ASSEMBLY | | | |
|--|--|--------------------------------------|------------------|-------|--|
| | | DRAWN: C.B | DATE: JAN. 01/20 | 19 | |
| | | CHECKED: | DATE: | | |
| EDAC INC TORONTO, ONTARIO CANADA YOUR CONNECTION TO QUALITY & SERVICE | THESE DRAWINGS AND SPECIFICATIONS ARE THE PROPERTY OF EDAC INC.,AND SHALL NOT BE REPRODUCED,OR COPIED OR USED AS THE BASIS FOR THE MANUFACTURE OR SALE OF APPARATUS WITHOUT WRITTEN PERMISSION. | SCALE: (IN C.A.D. 1:1) | SHEET 1 OF | 4 | |
| | | DRAWING NUMBER: 629-43W2640-1TB | | ISSUE | |
| | | PART NUMBER: 629-43W | 2640-1TB | 1 | |



THIS SERIES FULLY CONFORMS TO THE EUROPEAN UNION DIRECTIVES 2011/65/EU FOR RoHS COMPLIANCY.





THIS IS A C.A.D. GENERATED DRAWING DO NOT MAKE MANUAL REVISIONS TO MASTER.



2W2 / 2WK2

3W3 / 3WK3

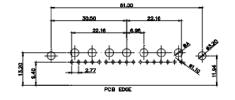
5W1 Male/Female

7W2 Male/Female

11W1 Male/Female

17W2 Male/Female





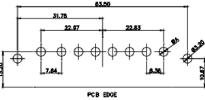
ISSUE NUMBER

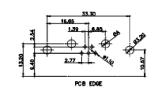
 $\overline{(1)}$



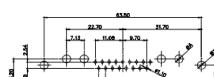
5W5 Female







POB EDGE

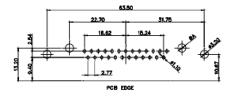


2.77

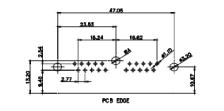
PCB EDGE

27W2 Male/Female

21W4 Male/Female




21W1 Male/Female

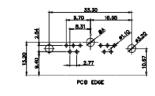


| COMBINATION D-SUB | | SW REFERENCE NO.: 629 COMBO ASSEMBLY | | | |
|--|--|--------------------------------------|----------------|-------|--|
| | | DRAWN: C.B DATE: JAN. 01/ | |)19 | |
| | | | CHECKED: DATE: | | |
| EDAG INC TORONTO, ONTARIO CANADA YOUR CONNECTION TO QUALITY & SERVICE | THESE DRAWINGS AND SPECIFICATIONS ARE THE PROPERTY OF EDAC INC.,AND SHALL NOT BE REPRODUCED,OR COPIED OR USED AS THE BASIS FOR THE MANUFACTURE OR SALE OF APPARATUS WITHOUT WRITTEN PERMISSION. | SCALE: N.T.S | SHEET 3 OF | 4 | |
| | | DRAWING NUMBER: 629-43W2640-1TB | | ISSUE | |
| | | PART NUMBER: 629-43V | /2640-1TB | 1 | |

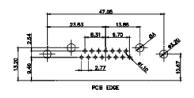
23.53

PCB EDGE





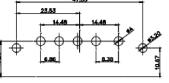
CURRENT RATING / ØA 10A / 2.2 20A / 3.3 30A / 3.7 40A / 4.2



THIS SERIES FULLY CONFORMS TO THE EUROPEAN UNION DIRECTIVES 2011/65/EU FOR RoHS COMPLIANCY.




PCB EDGE



PCB EDGE





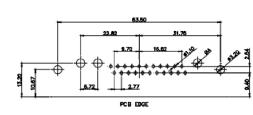


THIS IS A C.A.D. GENERATED DRAWING TOLERANCE UNLESS OTHERWISE SPECIFIED DO NOT MAKE MANUAL REVISIONS TO MASTER.







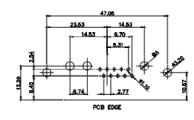






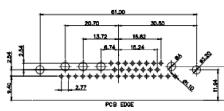


13W3 Male






25W3 Male



13W3 Female

.X ±0.25 .XX ±0.13 .XXX ±0.05



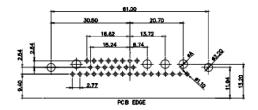
31.75

32.00

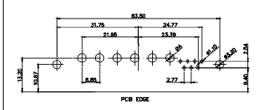
15.50

2.77

36W4 Female



13W6 Male





22.18

2.77

20.78

20.70

13.72

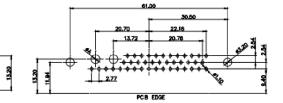
PCB EDGE

13W6 Female

24.77

PCB EDGE

43W2 Female

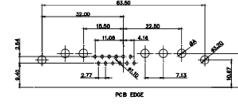


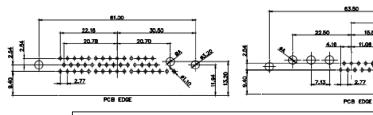
17W5 Male

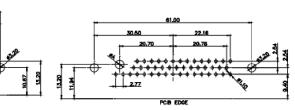












| | | | ÷ | | |
|---|--------------------------------------|--|--------------------------------------|------------|-------|
| | | | SW REFERENCE NO.: 629 COMBO ASSEMBLY | | |
| | COMBINATION | DRAWN: C.B | DATE: JAN. 01/20 | 19 | |
| | | | CHECKED: | DATE: | |
| THIS SERIES FULLY CONFORMS TO THE EUROPEAN UNION DIRECTIVES 2011/65/EU FOR RoHS COMPLIANCY. | EDECTORONTO, ONTARIO CANADA | THESE DRAWINGS AND SPECIFICATIONS ARE THE PROPERTY OF EDAC INC.,AND SHALL NOT BE REPRODUCED,OR COPIED OR USED AS THE BASIS FOR THE MANUFACTURE OR SALE OF APPARATUS WITHOUT WRITTEN PERMISSION. | SCALE: N.T.S | SHEET 4 OF | 4 |
| | | | DRAWING NUMBER: 629-43W2640-1TB | | ISSUE |
| | YOUR CONNECTION TO QUALITY & SERVICE | | PART NUMBER: 629-43W | 2640-1TB | 1 |