

CUTE-3-W

~40° wide beam with 1.5 mm high location pins

SPECIFICATION:

Dimensions Ø 35.0 mm

Height 15 mm

Fastening glue, pin

ROHS compliant yes ①



MATERIALS:

ComponentTypeMaterialColourFinishCUTE-3-WMulti-lensPMMAclear

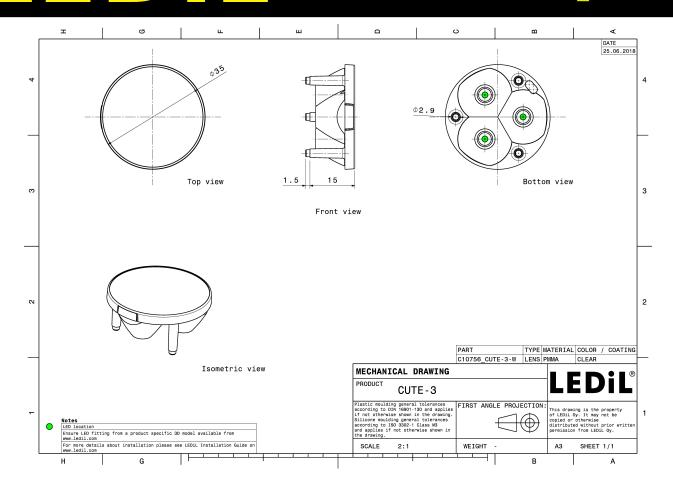
ORDERING INFORMATION:

» Box size: 480 x 280 x 300 mm

Component Qty in box MOQ MPQ Box weight (kg)

C10756_CUTE-3-W 630 90 45 7.0

PRODUCT DATASHEET C10756_CUTE-3-W




See also our general installation guide: www.ledil.com/installation_guide



White

Light colour

Required components:

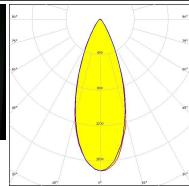




CREE \$\text{LED}

LED XT-E
FWHM / FWTM 39.0° / 68.0°
Efficiency %
Peak intensity 1.7 cd/lm
LEDs/each optic 1
Light colour White
Required components:





MUMILEDS

LED LUXEON A
FWHM / FWTM 41.0°
Efficiency 77 %
LEDs/each optic 1
Light colour White
Required components:



LED LUXEON Rebel

FWHM / FWTM 38.0°

Efficiency 77 %

LEDs/each optic 1

Light colour White

Required components:



DESCRIPTION LUMILEDS

LED LUXEON Rebel ES

FWHM / FWTM 41.0°
Efficiency 77 %
LEDs/each optic 1
Light colour White
Required components:

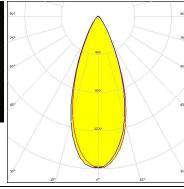


LUMILEDS LED LUXEON T FWHM / FWTM 42.0° / 70.0° Efficiency 86 %

Peak intensity 1.6 cd/lm LEDs/each optic 1

Light colour White Required components:




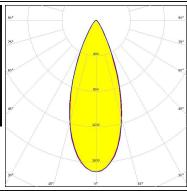


MUMILEDS

LED LUXEON TX
FWHM / FWTM 40.0° / 67.0°
Efficiency 85 %
Peak intensity 1.7 cd/lm
LEDs/each optic 1

Light colour White Required components:





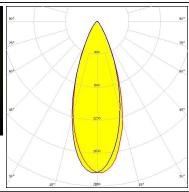
WNICHIA

LED NCSxx19A
FWHM / FWTM 39.0°
Efficiency 84 %
LEDs/each optic 1
Light colour White
Required components:

WNICHIA

LED NCSxx19B
FWHM / FWTM 38.0° / 67.0°
Efficiency 85 %
Peak intensity 1.8 cd/lm
LEDs/each optic 1
Light colour White
Required components:

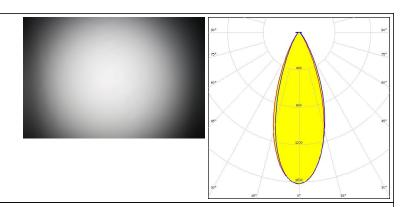






WNICHIA

LED NVSxx19A FWHM / FWTM 38.0° / 68.0° Efficiency 90 % Peak intensity 1.6 cd/lm LEDs/each optic Light colour White Required components:



OSRAM

OSLON Square EC LED FWHM / FWTM 36.0° / 66.0° Efficiency 78 % Peak intensity 1.9 cd/lm LEDs/each optic 1 White Light colour Required components:

OSRAM Opto Semiconductor

LED OSLON SSL 150

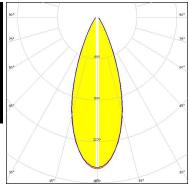
 $\mathsf{FWHM}\,/\,\mathsf{FWTM}$ 40.0° Efficiency 83 % LEDs/each optic Light colour White Required components:

OSRAM

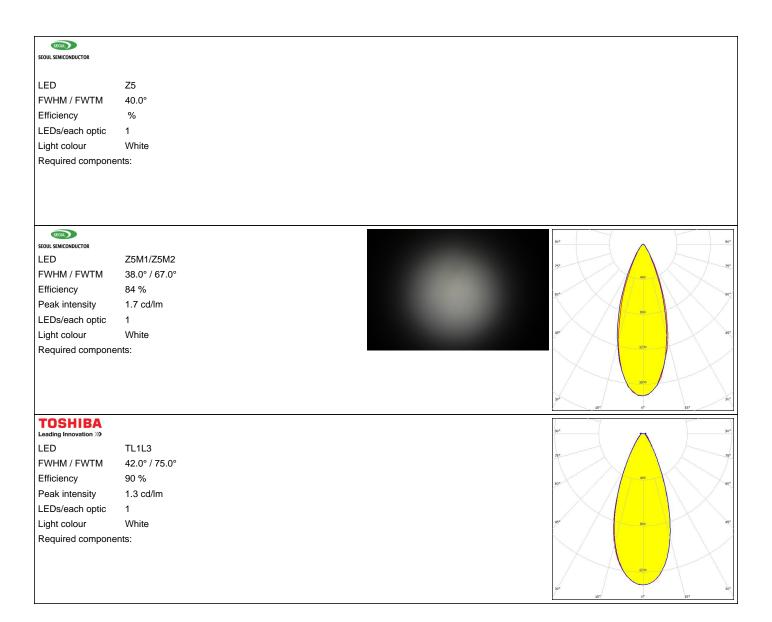
OSLON SSL 80 LED

FWHM / FWTM 40.0° Efficiency 83 % LEDs/each optic White Light colour Required components:











OPTICAL RESULTS (SIMULATED):

White

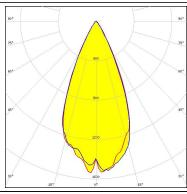
White



LED XHP35 HD FWHM / FWTM 45.0° / 65.0° Efficiency 90 %

Peak intensity 1.6 cd/lm LEDs/each optic 1

Light colour
Required components:



CREE - LED

 LED
 XHP35 HI

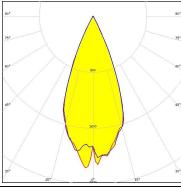
 FWHM / FWTM
 41.0° / 56.0°

 Efficiency
 93 %

Peak intensity 2.3 cd/lm LEDs/each optic 1

Required components:

Light colour

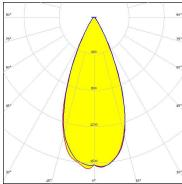


CREE \$\(\preceq\) LED

LED XP-G3
FWHM / FWTM 44.0° / 67.0°
Efficiency 94 %
Peak intensity 1.7 cd/lm
LEDs/each optic 1

Light colour White





CREE - LED

Required components:

LED XT-E HVW
FWHM / FWTM 40.0°
Efficiency %
LEDs/each optic 1
Light colour White
Required components:



OPTICAL RESULTS (SIMULATED):

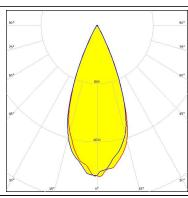
MUMILEDS

LED LUXEON H50-2 FWHM / FWTM 41.0° / 59.0°

Efficiency 90 %
Peak intensity 2.1 cd/lm

LEDs/each optic 1
Light colour White

Required components:

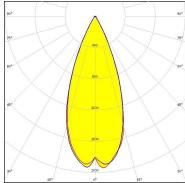


WNICHIA

LED NVSxx19B/NVSxx19C

FWHM / FWTM 41.0° / 61.0°
Efficiency 92 %
Peak intensity 1.9 cd/lm
LEDs/each optic 1
Light colour White

Required components:



SAMSUNG

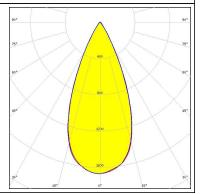
 LED
 LH351B

 FWHM / FWTM
 44.0° / 66.0°

 Efficiency
 95 %

 Peak intensity
 1.7 cd/lm

LEDs/each optic 1
Light colour White
Required components:





GENERAL INFORMATION:

NOTE: The typical beam angle will be changed by different color, chip size and chip position tolerance. The typical total beam angle is the full angle measured where the luminous intensity is half of the peak value.

MATERIALS:

As part of our continuous research and improvement processes, and to ensure the best possible quality and availability of our products, LEDiL reserves the right to change material grades without notice.

PRODUCT DATA USER AGREEMENT AND DISCLAIMER:

The measured data in the provided downloadable LEDiL Product Datasheets and Mechanical 2D-Drawings is rounded and provided as reference for planning. LEDiL Oy's optical specifications have been verified by conducting performance testing of the products in accordance with the company's quality system. The reported data are averaged results of multiple measurements with typical variation. LEDiL Oy reserves the right to without prior notification make changes and improvements to its products.

LEDiL Oy assumes neither warranty, nor guarantee nor any other liability of any kind for the contents and correctness of the provided data. The provided data has been generated with highest diligence but the provided data may in reality not represent the complete possible variation range of all intrinsic parameters. Therefore, in certain cases a deviation from the provided data could occur.

LEDiL Oy reserves the right to undertake technical changes of its products without further notification which could lead to changes in the provided data. LEDiL Oy assumes no liability of any kind for the possible deviation from any provided data or any other damage resulting from the usage of the provided data.

The user agrees to this disclaimer and user agreement with the download or usage of the provided files.

LEDIL Oy

Joensuunkatu 13 FI-24240 SALO Finland

LEDiL Inc.

228 West Page Street Suite D Sycamore IL 60178 USA

Ledil Optics Technology (Shenzhen) Co., Ltd.

405, Block B
Casic Motor Building
Shenzhen 518057
P.R.CHINA

Local sales and technical support

www.ledil.com/ where_to_buy

Shipping locations

Salo, Finland Hong Kong, China

Distribution Partners

www.ledil.com/ where_to_buy