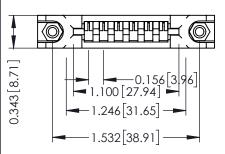
Mounting Option In-Line Card Guides **Contact Detail**

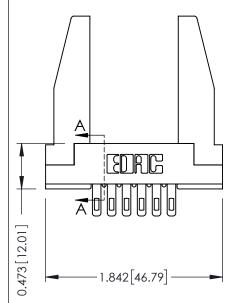
Wire Hole .087x.013(2.21x0.33) - Tail LG=.282(7.16) .156 [3.96] Contact Spacing x .200 [5.08] Row Spacing THIS IS A C.A.D. GENERATED DRAWING DO NOT MAKE MANUAL REVISIONS TO MASTER.



ISSUE NUMBER ORIGINAL

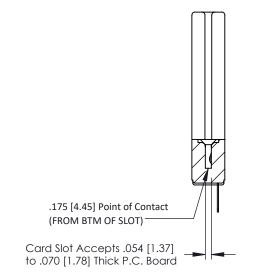
SECTION A-A





See Accompanying Pages for:

- **Contact Bend Details**
- **Mounting Options**





307 / 357 Card Edge Connector

	ACAD REFERENCE NO.	307 ENG MASTER	
	DRAWN: J.LEE	DATE: AUG. 11/09	
	CHECKED:	DATE:	
	SCALE: NTS	SHEET	OF 3
1	DRAWING NUMBER		ISSUE
	307 Assembly		1
			1



