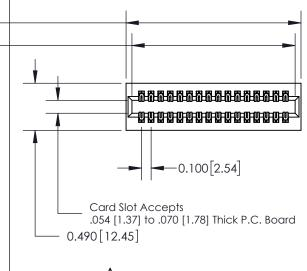
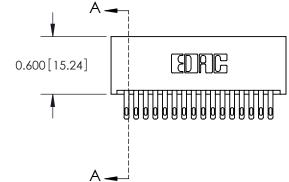
Mounting Option 01-No Mounting Lugs **Contact Detail**

500-Wire Hole .050x.025(1.27x0.64) - Tail LG=.260(6.60) .100 [2.54] Contact Spacing x .300 [7.62] Row Spacing

0.600[15.24]





See Accompanying Page for: Mounting Options

325 Card Edge Connector	
Part Number: 325-032-500-201	

YOUR CONNECTION TO QUALITY & SERVICE

CANADA

WITHOUT WRITTEN PERMISSION.

	ACAD REFERENCE NO	. 325 ENG MASTER			
	DRAWN: J.LEE	DATE: OCT. 06/09			
	CHECKED:	DATE:			
	SCALE: NTS	SHEET 1 OF 2			
ED	DRAWING NUMBER	ISSUE			
_		.			

325 Assembly

SECTION A-A

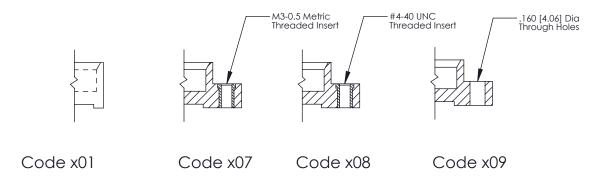
THIS IS A C.A.D. GENERATED DRAWING
DO NOT MAKE MANUAL REVISIONS TO MASTER.



SSUE NUMBER

DRIGINAL

1



	325 Card Edge Connector			ACAD REFERENCE NO. 325 ENG MASTER			
		DRAWN:	J.LEE	DATE: O	CT. 06/09		
	Mourning Ophons		CHECKED:		DATE:		
	TORONTO, ONTARIO CANADA	OR USED AS THE BASIS FOR THE MANUFACTURE OR SALE OF APPARATUS	SCALE:	NTS	SHEET 2	2 OF 2	
			DRAWING	NUMBER		ISSUE	
			3	25 Assembly		1	