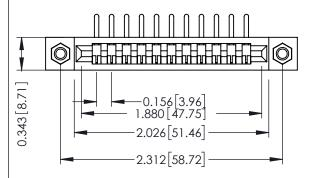
Mounting Option
M3-0.5 Metric Threaded Inserts

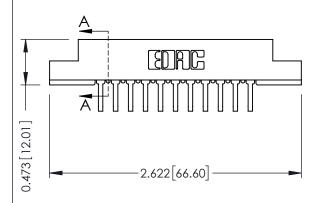
**Contact Detail** 

90 Degree Bend (Code 522 and 540 Contacts) .156 [3.96] Contact Spacing x .200 [5.08] Row Spacing THIS IS A C.A.D. GENERATED DRAWING DO NOT MAKE MANUAL REVISIONS TO MAS

AD

ORIGINAL





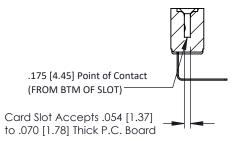
## **See Accompanying Pages for:**

- Contact Bend Details
- Mounting Options

## SECTION A-A

307 ENG MASTER
DATE: AUG. 11/09

SHEET 1 OF 3



J.LEE

307 Assembly

NTS

307 / 357 Card Edge Connector			ACAD
Part Number: 357-011-558-107			DRAWN
FOIT NOTIDEL. 337-011-338-107			CHEC
	EDAC INC	THESE DRAWINGS AND SPECIFICATIONS ARE THE PROPERTY OF EDAC INC.,AND SHALL NOT BE REPRODUCED,OR COPIED OR USED AS THE BASIS FOR THE MANUFACTURE OR SALE OF APPARATUS	SCALE
	TORONTO, ONTARIO CANADA		DRAWII
ZOLID CONNECTION TO	ALIALITY & SERVICE	MANUFACTURE OR SALE OF APPARATUS	



