

| TOLERAN<br>UNLESS OTHE<br>SPECIFIE |      | THERWISE |
|------------------------------------|------|----------|
|                                    | .X   | ±0.25    |
|                                    | .XX  | ±0.13    |
|                                    | .XXX | ±0.05    |

THIS IS A C.A.D. GENERATED DRAWING DO NOT MAKE MANUAL REVISIONS TO MASTER.



ISSUE NUMBER ORIGINAL





MATERIAL:

HOUSING: THERMOPLASTIC POLYESTER, UL94V-0

SHELL: STEEL, Sn or Ni PLATED

CONTACT: COPPER ALLOY SEE ORDERING GUIDE FOR PLATING

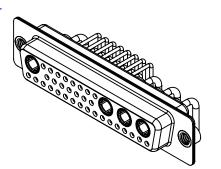
OPERATING TEMPERATURE: -55°C ~ 125°C



INSULATOR RESISTANCE:  $5000M\Omega$  min.

**DIELECTRIC** 

WITHSTANDING VOLTAGE: 1000V AC rms



## **COMBINATION D-SUB**



EDAC INC TORONTO, ONTARIO CANADA

THESE DRAWINGS AND SPECIFICATIONS ARE THE PROPERTY OF EDAC INC..AND SHALL NOT BE REPRODUCED, OR COPIED OR USED AS THE BASIS FOR THE MANUFACTURE OR SALE OF APPARATUS WITHOUT WRITTEN PERMISSION.

|   | SW REFERENCE NO.: 630 COMBO ASSEMBLY |                    |
|---|--------------------------------------|--------------------|
|   | DRAWN: C.B                           | DATE: JAN. 01/2019 |
|   | CHECKED:                             | DATE:              |
|   | SCALE: (IN C.A.D. 1:1)               | SHEET 1 OF 4       |
| ĺ | DRAWING NUMBER: 630-36W4             | 1240-1NA ISSUE     |

PART NUMBER: 630-36W4240-1NA



TOLERANCE UNLESS OTHERWISE SPECIFIED

.X ±0.25 .XX ±0.13 .XXX ±0.05

THIS IS A C.A.D. GENERATED DRAWING DO NOT MAKE MANUAL REVISIONS TO MASTER.



ISSUE NUMBER (1) **ORIGINAL** 

0000 2W2

(OO) 0 2WK2

o(::0:

5W1

00000 3W3

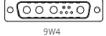






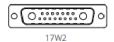
11W1

00000 5W5

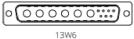




13W3

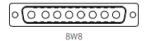








17W5









21W4









43W2

47W1

**COMBINATION D-SUB** 



EDAC INC TORONTO, ONTARIO CANADA

THESE DRAWINGS AND SPECIFICATIONS ARE THE PROPERTY OF EDAC INC..AND SHALL NOT BE REPRODUCED, OR COPIE OR USED AS THE BASIS FOR THE MANUFACTURE OR SALE OF APPARATUS WITHOUT WRITTEN PERMISSION.

|   | SW REFERENCE NO.:   | 630 COMBO ASSEMBLY |       |
|---|---------------------|--------------------|-------|
|   | DRAWN: C.B          | DATE: JAN. 01/20   | 019   |
|   | CHECKED:            | DATE:              |       |
| S | SCALE: N.T.S        | SHEET 2 OF         | 6     |
| D | DRAWING NUMBER: 630 | -36W4240-1NA       | ISSUE |

630-36W4240-1NA

PART NUMBER:

THIS SERIES FULLY CONFORMS TO THE EUROPEAN UNION DIRECTIVES 2011/65/EU FOR RoHS COMPLIANCY. COMPLIANT

TOLERANCE UNLESS OTHERWISE SPECIFIED .X ±0.25 .XX ±0.13

.XXX ±0.05

THIS IS A C.A.D. GENERATED DRAWING DO NOT MAKE MANUAL REVISIONS TO MASTER.



ISSUE NUMBER ORIGINAL

2W2 / 2WK2

3W3 / 3WK3

5W1 Male/Female

24W7 Male/Female

21W4 Male/Female

27W2 Male/Female







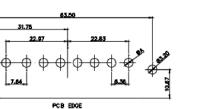
PCB EDGE

PCB EDGE



5W5 Male

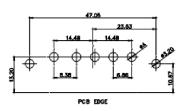




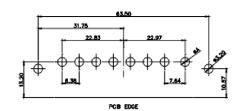
7W2 Male/Female



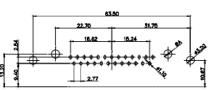
5W5 Female



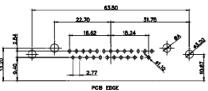
8W8 Female



11W1 Male/Female

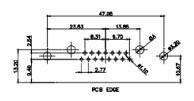


17W2 Male/Female



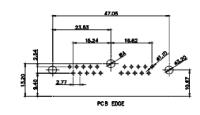
CURRENT RATING / ØA

10A / 2.2 20A / 3.3 30A / 3.7 40A / 4.2

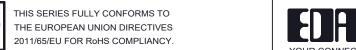


21W1 Male/Female

PART NUMBER:



**COMBINATION D-SUB** 

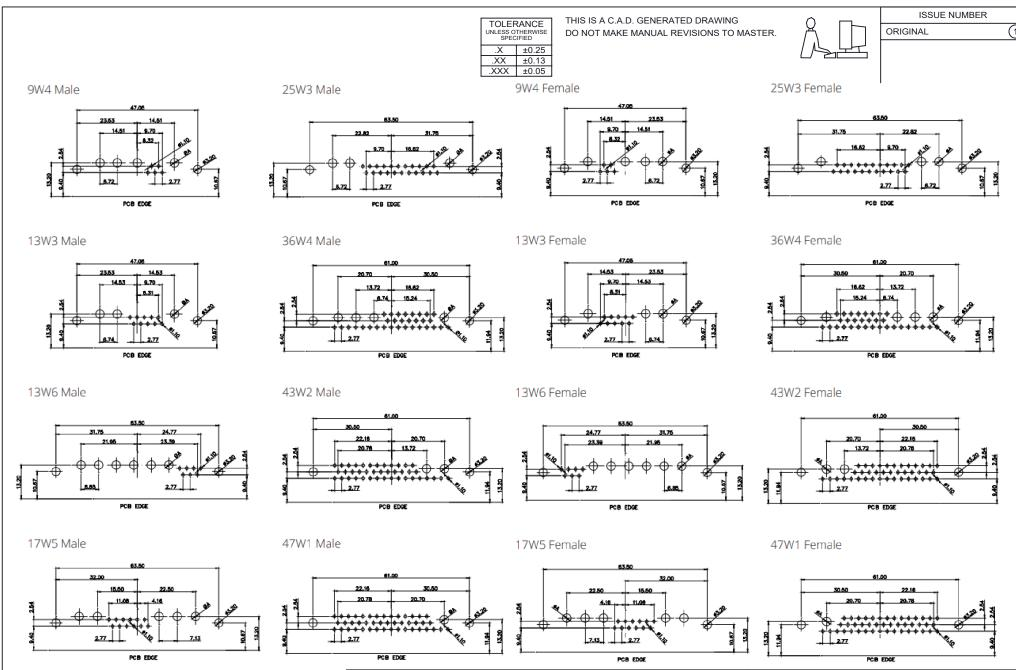




THESE DRAWINGS AND SPECIFICATIONS ARE THE PROPERTY OF EDAC INC..AND SHALL NOT BE REPRODUCED,OR COPIED OR USED AS THE BASIS FOR THE MANUFACTURE OR SALE OF APPARATUS WITHOUT WRITTEN PERMISSION.

| SW REFERENCE NO.: 630 COMBO ASSEMBLY |                    |   |
|--------------------------------------|--------------------|---|
| DRAWN: C.B                           | DATE: JAN. 01/2019 |   |
| CHECKED:                             | DATE:              | _ |
| SCALE: N.T.S                         | SHEET 3 OF 4       |   |
| DRAWING NUMBER: 630-36W4240-1NA      |                    | Ξ |

630-36W4240-1NA





THIS SERIES FULLY CONFORMS TO THE EUROPEAN UNION DIRECTIVES 2011/65/EU FOR RoHS COMPLIANCY.

## **COMBINATION D-SUB**



EDAC INC TORONTO, ONTARIO CANADA

THESE DRAWINGS AND SPECIFICATIONS ARE THE PROPERTY OF EDAC INC..AND SHALL NOT BE REPRODUCED,OR COPIED OR USED AS THE BASIS FOR THE MANUFACTURE OR SALE OF APPARATUS WITHOUT WRITTEN PERMISSION.

| SW REFERENCE NO.: 630 C | OMBO ASSEMBLY      |
|-------------------------|--------------------|
| DRAWN: C.B              | DATE: JAN. 01/2019 |
| CHECKED:                | DATE:              |
| SCALE: N.T.S            | SHEET 4 OF 4       |
|                         |                    |

630-36W4240-1NA DRAWING NUMBER: ISSUE PART NUMBER: 630-36W4240-1NA