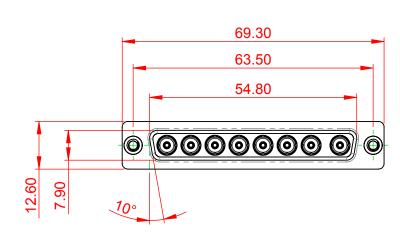


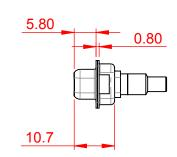
THIS IS A C.A.D. GENERATED DRAWING DO NOT MAKE MANUAL REVISIONS TO MASTER.



(1)

ORIGINAL





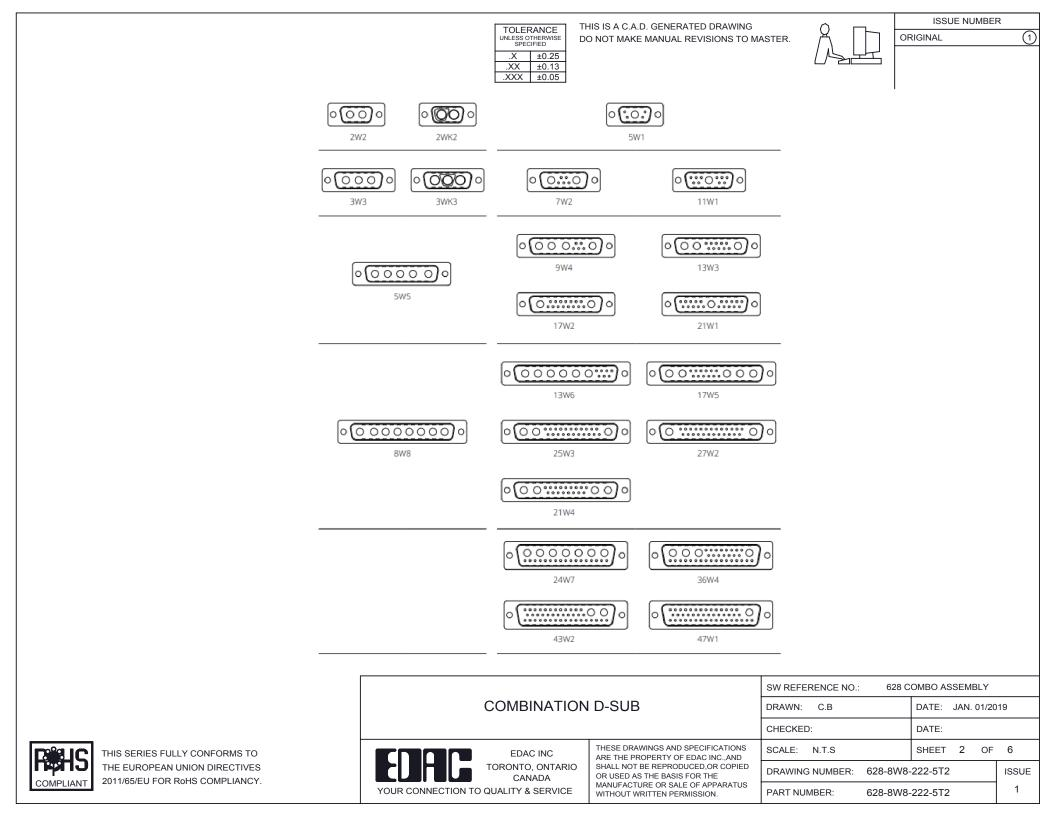


WITHSTANDING VOLTAGE: 1000V AC rms



THIS SERIES FULLY CONFORMS TO THE EUROPEAN UNION DIRECTIVES 2011/65/EU FOR RoHS COMPLIANCY.

	SW REFERENCE NO.: 628 COMBO ASSEMBLY			
COMBINATION D-SUB		DRAWN: C.B	DATE: JAN. 01/2019	
		CHECKED:	DATE:	
EDAC INC	THESE DRAWINGS AND SPECIFICATIONS ARE THE PROPERTY OF EDAC INC.,AND	SCALE: (IN C.A.D. 1:1)	SHEET 1 OF	4
TORONTO, ONTARIO CANADA	SHALL NOT BE REPRODUCED, OR COPIED OR USED AS THE BASIS FOR THE	DRAWING NUMBER: 628-8W8	-222-5T2	ISSUE
YOUR CONNECTION TO QUALITY & SERVICE	MANUFACTURE OR SALE OF APPARATUS WITHOUT WRITTEN PERMISSION.	PART NUMBER: 628-8W8	-222-5T2	1



THIS IS A C.A.D. GENERATED DRAWING TOLERANCE UNLESS OTHERWISE SPECIFIED DO NOT MAKE MANUAL REVISIONS TO MASTER. .X ±0.25 .XX ±0.13 .XXX ±0.05





3W3 / 3WK3

3.30

5W1 Male/Female

7W2 Male/Female





(1)

1

628-8W8-222-5T2

21W4 Male/Female

5W5 Male	8W8 Male	THE Mater enale	2 minuter entail		
		33.30 35.30 15.80 15		53.50 31.75 99 9.70 94 9.70 94 9.70 94 9 9 9 9 94 9 9 9 9 94 9 9 9 9 94 9 9 9 9	ere ere
		11W1 Male/Female	27W2 Male/Femal	e	
5W5 Female	8W8 Female 31.75 22.87 22.97 4 4 4 4 4 4 4 4 4 4	17W2 Male/Female	22.70 10.82 10.92 10		255A
CURRENT RATIN 10A / 2.2 20A / 3.3 30A / 3.7 40A / 4.2	IG / ØA			47.05 23.63 • • • • • • • • • • • • • • • • • • •	9 9
			SW REFERENCE NO.: 628 C	OMBO ASSEMBLY	
	COMBIN	IATION D-SUB	DRAWN: C.B	DATE: JAN. 01/20	019
			CHECKED:	DATE:	
THIS SERIES FULLY CONFORMS TO	EDACI	ARE THE FROFER IT OF EDAG INC., AND	SCALE: N.T.S	SHEET 3 OF	4
			DRAWING NUMBER: 628-8W8	-222-5T2	ISSUE

COMPLIANT

2011/65/EU FOR RoHS COMPLIANCY.

CO	MBINATION	D-SUB	DRAWN:	C.B
			CHECKED	
	EDAC INC	THESE DRAWINGS AND SPECIFICATIONS ARE THE PROPERTY OF EDAC INC.,AND	SCALE:	N.T.S
	ONTO, ONTARIO CANADA	SHALL NOT BE REPRODUCED, OR COPIED OR USED AS THE BASIS FOR THE	DRAWING	NUMBE
YOUR CONNECTION TO QUAL	ITY & SERVICE	MANUFACTURE OR SALE OF APPARATUS WITHOUT WRITTEN PERMISSION.	PART NUN	/BER:

THIS IS A C.A.D. GENERATED DRAWING TOLERANCE UNLESS OTHERWISE SPECIFIED DO NOT MAKE MANUAL REVISIONS TO MASTER. .X ±0.25





9W4 Male



25W3 Male



47.02 23.53 14.51 9.70 7.79 김 영



36W4 Female



13W3 Male



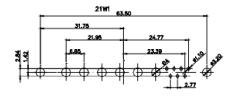


20.70 30.50 13.72 16.62 김 의





13W6 Male



43W2 Male







43W2 Female

47W1 Female

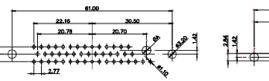


17W5 Male

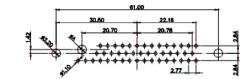
COMPLIANT




47W1 Male







			SW REFERENCE NO.: 628 COMBO ASSEMBLY		
	COMBINATION	DRAWN: C.B	DATE: JAN. 01/20	19	
			CHECKED:	DATE:	
THIS SERIES FULLY CONFORMS TO THE EUROPEAN UNION DIRECTIVES 2011/65/EU FOR RoHS COMPLIANCY.	EDAC INC TORONTO, ONTARIO YOUR CONNECTION TO QUALITY & SERVICE	THESE DRAWINGS AND SPECIFICATIONS ARE THE PROPERTY OF EDAC INC.,AND SHALL NOT BE REPRODUCED,OR COPIED OR USED AS THE BASIS FOR THE MANUFACTURE OR SALE OF APPARATUS WITHOUT WRITTEN PERMISSION.	SCALE: N.T.S	SHEET 4 OF	4
			DRAWING NUMBER: 628-8W8-222-5T2		ISSUE
			PART NUMBER: 628-8W8	-222-5T2	1





.XX ±0.13 .XXX ±0.05

9W4 Female

13W3 Female





