

16A, 45V Schottky Barrier Rectifier

FEATURES

- Low power loss, high efficiency
- Guard ring for over-voltage protection
- High surge current capability
- UL Recognized File # E-326243
- RoHS Compliant
- Halogen-free according to IEC 61249-2-21

APPLICATIONS

- Switching mode power supply (SMPS)
- Adapters
- DC to DC converter

MECHANICAL DATA

- Case: ITO-220AC
- Molding compound meets UL 94V-0 flammability rating
- Terminal: Matte tin plated leads, solderable per J-STD-002
- Mounting torque: 0.56 N·m maximum
 Meet JESD 201 class 1A whisker test
- Polarity: As marked
- Weight: 1.70g (approximately)

KEY PARAMETERS				
PARAMETER	VALUE	UNIT		
I _F	16	Α		
V_{RRM}	45	V		
I _{FSM}	275	Α		
T _{J MAX}	150 °C			
Package	ITO-220AC			
Configuration	Single die			

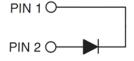








ITO-220AC



ABSOLUTE MAXIMUM RATINGS (T _A = 25°C unless otherwise noted)				
PARAMETER	SYMBOL	MBRF16H45	UNIT	
Marking code on the device		MBRF16H45		
Repetitive peak revers voltage	V_{RRM}	45	V	
Reverse voltage total rms value	$V_{R(RMS)}$	31	V	
Forward current	I _F	16	Α	
Surge peak forward current, 8.3ms single half sine wave superimposed on rated load	I _{FSM}	275	А	
Peak repetitive reverse surge current ⁽¹⁾	I _{RRM}	1	Α	
Junction temperature In DC forward mode	TJ	-55 to +150 -55 to +200	°C	
Storage temperature	T _{STG}	-55 to +150	°C	

Notes:

1. $tp = 2.0\mu s$, 1.0KHz



MBRF16H45 Taiwan Semiconductor

THERMAL PERFORMANCE			
PARAMETER	SYMBOL	TYP	UNIT
Junction-to-case resistance	R _{eJC}	3.2	°C/W

ELECTRICAL SPECIFICATIONS (T _A = 25°C unless otherwise noted)					
PARAMETER	CONDITIONS	SYMBOL	TYP	MAX	UNIT
Forward voltage ⁽¹⁾	I _F = 16A, T _J = 25°C	V _F	-	0.63	V
Reverse current @ rated V _R ⁽²⁾	T _J = 25°C	- I _R	-	500	μΑ
	T _J = 125°C		-	50	mA

Notes:

- 1. Pulse test with PW = 0.3ms
- 2. Pulse test with PW = 30ms

ORDERING INFORMATION				
ORDERING CODE	PACKAGE	PACKING		
MBRF16H45	ITO-220AC	50 / Tube		



CHARACTERISTICS CURVES

(T_A = 25°C unless otherwise noted)

Fig.1 Forward Current Derating Curve

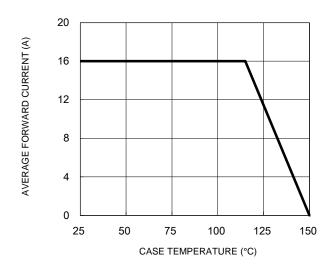


Fig.2 Typical Junction Capacitance

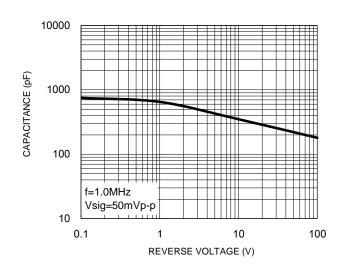


Fig.3 Typical Reverse Characteristics

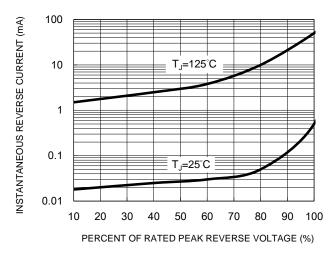


Fig.4 Typical Forward Characteristics

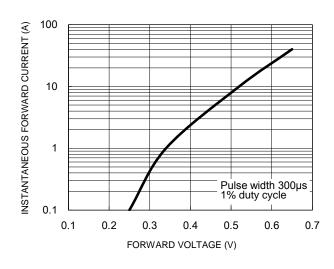
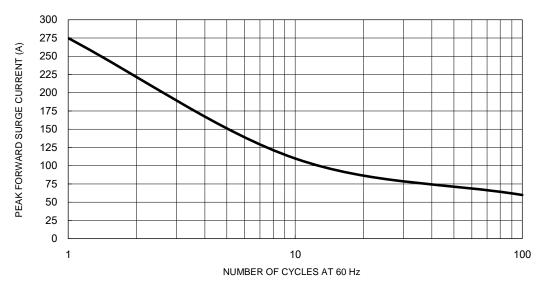


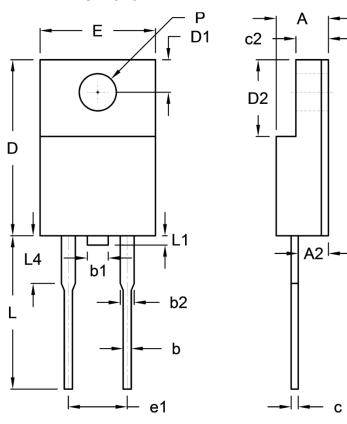
Fig.5 Maximum Non-Repetitive Forward Surge Current






PACKAGE OUTLINE DIMENSIONS

ITO-220AC



DIM. Unit (m		(mm)	Unit ((inch)	
DIIVI.	Min.	Max.	Min.	Max.	
Α	4.30	4.70	0.169	0.185	
A2	2.30	2.90	0.091	0.114	
b	0.50	0.90	0.020	0.035	
b1	-	1.80	-	0.071	
b2	0.95	1.45	0.037	0.057	
С	0.46	0.76	0.018	0.030	
c2	2.50	3.10	0.098	0.114	
D	14.80	15.50	0.583	0.610	
D1	2.40	3.20	0.094	0.126	
D2	6.30	6.90	0.248	0.272	
E	9.60	10.30	0.378	0.406	
e1	4.95	5.20	0.195	0.205	
L	12.60	13.80	0.496	0.543	
L1	0.00	1.60	0.000	0.063	
L4	-	4.10	-	0.161	
Р	3.00	3.40	0.118	0.134	

MARKING DIAGRAM



P/N = Marking Code G = Green Compound

YWW = Date Code

F = Factory Code





Notice

Specifications of the products displayed herein are subject to change without notice. TSC or anyone on its behalf assumes no responsibility or liability for any errors or inaccuracies.

Purchasers are solely responsible for the choice, selection, and use of TSC products and TSC assumes no liability for application assistance or the design of Purchasers' products.

Information contained herein is intended to provide a product description only. No license, express or implied, to any intellectual property rights is granted by this document. Except as provided in TSC's terms and conditions of sale for such products, TSC assumes no liability whatsoever, and disclaims any express or implied warranty, relating to sale and/or use of TSC products including liability or warranties relating to fitness for a particular purpose, merchantability, or infringement of any patent, copyright, or other intellectual property right.

The products shown herein are not designed for use in medical, life-saving, or life-sustaining applications. Customers using or selling these products for use in such applications do so at their own risk and agree to fully indemnify TSC for any damages resulting from such improper use or sale.