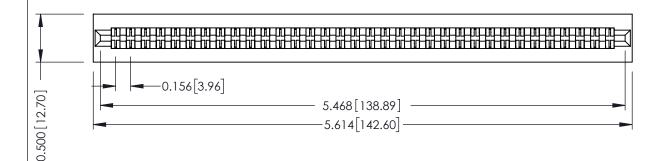
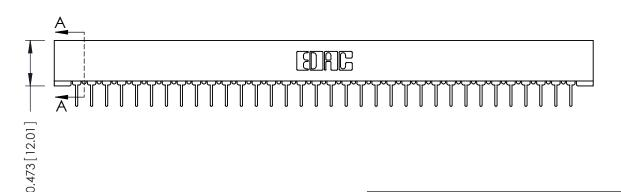
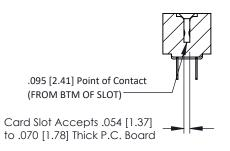
Mounting Option No Mounting Lugs **Contact Detail**

PC Tail .023x.013(0.58x0.33) - Tail LG=.213(5.41) .156 [3.96] Contact Spacing x .200 [5.08] Row Spacing





SECTION A-A



See Accompanying Pages for:

- **Contact Bend Details**
- **Mounting Options**

307 / 357 Card Edge Connector Part Number: 357-068-524-201

YOUR CONNECTION TO QUALITY & SERVICE

307 ENG MASTER J.LEE DATE: AUG. 11/09 NTS SHEET 1 OF 3

307 Assembly



