

#### **Features**

- High Voltage
- Low Leakage
- Low Forward Voltage Drop
- Glass Passivated Junction
- Epoxy Meets UL 94 V-0 Flammability Rating
- Halogen Free Available Upon Request By Adding Suffix "-HF"
- Lead Free Finish/RoHS Compliant (Note1) ("P"Suffix Designates Compliant. See Ordering Information)

# 0.2 Amp High Voltage Silicon Rectifier 4000 Volts

## **Maximum Ratings**

- Operating Junction Temperature Range: -55°C to +150°C
- Storage Temperature Range: -55°C to +150°C

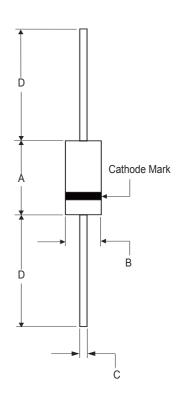
F	MCC Part Number	Device Marking	Maximum Recurrent Peak Reverse Voltage	Maximum RMS Voltage	Maximum DC Blocking Voltage
	R4000GPS	R4000GPS	4000V	2800V	4000V

## Electrical Characteristics @ 25°C Unless Otherwise Specified

Average Forward Current	I <sub>F(AV)</sub>	200mA	T <sub>A</sub> =60°C	
Peak Forward Surge Current	I <sub>FSM</sub>	15A	8.3ms,Half Sine	
Maximum Instantaneous Forward Voltage	V <sub>F</sub>	3.5V	I <sub>FM</sub> =0.5A; T <sub>J</sub> =25°C	
Maximum DC Reverse Current At Rated DC Blocking Voltage	I <sub>R</sub>	5.0µA	T <sub>J</sub> =25°C	
Reverse Recovery Time	t <sub>rr</sub>	>1200nS	I <sub>F</sub> =0.5A;I <sub>R</sub> =1.0A; I <sub>rr</sub> =0.25A	

Notes: 1. High Temperature Solder Exemption Applied, See EU Directive Annex 7a.

# DO-41



DIMENSIONS								
DIM	INCHES		MM		NOTE			
Dilvi	MIN	MAX	MIN	MAX	NOTE			
Α	0.160	0.205	4.10	5.20				
В	0.080	0.107	2.00	2.70	Ф			
С	0.028	0.035	0.71	0.90	Ф			
D	1.000		25.40					



### **Curve Characteristics**

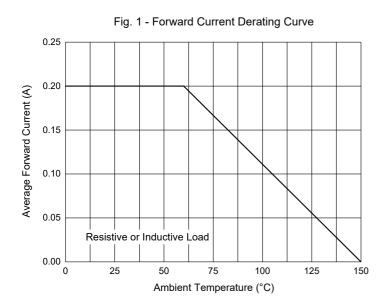


Fig. 3 - Typical Instantaneous Forward Characteristics

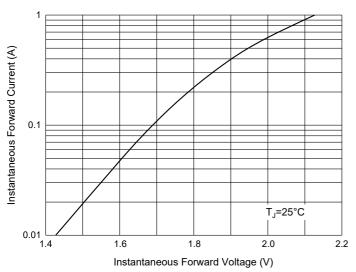


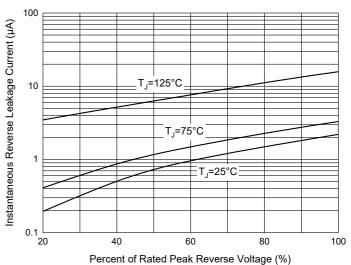
Fig. 2 - Maximum Non-Repetitive Peak Forward Surge
Current

15

8.3 ms Single Half Sine-Wave

Number of Cycles at 60 Hz

Fig. 4 - Typical Reverse Leakage Characteristics





## **Ordering Information**

Device	Packing	
(Part Number)-TP	Tape&Reel: 5Kpcs/Reel	
(Part Number)-AP	Ammo Packing: 5Kpcs/Ammo Box	
(Part Number)-BP	Bulk:1Kpcs/Box,50Kpcs/Carton	

Note: Adding "-HF" Suffix For Halogen Free, eg. Part Number-TP-HF

#### \*\*\*IMPORTANT NOTICE\*\*\*

Micro Commercial Components Corp. reserves the right to make changes without further notice to any product herein to make corrections, modifications, enhancements, improvements, or other changes. Micro Commercial Components Corp. does not assume any liability arising out of the application or use of any product described herein; neither does it convey any license under its patent rights, nor the rights of others. The user of products in such applications shall assume all risks of such use and will agree to hold Micro Commercial Components Corp. and all the companies whose products are represented on our website, harmless against all damages. Micro Commercial Components Corp. products are sold subject to the general terms and conditions of commercial sale, as published at

#### https://www.mccsemi.com/Home/TermsAndConditions.

#### \*\*\*LIFE SUPPORT\*\*\*

MCC's products are not authorized for use as critical components in life support devices or systems without the express written approval of Micro Commercial Components Corporation.

## \*\*\*CUSTOMER AWARENESS\*\*\*

Counterfeiting of semiconductor parts is a growing problem in the industry. Micro Commercial Components (MCC) is taking strong measures to protect ourselves and our customers from the proliferation of counterfeit parts. MCC strongly encourages customers to purchase MCC parts either directly from MCC or from Authorized MCC Distributors who are listed by country on our web page cited below. Products customers buy either from MCC directly or from Authorized MCC Distributors are genuine parts, have full traceability, meet MCC's quality standards for handling and storage. MCC will not provide any warranty coverage or other assistance for parts bought from Unauthorized Sources. MCC is committed to combat this global problem and encourage our customers to do their part in stopping this practice by buying direct or from authorized distributors.