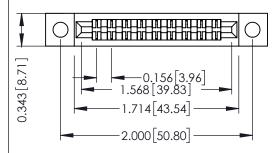
Mounting Option
.128 (3.25) Dia. Mounting Holes

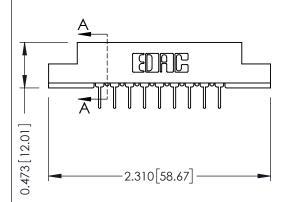
Contact Detail

PC Tail .023x.013(0.58x0.33) - Tail LG=.213(5.41) .156 [3.96] Contact Spacing x .200 [5.08] Row Spacing THIS IS A C.A.D. GENERATED DRAWING DO NOT MAKE MANUAL REVISIONS TO MAS ER.

1220F NOWBER

ORIGINAL





See Accompanying Pages for:

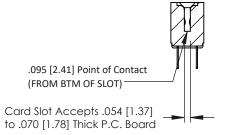
- Contact Bend Details
- Mounting Options

SECTION A-A

307 ENG MASTER

DATE: AUG. 11/09

SHEET 1 OF 3



307 / 357 Card Edge Connector Part Number: 357-018-524-202			ACAD REFERENCE NO.	
			DRAWN: J.LEE	
			CHECKED:	
TORON	EDAC INC	THESE DRAWINGS AND SPECIFICATIONS ARE THE PROPERTY OF EDAC INC.AND SHALL NOT BE REPRODUCED,OR COPIED OR USED AS THE BASIS FOR THE	SCALE: NTS	
	TORONTO, ONTARIO		DRAWING NUMBER	
OUR CONNECTION TO	OHALITY & SERVICE	MANUFACTURE OR SALE OF APPARATUS	307 Assembly	



