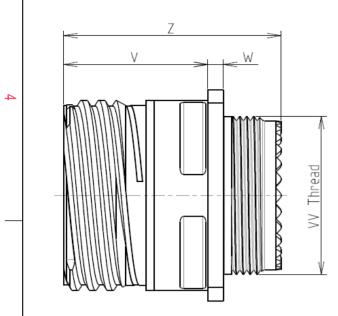
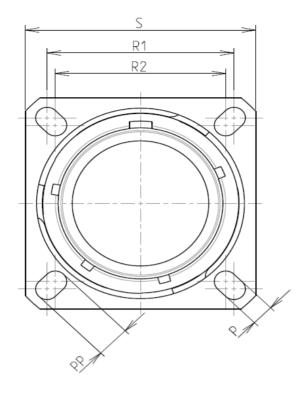
	T	G	н т (m	O
_					







Keying Shown as example

CHARACTERISTICS

-Salt Spray

BASIC SERIES:

SHELL SIZE : 17

SHELL TYPE : Square Flange Receptacle

PLATING : X = Without Plating

Н

CONTACT TYPE : Standard Crimp Contact

ယ

 \sim

-Standard : Based on MIL-DTL-38999 Series III

-Shell Material	: Composite				
-Shell Plating	: Without Plating				
-Insulator	: Thermoplastic				
-Contacts	: Copper Alloy				
-Seals & Grommet	: Silicon Elastomer				
-Contact Plating	: Gold over copper Alloy 0.8 μm minimum				
-Durability	: 500 Mating cycles				
-Delivered with Souriau contacts and Accessories					
-Temperature Range	: -65°C to +175°C				

: 2000 hours

8D 0

G

17

Dim Nominal				
Р	3.25±0.2			
PP	4.93±0.2			
R1	26.97			
R2	24.61			
S	33.3±0.3			
V	20.83+0/-1.25			
W	2.1/2.5			
Z	31.5 Max			
VV THREAD	M25x1-6g			




Image: Source of the Products which does not comply with the Specifications issued by either of the Parties or by a third party (professional recommendation, technical notice.) 2 Source of the Products which does not comply with the Specifications issued by either of the Parties or by a third party (professional recommendation, technical notice.) 2 PN: 8D017X20BD MOD N* Date: Composite Receptacle 8D series Image: Source of the Product Step property of source of step property of source of step property of source of source of step property of source of source of step property of source of sourc	C		Β	I	А			
LAYOUT SHOWN AS EXAMPLE SOURIAU shall not be liable for any non-conformity or damage due to a use of the Products which does not comply with the Specifications issued by either of the Parties or by a third party (professional recommendation, technical notice.) 2 Image: Source of the Parties or by a third party (professional recommendation, technical notice.) 2 PN: 8D017X20BD MOD N° MOD N° PN: 8D017X20BD MOD N° Date: CUSTOMER DRAWING Customer DRAWING Date: CUSTOMER DRAWING Of General linear Tolerances: PRDS / PROJECT This document is the property of SOURIAU SOURIAU COM WWW.SOURIAU.COM This document is the property of SOURIAU SHEET 1/2							4	
due to a use of the Products which does not comply with the Specifications issued by either of the Parties or by a third party (professional recommendation, technical notice.) 2 	LAY	OUT SHOWN AS EXA	MPLE				3	
Drawing Update MOD N° Latest modification - by MOD N° Date: CUSTOMER DRAWING COmposite Receptacle 8D series Image: Defension of the property of the property of the property of the property of SOURIAU to the reproduced or communicated without permission Image: Defension of the property of the propert	due to a use of the Products which does not comply with the Specifications issued by either of the Parties or by a third party (professional recommendation, technical notice.)							
Latest modification - by MOD N° Date: CUSTOMER DRAWING COmposite Receptacle 8D series Image: Composite Receptacle 8D series	PN: 8D017X20BD							
General linear Tolerances: ± NPRDS / PROJECT WWW.SOURIAU.COM 859 This document is the property of SOURIAU it must not be reproduced or communicated without permission SOURIAU DRG N° 8D017X20BD-C SHEET 1/2								
Tolerances: 859 1 ± This document is the property of SOURIAU it must not be reproduced or communicated without permission SOURIAU DRG N° SHEET 1/2	Composite Receptacle 8D series							
WWW.SOURIAU.COM SOURIAU it must not be reproduced or communicated without permission SOURIAU DRG N° SHEET 8D017X20BD-C 1/2	$\exists \bigoplus$	Tolerances:		859			1	
8D017X20BD-C 1/2	WWW.SOURIAU.COM it must not be reproduced or communicated without permission							
C B A								
	С		В		А		,	

-	Ŧ	۵	н т	m	U	0
4	(Contact Layout 20* 4# 12			- K	SQUARE FLANGE RECEPTACLE (TYPE 0)
		16#22D 17-20	7			
ω	Ctc A B C D 1 2 3 4 5 6 7 8 9 9 10 11	X Y 0 5.51 3.17 0 0 -5.51 -3.17 0 4.16 7.06 4.29 4.29 7.11 4.03 8.05 1.4 8.05 -1.4 7.11 -4.03 4.29 -4.29 4.16 -7.06 -4.16 -7.06 -4.29 -4.29 -7.11 -4.03				Max. thickness panel for receptacle: Type 0: front m Dim ØA ØA ØA R1 ØT SOURIAU shall not be liable for a due to a use of the Products v the Specifications issued by either (professional recommend)
1	12 13 14 15 16	-8.05 -1.4 -8.05 1.4 -7.11 4.03 -4.29 4.29 -4.16 7.06			B 17-04-1 ISS DATE Designed By: TITLE SCALE NA	Coun FR PN: 8D017 7 Drawing Update Latest modification - by Date: Composit General linear Tolerances: ±
	Н	G	F	E	FORMAT A3 D	WWW.SOURIAU. SOURIAU 8D017X

