

APDA1806SURCK

1.8 x 0.6 mm Right Angle SMD Chip LED Lamp



DESCRIPTIONS

- The Hyper Red source color devices are made with AlGaInP on GaAs substrate Light Emitting Diode
- · Electrostatic discharge and power surge could damage the LEDs
- . It is recommended to use a wrist band or anti-electrostatic glove when handling the LEDs
- All devices, equipments and machineries must be electrically grounded

FEATURES

- 1.8 x 1.5 x 0.6 mm right angle SMD LED, 0.6 mm thickness
- Low power consumption
- · Ideal for backlight and indicator
- Package: 4000 pcs / reel
- Moisture sensitivity level: 3
- Halogen-free
- · Tinned pads for improved solderability
- RoHS compliant

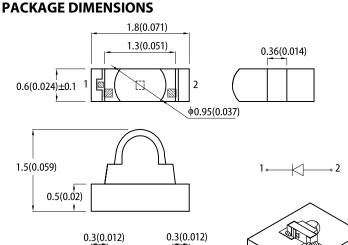
APPLICATIONS

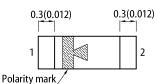
- Backlight
- Status indicator
- · Home and smart appliances
- · Wearable and portable devices
- · Healthcare applications

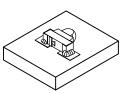
ATTENTION

Observe precautions for handling electrostatic discharge sensitive devices



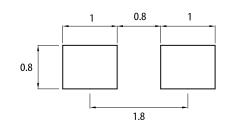






RECOMMENDED SOLDERING PATTERN

(units : mm; tolerance : ± 0.1)



1. All dimensions are in millimeters (inches)

The information of the minimum of the information of the

without prior notice The device has a single mounting surface. The device must be mounted according to the specifications

SELECTION GUIDE

| Part Number | Emitting Color (Material) | Lens Type | lv (mcd) @ 20mA ^[2] | | Viewing Angle ^[1] | |
|---------------|------------------------------|-------------|--------------------------------|-------|------------------------------|--|
| | | | Min. | Тур. | 201/2 | |
| APDA1806SURCK | Hyper Red (AlGaInP) | Water Clear | 1500 | 3600 | 25° | |
| | | | *500 | *1200 | 25 | |

Notes

1. 01/2 is the angle from optical centerline where the luminous intensity is 1/2 of the optical peak value.
2. Luminous intensity / luminous flux: +/-15%.
* Luminous intensity value is traceable to CIE127-2007 standards.

Kingbright

ELECTRICAL / OPTICAL CHARACTERISTICS at T_A=25°C

| Desembles | Osmark al | Facilities Octor | Value | | Unit |
|--|--------------------------------|------------------|-----------|-----|-------|
| Parameter | Symbol | Emitting Color | Typ. Max. | | |
| Wavelength at Peak Emission I_F = 20mA | λ_{peak} | Hyper Red | 645 | - | nm |
| Dominant Wavelength I_F = 20mA | λ_{dom} ^[1] | Hyper Red | 630 | - | nm |
| Spectral Bandwidth at 50% Φ REL MAX I _F = 20mA | Δλ | Hyper Red | 28 | - | nm |
| Capacitance | С | Hyper Red | 35 | - | pF |
| Forward Voltage I_F = 20mA | V _F ^[2] | Hyper Red | 1.95 | 2.5 | V |
| Reverse Current (V _R = 5V) | I _R | Hyper Red | - | 10 | μA |
| Temperature Coefficient of λ_{peak} I _F = 20mA, -10°C ≤ T ≤ 85°C | TC_{\lambdapeak} | Hyper Red | 0.14 | - | nm/°C |
| Temperature Coefficient of λ_{dom} I _F = 20mA, -10°C ≤ T ≤ 85°C | TC _{λdom} | Hyper Red | 0.05 | - | nm/°C |
| Temperature Coefficient of V _F I _F = 20mA, -10°C \leq T \leq 85°C | TCv | Hyper Red | -1.9 | - | mV/°C |

Notes: 1. The dominant wavelength (λd) above is the setup value of the sorting machine. (Tolerance λd : ±1nm.) 2. Forward voltage: ±0.1V. 3. Wavelength value is traceable to CIE127-2007 standards. 4. Excess driving current and / or operating temperature higher than recommended conditions may result in severe light degradation or premature failure.

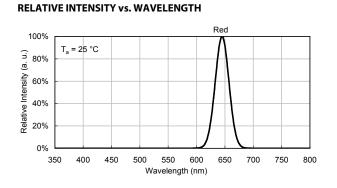
ABSOLUTE MAXIMUM RATINGS at T_A=25°C

| Parameter | Symbol | Value | Unit |
|--|-----------------------------------|------------|------|
| Power Dissipation | P _D | 75 | mW |
| Reverse Voltage | V _R | 5 | V |
| Junction Temperature | Tj | 115 | °C |
| Operating Temperature | T _{op} | -40 to +85 | °C |
| Storage Temperature | T _{stg} | -40 to +85 | °C |
| DC Forward Current | l _F | 30 | mA |
| Peak Forward Current | I _{FM} ^[1] | 185 | mA |
| Electrostatic Discharge Threshold (HBM) | - | 3000 | V |
| Thermal Resistance (Junction / Ambient) | R _{th JA} ^[2] | 770 | °C/W |
| Thermal Resistance (Junction / Solder point) | $R_{thJS}^{[2]}$ | 590 | °C/W |

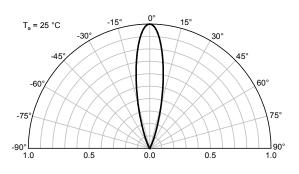
Notes: 1. 1/10 Duty Cycle, 0.1ms Pulse Width. 2. R_{9,JA}, R_{9,JS} Results from mounting on PC board FR4 (pad size≥ 16 mm² per pad). 3. Relative humidity levels maintained between 40% and 60% in production area are recommended to avoid the build-up of static electricity – Ref JEDEC/JESD625-A and JEDEC/J-STD-033.

Kingbright

TECHNICAL DATA



SPATIAL DISTRIBUTION



2.5

2.0

1.5

1.0

0.5

0.0

ပ္

Ta = 25 °

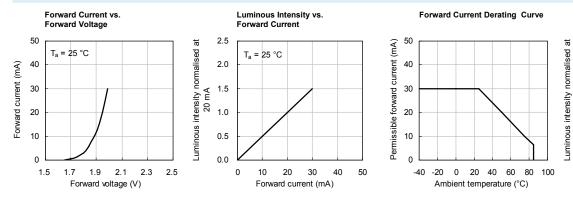
Luminous Intensity vs.

Ambient Temperature

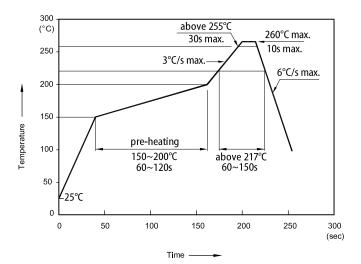
-40 -20 0 20 40 60 80 100

Ambient temperature (°C)

HYPER RED



REFLOW SOLDERING PROFILE for LEAD-FREE SMD PROCESS

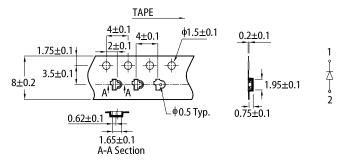


Notes:

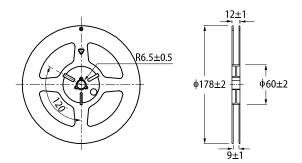
1. Don't cause stress to the LEDs while it is exposed to high temperature.

The maximum number of reflow soldering passes is 2 times.
Reflow soldering is recommended. Other soldering methods are not recommended as they might cause damage to the product.

TAPE SPECIFICATIONS (units:mm)



REEL DIMENSION (units : mm)

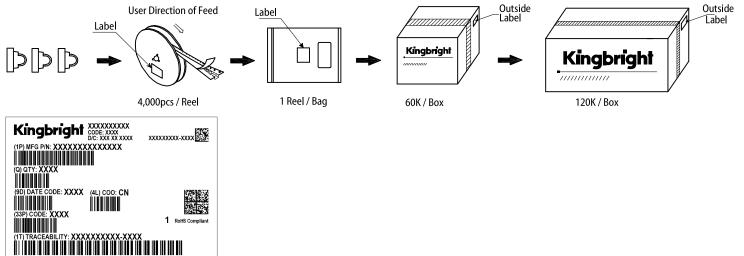


Kingbright

(SP)XXXXXXXXXXX

APDA1806SURCK

PACKING & LABEL SPECIFICATIONS



PRECAUTIONARY NOTES

- The information included in this document reflects representative usage scenarios and is intended for technical reference only.
- The part number, type, and specifications mentioned in this document are subject to future change and improvement without notice. Before production usage customer should refer to the latest datasheet for the updated specifications. 2.
- When using the products referenced in this document, please make sure the product is being operated within the environmental and electrical limits specified in the datasheet. If customer usage exceeds the specified limits, Kingbright will not be responsible for any subsequent issues. The information in this document applies to typical usage in consumer electronics applications. If customer's application has special reliability requirements or have life-threatening 3.
- 4. The contents and information of this document may not be reproduced or re-transmitted without permission by Kingbright. All design applications should refer to Kingbright application notes available at <u>https://www.KingbrightUSA.com/Application</u>
- 5. 6. onNotes