Mounting Option
No Mounting Lugs

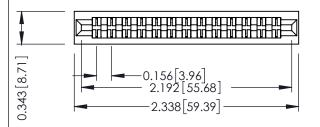
Contact Detail

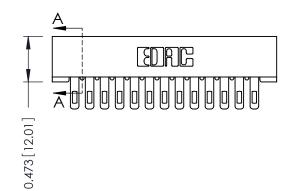
Wire Hole .087x.013(2.21x0.33) - Tail LG .282(7.16) .156 [3.96] Contact Spacing x .200 [5.08] Row Spacing THIS IS A C.A.D. GENERATED DRAWING DO NOT MAKE MANUAL REVISIONS TO MAS



ISSUE NUMBER

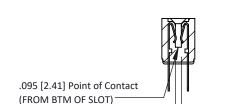
ORIGINAL





See Accompanying Pages for:

- Contact Bend Details
- Mounting Options



SECTION A-A

Card Slot Accepts .054 [1.37] to .070 [1.78] Thick P.C. Board

307 / 357 Card Edge Connector Part Number: 357-026-400-201			
	EDAC INC TORONTO, ONTARIO CANADA	THESE DRAWINGS AND SPECIFICA ARE THE PROPERTY OF EDAC IN SHALL NOT BE REPRODUCED,OR OR USED AS THE BASIS FOR TH	

YOUR CONNECTION TO QUALITY & SERVICE WITHOUT WRITTEN PERMISSION.

	ACAD REFERENCE NO	. 307 ENG MASTER
	DRAWN: J.LEE	DATE: AUG. 11/09
	CHECKED:	DATE:
J **	SCALE: NTS	SHEET 1 OF 3
ED	DRAWING NUMBER	ISSUE
S	307 Assembly	1 1



