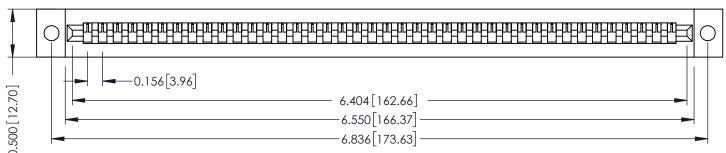
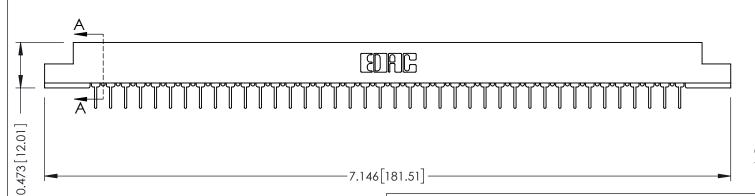
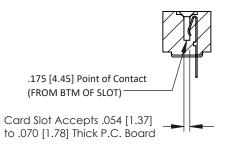
**Mounting Option Contact Detail** PC Tail .023x.013(0.58x0.33) - Tail LG=.213(5.41) .128 (3.25) Dia. Mounting Holes .156 [3.96] Contact Spacing x .200 [5.08] Row Spacing 0.156 [3.96] 0.500[12.70]





SECTION A-A



**See Accompanying Pages for:** 

- **Contact Bend Details**
- **Mounting Options**

307 / 357 Card Edge Connector Part Number: 357-040-531-102

YOUR CONNECTION TO QUALITY & SERVICE WITHOUT WRITTEN PERMISSION.

307 ENG MASTER J.LEE DATE: AUG. 11/09 SHEET 1 OF 3

307 Assembly



