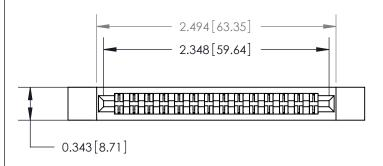
Mounting Option

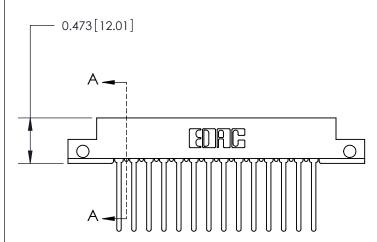
.128 (3.25) Dia. Side Mounting Holes

Contact Detail

Wire Wrap .046x.013(1.17x0.33) - Tail LG=.708(17.98)

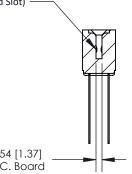
.156 [3.96] Contact Spacing x .200 [5.08] Row Spacing





SECTION A-A

.095 [2.41] Point of Contact (Measured from bottom of Card Slot)



Card Slot Accepts .054 [1.37] to .070 [1.78] Thick P.C. Board

See Accompanying Page for:

Contact Bend Details

807/857 Series High Temp Card Edge Connector Part Number: 857-028-540-212

YOUR CONNECTION TO QUALITY & SERVICE

ACAD REFERENCE NO	. 807 ENG MASTER
DRAWN: J.LEE	DATE: AUG. 11/09
CHECKED:	DATE:
SCALE: NTS	SHEET 1 OF 2
DRAWING NUMBER	ISSUE

807 Assembly

