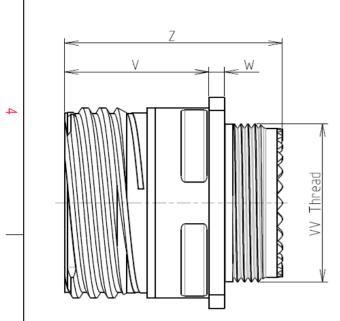
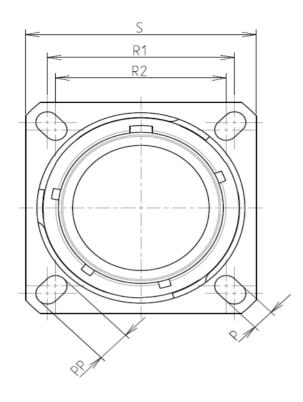

—	۵	П	m	D	0







Keying Shown as example

CHARACTERISTICS

ω

	-Standard : Based on M	/IL-DTL-38999 Series III	Dim	Nom
\square	– -Shell Material	: Stainless Steel	Р	3.25
			РР	4.93
	-Shell Plating	: Nickel	R1	20
	-Insulator	: Thermoplastic	R2	18
	-Contacts	: Copper Alloy	S V	26.2 20.83+
	-Seals & Grommet	: Silicon Elastomer	W	20.85+
\sim	-Contact Plating	: Gold over copper Alloy 0.8μm minimum	Z	31.5
	-Durability	: 500 Mating cycles	VV THREAD	M15
	-Delivered without Sou			
	-Temperature Range	: -65°C to +200°C		
	-Salt Spray	: 500 hours		
	-Mass	: 29.5 g ± 10%		
	BASIC SERIES:	8D 0 - 11 S 35 S D L		
_	SHELL TYPE : Square	Flange Receptacle		Deli
I				

			_		
				dimension	Connector
				Nominal	Dim
				3.25±0.2	Р
SOURIAU shall not be liable for a				4.93±0.2	PP
due to a use of the Products v				20.62	R1
the Specifications issued by either				18.26	R2
(professional recommend				26.2±0.3	S
				20.83+0/-1.25	V
Coun				2.1/2.5	W
FR				31.5 Max	Z
		Γ		M15x1-6g	' THREAD
PN: 8D011					
First Release	07-10-2016	Α			
Latest modification - by	DATE	ISS			
Date:	ed By:	Design			
Stainless St	TITLE				

BASIC SERIES:	8D 0	-	11 S	35	s	D	L				SCALE	-	$ \Rightarrow $	General linear Tolerances:
SHELL TYPE : Square Flange R	eceptacle								Delivered	W/O Contacts	NA		$\neg \Psi$	±
CONTACT TYPE : Standard C	rimp Contact								ORI	IENTATION : D	SOURI	AU	www	.SOURIAU.C
SHELL SIZE : 11								CONTACT TY	PE : SOCKET	(500 Matings)				
PLATING : S = Nickel									CONTACT LA	AYOUT : 11-35	FORMAT			SOURIAU
									-		A3			8D011S3
Н	G				F			E			D		С	

0	σ		A	-			
				4			
LAYOUT SHOWN AS EXA	AMPLE			3			
SOURIAU shall not be liable for any due to a use of the Products which he Specifications issued by either of t (professional recommendation Country FR PN: 8D011S3	ch does not co he Parties or on, technical r Juriso	omply with by a third party		2			
Release test modification - by			 MOD N°	-			
Date:	el Recepta	customer draw					
General linear Tolerances: ±		NPRDS / PROJEC 859		1			
WWW.SOURIAU.COM This document is the property of SOURIAU it must not be reproduced or communicated without permission							
SOURIAU 8D011S35			SHEET 1/2				
C	В		А				

		۵	וד		D	0
		Contact Layout				Panel Cutout
4	×.	$\begin{array}{c} \bullet \\ \bullet \\ \bullet \\ \uparrow \\ \bullet \\ \bullet \\ \uparrow \\ \uparrow \\ \bullet \\ \uparrow \\ \bullet \\ \uparrow \\ \bullet \\ \bullet$			1	SQUARE FLANGE RECEPTACLE (TYPE 0) REAR MOUNTING
	2 +.085 (2.16) 3 +.138 (3.51) 4 +.138 (3.51) 5 +.085 (2.16) 6 +.000 (0.00)	Contacts Insert arrangement 11-35) Location Y-axis (mm) Contact position ID X-axis (mm) Y-axis (mm) Y-axis (mm) 146 (3.71) 8 138 (3.51) 045 (1.14) 045 (1.14) 100 9 138 (3.51) 045 (1.14) 045 (1.14) 045 (1.14) 045 (1.14) 10 085 (2.16) +.118 (3.00) 036 (0.89) 118 (3.00) 118 (3.00) 12 +.049 (1.24) 035 (0.89) 118 (3.00)			2	
	Shell Arrangement Nu size no. co	pplicable to MIL-DTL-38999 only) mber of Size Service Contact Supersedes Intacts contacts rating location 13 22D M All MS27526-35				\ØA_
ယ						Dim ØA ØAA R1 ØT
						SOURIAU shall not be liable for any due to a use of the Products whi the Specifications issued by either of (professional recommendati
N						Country FR
						PN: 8D0115
						016 First Release
					ISS DATE Designed By:	Latest modification - by Date:
					TITLE	Stainless Ste
_					SCALE NA	General linear Tolerances: ±
					SOURIA	WWW.SOURIAU.C
					FORMAT A3	SOURIAU 8D011S3
	Н	G	F	E	D	C

