Mounting Option
.116 (2.95) I.D. Floating Eyelets

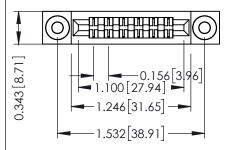
**Contact Detail** 

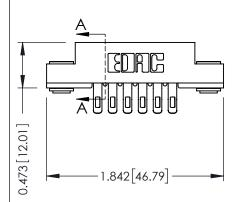
Extender Board Bend (Code 400 Contacts)
.156 [3.96] Contact Spacing x .200 [5.08] Row Spacing

THIS IS A C.A.D. GENERATED DRAWING DO NOT MAKE MANUAL REVISIONS TO MAS ER.

ISSUE NUMBER

ORIGINAL





## **See Accompanying Pages for:**

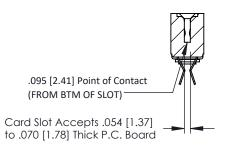
- Contact Bend Details
- Mounting Options

SECTION A-A

307 ENG MASTER

DATE: AUG. 11/09

SHEET 1 OF 3



J.LEE

307 Assembly

NTS

307 / 357 Card Edge Connector			ACAD RE
•			DRAWN:
Part Number: 357-012-455-203			CHECKE
EDDE CONNECTION TO	EDAC INC	THESE DRAWINGS AND SPECIFICATIONS ARE THE PROPERTY OF EDAC INC., AND SHALL NOT BE REPRODUCED, OR COPIED OR USED AS THE RASIS FOR THE	SCALE:
	TORONTO, ONTARIO		DRAWING
	OLIALITY & SERVICE	MANUFACTURE OR SALE OF APPARATUS	



