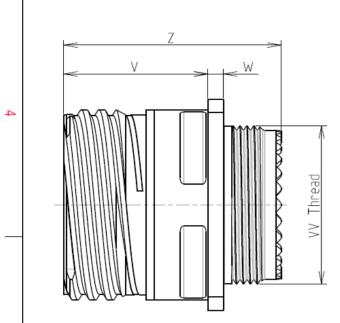
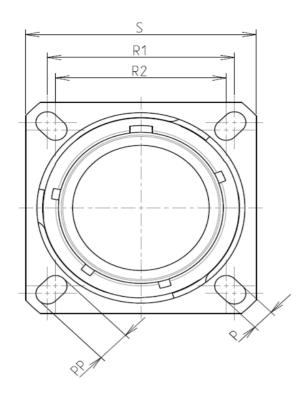
T	Ω	т –	m	C







LAYOUT SHOWN AS

Keying Shown as example

CHARACTERISTICS

BASIC SERIES:

SHELL SIZE : 17

PLATING : S = Nickel

Н

SHELL TYPE : Square Flange Receptacle

CONTACT TYPE : Standard Crimp Contact

ယ

-Standard : Based on MIL-DTL-38999 Series III

	-Shell Material	: Stainless Steel
	-Shell Plating	: Nickel
	-Insulator	: Thermoplastic
	-Contacts	: Copper Alloy
	-Seals & Grommet	: Silicon Elastomer
N	-Contact Plating	: Gold over copper Alloy 0.8µm minimum
	-Durability	: 500 Mating cycles
	-Delivered with Souria	u contacts and Accessories
	-Temperature Range	65°C to +200°C
	-Salt Spray	: 500 hours
	-Mass	: 73.77 g ± 10%

8D 0

G

17

-

S

06

S

F

В

Dim	Nominal	
Р	3.25±0.2	
PP	4.93±0.2	
R1	26.97	
R2	24.61	
S	33.3±0.3	
V	20.83+0/-1.25	
W	2.1/2.5	
Z	31.5 Max	
VV THREAD	M25x1-6g	

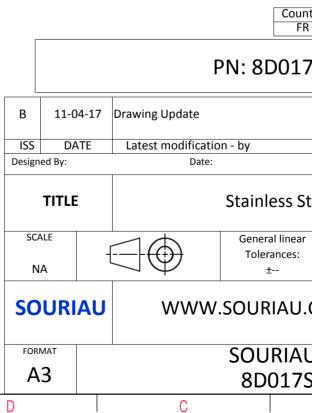
ORIENTATION : B

CONTACT LAYOUT : 17-06

CONTACT TYPE : SOCKET(500 Matings)

Е

SOURIAU shall not be liable for due to a use of the Products the Specifications issued by either (professional recommend



	Φ		А			
					4	
AS EXA	AMPLE				3	
s which er of t indation untry FR	non-conformit th does not co he Parties or to on, technical no Jurisd	mply with by a third part			2	
	1			MOD N°	<u> </u>	
Stee	CUSTOMER DRAWING eel Receptacle 8D series NPRDS / PROJECT 859					
				perty of	1	
	.COM This document is the property of SOURIAU it must not be reproduced or communicated without permission					
	DRG N°			SHEET		
<u>'S0</u>	6SB-C			1/2		
	В		А			

