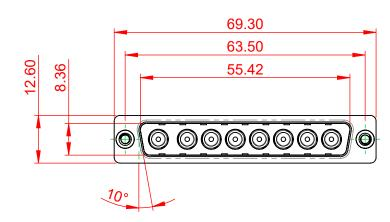
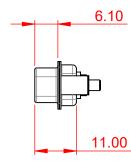


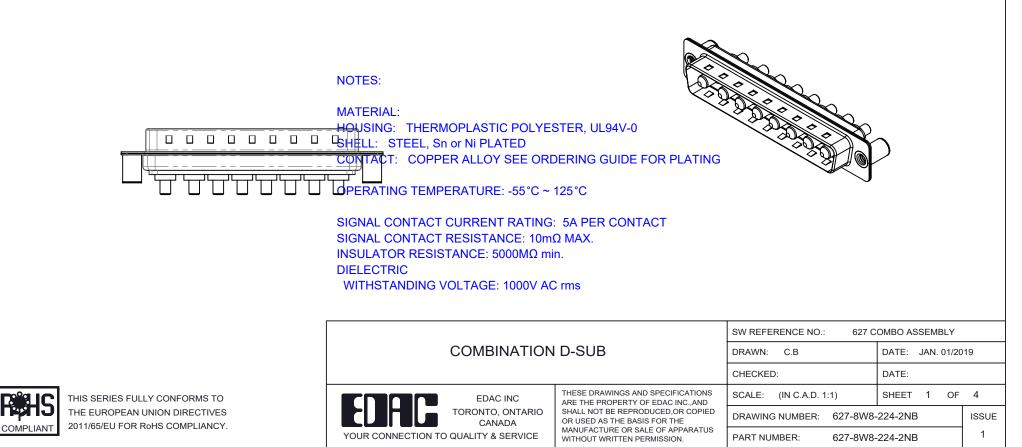
THIS IS A C.A.D. GENERATED DRAWING DO NOT MAKE MANUAL REVISIONS TO MASTER.

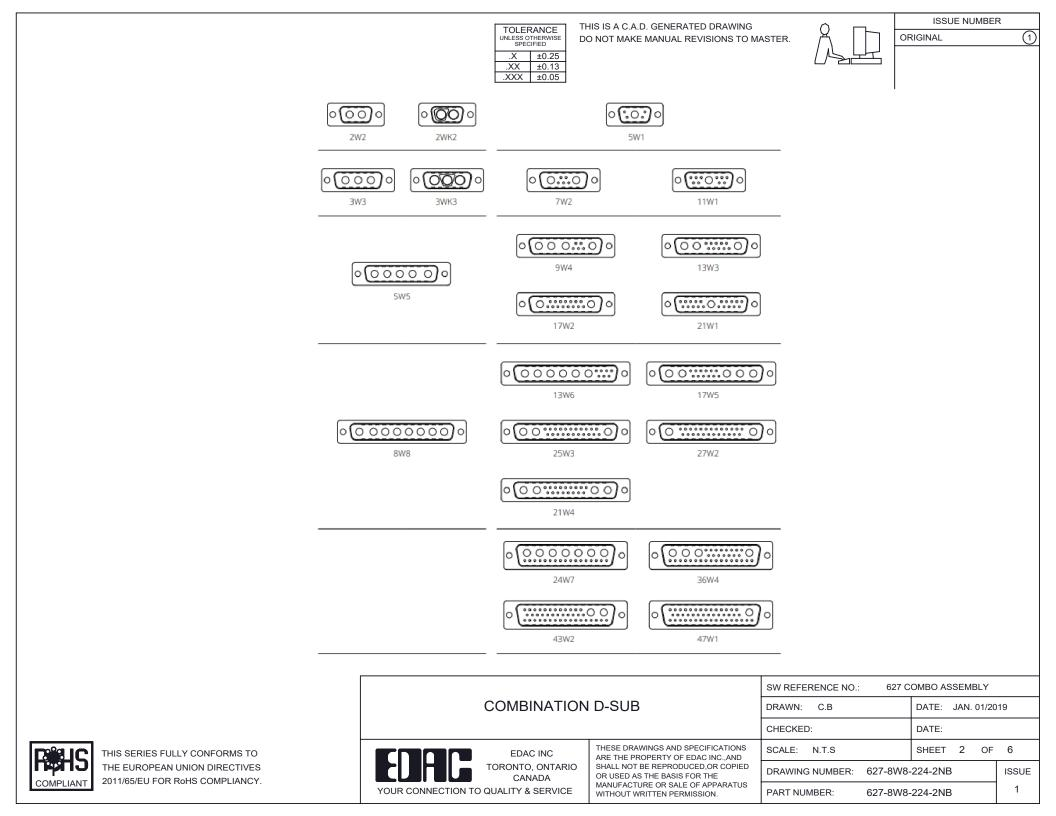
| R | \Box |
|---|--------|
| | \Box |
| | Ļŀ |

ISSUE NUMBER

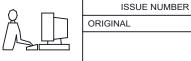








THIS IS A C.A.D. GENERATED DRAWING TOLERANCE UNLESS OTHERWISE SPECIFIED DO NOT MAKE MANUAL REVISIONS TO MASTER. .X ±0.25 .XX ±0.13 .XXX ±0.05





3W3 / 3WK3

5W1 Male/Female

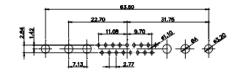
7W2 Male/Female



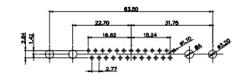


 $\overline{(1)}$

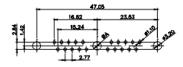
21W4 Male/Female



27W2 Male/Female



21W1 Male/Female

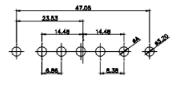


| | - | | | |
|--|---|--------------------------------------|------------|-------|
| | | SW REFERENCE NO.: 627 COMBO ASSEMBLY | | |
| COMBINATION D-SUB | DRAWN: C.B | DATE: JAN. 01/20 |)19 | |
| | | CHECKED: | DATE: | |
| ARE THE PROPERTY OF EDAC TORONTO, ONTARIO CANADA CONNECTION TO CLAUTY & SEDUCED | THESE DRAWINGS AND SPECIFICATIONS ARE THE PROPERTY OF EDAC INC. AND | SCALE: N.T.S | SHEET 3 OF | 4 |
| | SHALL NOT BE REPRODUCED, OR COPIED OR USED AS THE BASIS FOR THE MANUFACTURE OR SALE OF APPARATUS WITHOUT WRITTEN PERMISSION. | DRAWING NUMBER: 627-8W8 | -224-2NB | ISSUE |
| | | PART NUMBER: 627-8W8 | -224-2NB | 1 |

5W5 Male

5W5 Female

COMPLIANT

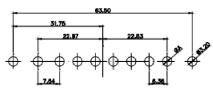


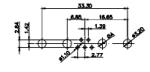
47.00

23.53

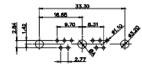
CURRENT RATING / ØA 10A / 2.2 20A / 3.3 30A / 3.7 40A / 4.2

8W8 Male



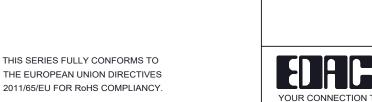


11W1 Male/Female

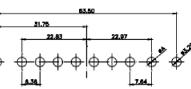


17W2 Male/Female


THIS SERIES FULLY CONFORMS TO THE EUROPEAN UNION DIRECTIVES













 TOLERANCE UNLESS OTHERWISE
 THIS IS A C.A.D. GENERATED DRAWING DO NOT MAKE MANUAL REVISIONS TO MASTER.

 .X
 ±0.25



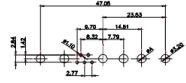




25W3 Male





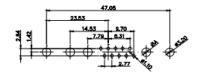




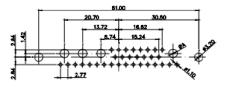
36W4 Female



13W3 Male



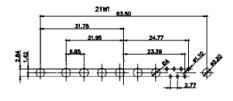
36W4 Male



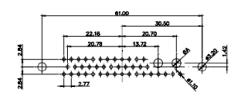
47.05 23.53 9.70 4.05 4.05 9.70 4.05 9.70 4.05 9.70 4.05 9.70 4.05 9.70

₹ 50.50 16.62 15.24 15.24 15.24 15.24 15.24 15.24 15.24 15.24 15.24 15.72 15.24 15.72 15.24 15.72 15.24 15.72 15.72 15.72 15.72 15.72 15.72 15.74 15.72

13W6 Male



43W2 Male

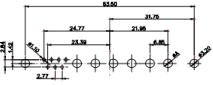




.XX ±0.13 .XXX ±0.05

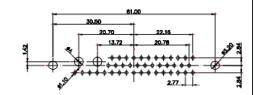
9W4 Female

13W3 Female



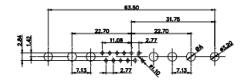


47W1 Female



17W5 Male

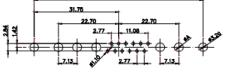
COMPLIANT

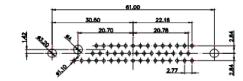




2.77







| | | | SW REFERENCE NO.: 627 COMBO ASSEMBLY | | |
|---|--|--|--------------------------------------|------------------|-------|
| | COMBINATION D-SUB | | DRAWN: C.B | DATE: JAN. 01/20 |)19 |
| | | | CHECKED: | DATE: | |
| THIS SERIES FULLY CONFORMS TO THE EUROPEAN UNION DIRECTIVES 2011/65/EU FOR RoHS COMPLIANCY. | EDAC INC TORONTO, ONTARIO CANADA YOUR CONNECTION TO QUALITY & SERVICE | THESE DRAWINGS AND SPECIFICATIONS ARE THE PROPERTY OF EDAC INC.,AND SHALL NOT BE REPRODUCED,OR COPIED OR USED AS THE BASIS FOR THE MANUFACTURE OR SALE OF APPARATUS WITHOUT WRITTEN PERMISSION. | SCALE: N.T.S | SHEET 4 OF | 4 |
| | | | DRAWING NUMBER: 627-8W8-224-2NB | | ISSUE |
| | | | PART NUMBER: 627-8W8 | -224-2NB | 1 |