

THIS IS A C.A.D. GENERATED DRAWING TOLERANCE UNLESS OTHERWISE SPECIFIED DO NOT MAKE MANUAL REVISIONS TO MASTER. .X ±0.25

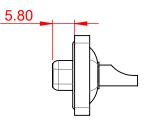


000000

ISSUE NUMBER

ORIGINAL

(1)





.XX ±0.13 .XXX ±0.05

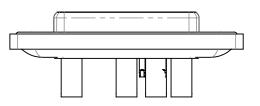
NOTES:



OPERATING TEMPERATURE: -55°C ~ 125°C

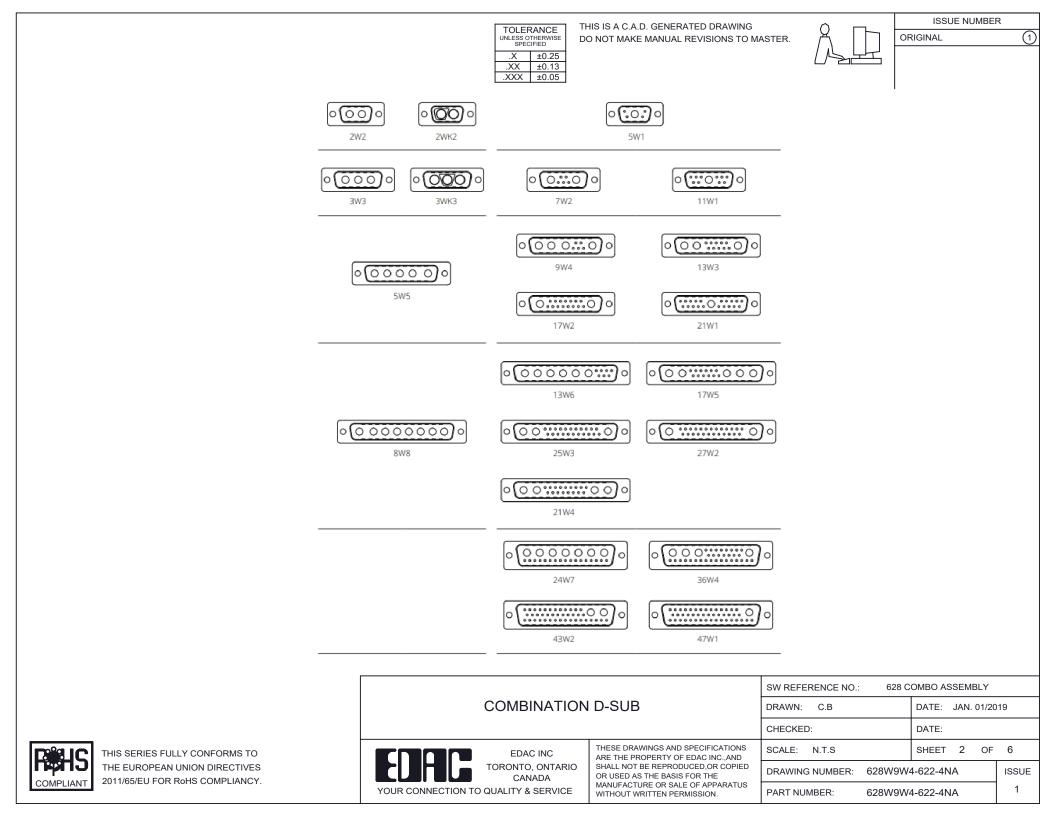
SIGNAL CONTACT CURRENT RATING: 5A PER CONTACT SIGNAL CONTACT RESISTANCE: 10mQ MAX. INSULATOR RESISTANCE: 5000MΩ min. DIELECTRIC WITHSTANDING VOLTAGE: 1000V AC rms

	COMBINATION D-SUB		SW REFERENCE NO.: 628 COMBO ASSEMBLY			
COMB			DRAWN: C.B		DATE: JAN. 01/2019	
			CHECKED:		DATE:	
EDA	C INC	THESE DRAWINGS AND SPECIFICATIONS ARE THE PROPERTY OF EDAC INC.,AND	SCALE: (IN C.A.D. 1	l:1)	SHEET 1 OF	4
YOUR CONNECTION TO QUALITY & SERVICE	SHALL NOT BE REPRODUCED, OR COPIED OR USED AS THE BASIS FOR THE MANUFACTURE OR SALE OF APPARATUS WITHOUT WRITTEN PERMISSION.	DRAWING NUMBER: 628W9W4		4-622-4NA	ISSUE	
		PART NUMBER:	628W9W4	4-622-4NA	1	

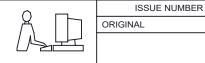




THIS SERIES FULLY CONFORMS TO THE EUROPEAN UNION DIRECTIVES 2011/65/EU FOR RoHS COMPLIANCY.



THIS IS A C.A.D. GENERATED DRAWING TOLERANCE UNLESS OTHERWISE SPECIFIED DO NOT MAKE MANUAL REVISIONS TO MASTER. .X ±0.25 .XX ±0.13 .XXX ±0.05





5W5 Male

5W5 Female

3W3 / 3WK3

5W1 Male/Female

7W2 Male/Female





(1)

21W4 Male/Female



27W2 Male/Female



21W1 Male/Female

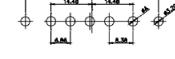
16.6

		1	1W1 Male/Female
	8W8 Female		33.30
		22.97	
		1	7W2 Male/Female
CURRENT RATIN	G/ØA		
10A / 2.2			t* 47.05 *t
20A / 3.3 30A / 3.7 40A / 4.2			
		COMBINAT	ION D-SUB
SERIES FULLY CONFORMS TO EUROPEAN UNION DIRECTIVES /65/EU FOR RoHS COMPLIANCY.	EDA	EDAC INC TORONTO, ONTAF CANADA	THESE DRAWINGS AND SPECIFICATIO ARE THE PROPERTY OF EDAC INC.,AN SHALL NOT BE REPRODUCED,OR COP OR USED AS THE BASIS FOR THE MANUEACTURE OF SAPEARAT



2011/65/EU FOR RoHS COMPLIANCY.

	SW REFERENCE NO.: 628 COMBO ASSEMBLY				
COMBINATION D-SUB		COMBINATION D-SUB DRAWN: C.B DATE: JAN. 01/2019 CHECKED: DATE: EDAC INC THESE DRAWINGS AND SPECIFICATIONS ARE THE PROPERTY OF EDAC INC., AND SHALL NOT BE REPRODUCED, OR COPIED OR USED AS THE BASIS FOR THE MANUFACTURE OR SALE OF APPARATUS SCALE: N.T.S SHEET 3 OF 4 DRAWING NUMBER: 628W9W4-622-4NA ISSUE	DATE: JAN. 01/2019		
		CHECKED:	DATE:		
EDAC INC		SCALE: N.T.S	SHEET 3 OF	4	
	OR USED AS THE BASIS FOR THE	DRAWING NUMBER: 628W9	W4-622-4NA	ISSUE	
YOUR CONNECTION TO QUALITY & SERVICE		PART NUMBER: 628W9	W4-622-4NA	1	



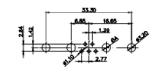
47.05

23.53

8.38

8W8 Male

63.50 31.75 22.97 22.83



626

 TOLERANCE UNLESS OTHERWISE
 THIS IS A C.A.D. GENERATED DRAWING DO NOT MAKE MANUAL REVISIONS TO MASTER.

 .X
 ±0.25

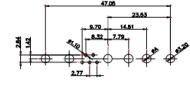






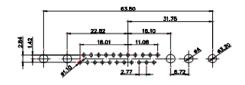
25W3 Male



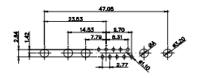




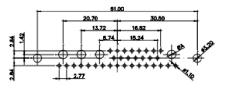
36W4 Female



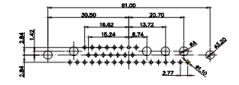
13W3 Male







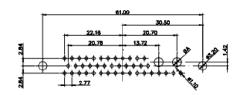




13W6 Male



43W2 Male





.XX ±0.13 .XXX ±0.05

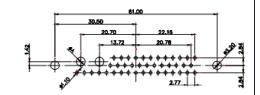
9W4 Female

13W3 Female





47W1 Female



17W5 Male

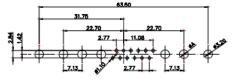
COMPLIANT

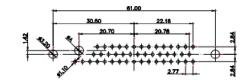




2.77







		SW REFERENCE NO.: 628 COMBO ASSEMBLY			
	COMBINATION	DRAWN: C.B	DATE: JAN. 01/20	19	
			CHECKED:	DATE:	
THIS SERIES FULLY CONFORMS TO THE EUROPEAN UNION DIRECTIVES 2011/65/EU FOR RoHS COMPLIANCY.	EDAC INC TORONTO, ONTARIO CANADA YOUR CONNECTION TO QUALITY & SERVICE	THESE DRAWINGS AND SPECIFICATIONS ARE THE PROPERTY OF EDAC INC.,AND SHALL NOT BE REPRODUCED,OR COPIED OR USED AS THE BASIS FOR THE MANUFACTURE OR SALE OF APPARATUS WITHOUT WRITTEN PERMISSION.	SCALE: N.T.S	SHEET 4 OF	4
			DRAWING NUMBER: 628W9W	4-622-4NA	ISSUE
			PART NUMBER: 628W9W4-622-4NA		1