Connectors (Inlets/Outlets) https://www.schurter.com /PG07

NEMA line Outlet 5-15R tamper restistant, Snap-in Mounting, Front Side, Solder Terminal







With insulation walls between terminals



Description

- Panel mount :
- Snap-in , Front Side
- Line Outlet tramper resistant , Protection class I
- Version with insulation walls between terminals designed for use in power distribution units for household and commercial furnishings required to meet the UL 962 spill test
- Solder terminals

See below: Approvals and Compliances

Characteristics

- Designed for standard applications
- Suitable for use in equipment according to IEC/UL 62368-1
- Other versions on request
- Variants in grey or white

Weblinks

pdf data sheet, html datasheet, General Product Information, Approvals, Distributor-Stock-Check, Accessories, Detailed request for product

Technical Data

Ratings UL/CSA	15A / 125VAC; 60Hz	
Dielectric Strength	> 2 kVAC between L-N	
-	> 2 kVAC between L/N-PE	
	(1 min/50 Hz)	
Allowable Operation Tempe-	-25 °C to 70 °C	
rature		
IP-Protection	front side IP20 acc. to IEC 60529	
	ITOHIL SIDE IFZU ACC. TO IEC 00029	
Protection against electric	Suitable for appliances with protection	
Protection against electric	Suitable for appliances with protection	
Protection against electric shock	Suitable for appliances with protection class I acc. to IEC 61140	
Protection against electric shock Terminal	Suitable for appliances with protection class I acc. to IEC 61140 Solder terminals	

Approvals and Compliances

Detailed information on product approvals, code requirements, usage instructions and detailed test conditions can be looked up in Details about Approvals

SCHURTER products are designed for use in industrial environments. They have approvals from independent testing bodies according to national and international standards. Products with specific characteristics and requirements such as required in the automotive sector according to IATF 16949, medical technology according to ISO 13485 or in the aerospace industry can be offered exclusively with customer-specific, individual agreements by SCHURTER.

Approvals

GE Grou

The approval mark is used by the testing authorities to certify compliance with the safety requirements placed on electronic products. Approval Reference Type: NR021

Approval Logo	Certificates	Certification Body	Description
c FL [°] us	UL Approvals	UL	UL File Number: E502078
Product standa			
Product standards	s that are referenced		
Organization	Design	Standard	Description
መ	Designed according to	UL 498	Standard for Attachment Plugs and Receptacles

Designed according to CSA C22.2 no. 42 General Use Receptacles, Attachment Plugs, and Similar Wiring Devices

NR021

NR021

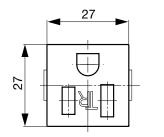
Application standards

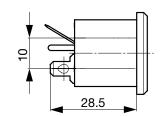
Application standards where the product can be used

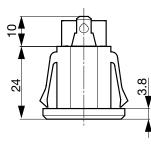
Organization	Design	Standard	Description
IEC	Designed for applications acc.	IEC/UL 62368-1	Audio/video, information and communication technology equipment - Part 1: Safety requirements
Compliances			
The product comp	blies with following Guide Lines		
Identification	Details	Initiator	Description
CE	CE declaration of conformity	SCHURTER AG	The CE marking declares that the product complies with the applicable requirements laid down in the harmonisation of Community legislation on its affixing in accordance with EU Regulation 765/2008.
	RoHS	SCHURTER AG	Directive RoHS 2011/65/EU, Amendment (EU) 2015/863
0	China RoHS	SCHURTER AG	The law SJ / T 11363-2006 (China RoHS) has been in force since 1 March 2007. It is similar to the EU directive RoHS.
REACH	REACH	SCHURTER AG	On 1 June 2007, Regulation (EC) No 1907/2006 on the Registration, Evaluation, Authorization and Restriction of Chemicals 1 (abbreviated as "REACH") entered into force.

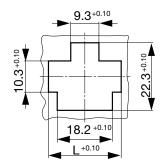
Dimensions [mm]

Version without insulation walls between teminals L-N



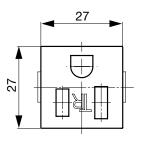


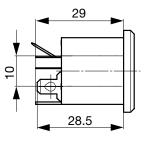


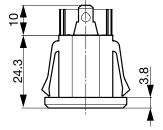


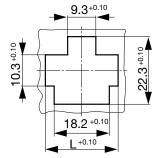
Pannel thickness s	length L
0.8 mm	24.0 mm
1.0 mm	24.6 mm
1.2 mm	25.2 mm
1.6 mm	26.2 mm

Version with insulation walls between teminals L-N









Pannel thickness s	length L
0.8 mm	24.0 mm
1.0 mm	24.6 mm
1.2 mm	25.2 mm
1.6 mm	26.2 mm

All Variants

Туре	Protection Class	Panel mounting	Panel Thickness s [mm]	Terminal	Insulation wall L - N	Color	Order Number	
NR021	I	Snap-in	0.8 -1.6	Solder		black	3-119-053	
NR021	I	Snap-in	0.8 -1.6	Solder	•	black	3-119-054	

Most Popular.

Availability for all products can be searched real-time:https://www.schurter.com/en/Stock-Check/Stock-Check-SCHURTER

Packaging unit	100 Pcs	

Mating Inlets/Plugs

Category / Description

Power Cord Overview complete



VAC19KS, North America, V-Lock cord retaining, 2.0 m, Connector IEC C19, SJT 3x14 AWG, black	6051.2041
VAC19KS, North America, V-Lock cord retaining, 6.0 m, Connector IEC C19, SJT 3x14 AWG, black	3-102-524
VAC19KS, North America, V-Lock cord retaining, 3.0 m, Connector IEC C19, SJT 3x14 AWG, white	6051.2131
VAC19KS, North America, V-Lock cord retaining, 6.0 m, Connector IEC C19, SJT 3x14 AWG, black	6051.2141