Mounting Option
.156 (3.96) Dia. Mounting Holes

Contact Detail

Extender Board Bend (Code 522 Contacts)
.156 [3.96] Contact Spacing x .200 [5.08] Row Spacing

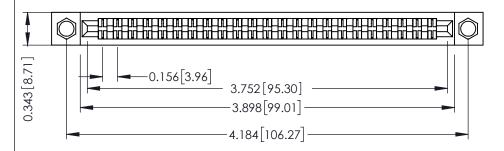
THIS IS A C.A.D. GENERATED DRAWING

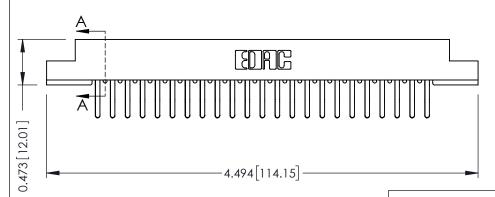
DO NOT MAKE MANUAL REVISIONS TO MAS

ER.

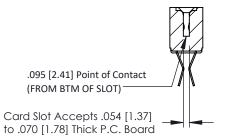
1330E NOMBER

ORIGINAL





SECTION A-A



307 / 357 Card Edge Connector Part Number: 357-046-560-204

EDNC

EDAC INC TORONTO, ONTARIO CANADA

THESE DRAWINGS AND SPECIFICATIONS ARE THE PROPERTY OF EDAC INC.,AND SHALL NOT BE REPRODUCED,OR COPELOR USED AS THE BASIS FOR THE MANUFACTURE OR SALE OF APPARATUS WITHOUT WRITTEN PERMISSION.

DRAWN: J.LEE DATE: AUG. 11/09
CHECKED: DATE:
SCALE: NTS SHEET 1 OF 3
DRAWING NUMBER ISSUE

307 ENG MASTER

YOUR CONNECTION TO QUALITY & SERVICE

307 Assembly

Mounting Options

See Accompanying Pages for:
Contact Bend Details



