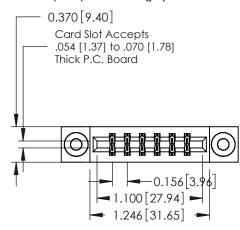
Mounting Option

03-.116 (2.95) I.D. Floating Eyelets



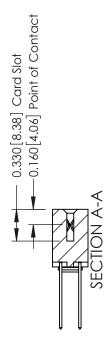
Contact Detail

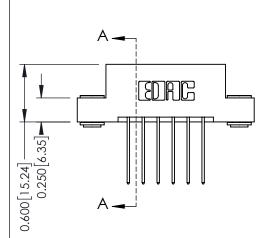
542-Wire Wrap .025 Sq.(0.64 Sq.) - Tail LG=.645(16.38) .156 [3.96] Contact Spacing x .200 [5.08] Row Spacing

THIS IS A C.A.D. GENERATED DRAWING DO NOT MAKE MANUAL REVISIONS TO MASTER.



ISSUE NUMBER 1 ORIGINAL





See Accompanying Pages for:

- **Contact Bend Details**
- **Mounting Options**

337 / 387 Series Card Edge Connector
Part Number: 387-012-542-203



EDAC INC TORONTO, ONTARIO CANADA

THESE DRAWINGS AND SPECIFICATIONS ARE THE PROPERTY OF EDAC INC., AND SHALL NOT BE REPRODUCED, OR COPIED OR USED AS THE BASIS FOR THE MANUFACTURE OR SALE OF APPARATUS WITHOUT WRITTEN PERMISSION.

ACAD REFERENCE NO.	337 ENG MASTER		
DRAWN: J.LEE	DATE: OCT. 06/09		
CHECKED:	DATE:		
SCALE: NTS	SHEET 1	OF 3	
DRAWING NUMBER		ISSUE	
337 Assembly		1	



ISSUE NUMBER

ORIGINAL

1



337 / 387 Series Card Edge Connector		ACAD REFERENCE NO.	337 ENG	G MASTER
Contact Bend Detail	3		DATE: OC	T. 06/09
		CHECKED:	DATE:	
EDAC INC TORONTO, ONTARIO CANADA YOUR CONNECTION TO QUALITY & SERVICE	THESE DRAWINGS AND SPECIFICATIONS ARE THE PROPERTY OF EDAC INC.,AND SHALL NOT BE REPRODUCED, OR COPIED OR USED AS THE BASIS FOR THE MANUFACTURE OR SALE OF APPARATUS WITHOUT WRITTEN PERMISSION.	SCALE: NTS	SHEET	2 OF 3
		DRAWING NUMBER		ISSUE
		337 Assembly		1

