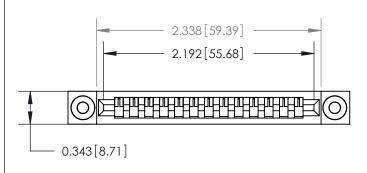
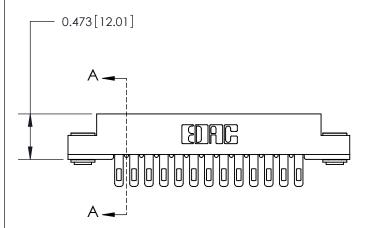
Mounting Option

.116 (2.95) I.D. Floating Eyelets

Contact Detail

Wire Hole .087x.013(2.21x0.33) - Tail LG=.282(7.16) .156 [3.96] Contact Spacing x .200 [5.08] Row Spacing

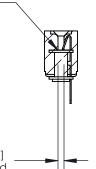






SECTION A-A

.095 [2.41] Point of Contact (Measured from bottom of Card Slot)



Card Slot Accepts .054 [1.37] to .070 [1.78] Thick P.C. Board

See Accompanying Page for:

Contact Bend Details

807/857 Series High Te	emp Card Edge Connector
Part Number: 807-013-405-103	

YOUR CONNECTION TO QUALITY & SERVICE

ACAD REFERENCE NO	. 807 ENG MASTER
DRAWN: J.LEE	DATE: AUG. 11/09
CHECKED:	DATE:
SCALE: NTS	SHEET 1 OF 2
DRAWING NUMBER	ISSUE

807 Assembly

