

## LAURA-WW

~65° wide beam optimized for CREE XP-E. Assembly with black holder and installation tape.

## **SPECIFICATION:**

Dimensions	21.6 x 21.6 mm
Height	13.1 mm
Fastening	tape
ROHS compliant	yes 🛈



# **MATERIALS:**

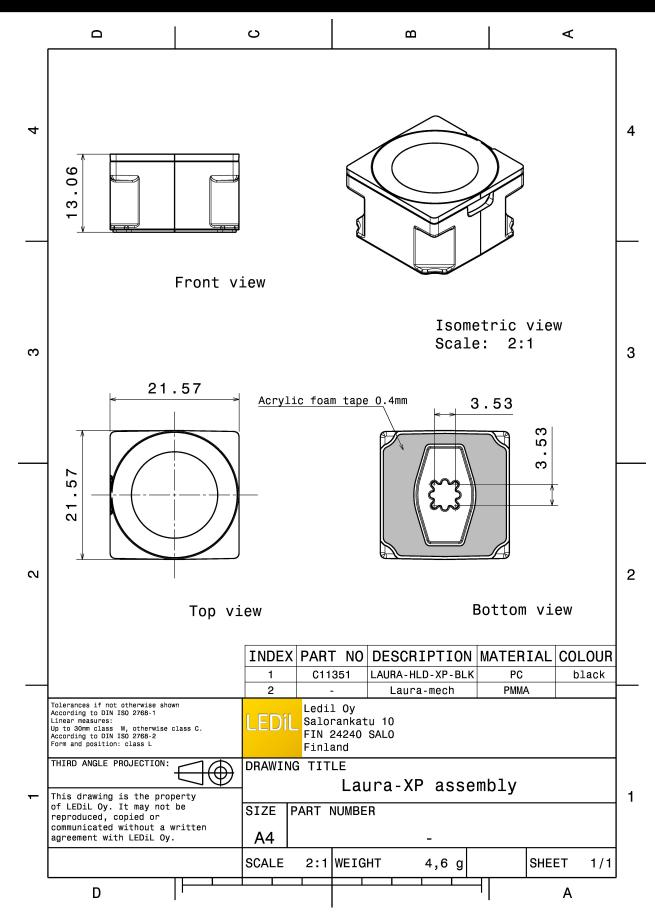
Component	Туре	Material	Colour	Finish
LAURA-WW	Single lens	PMMA		
LAURA-HLD-XP-BLK	Holder	PC	black	
ROSE-TAPE	Tape	Acrylic foam	black	

## **ORDERING INFORMATION:**

Component		Qty in box	MOQ	MPQ	Box weight (kg)
CA11766_LAURA-WW	Single lens	1440	360	180	7.5
» Box size:					

Published: 11/07/2019





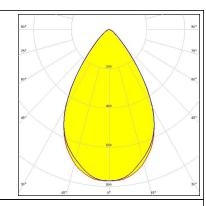
See also our general installation guide: www.ledil.com/installation\_guide



# **OPTICAL RESULTS (MEASURED):**

# CREE . LED

LED FWHM / FWTM 66.0° / 96.0° Efficiency 86 % Peak intensity 0.7 cd/lm LEDs/each optic Light colour White Required components:



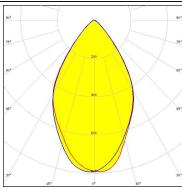
## CREE & LED

LED XP-G FWHM / FWTM 68.0° / 100.0° Efficiency 86 % Peak intensity 0.6 cd/lm LEDs/each optic 1 White Light colour Required components:

### CREE - LED

LED XP-G2  $\mathsf{FWHM}\,/\,\mathsf{FWTM}$ 64.0° / 95.0° Efficiency 84 % Peak intensity 0.8 cd/lm LEDs/each optic Light colour White Required components:

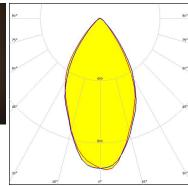




## CREE - LED

XT-E FWHM / FWTM 57.0° / 91.0° Efficiency 87 % Peak intensity 1 cd/lm LEDs/each optic White Light colour Required components:





Published: 11/07/2019




# **OPTICAL RESULTS (MEASURED):**

LED FWHM / FWTM Efficiency	Z5 62.0°
FWHM / FWTM	62.0°
Efficiency	0/
,	%
LEDs/each optic	1
Light colour	White
Required compor	ents:



# **OPTICAL RESULTS (SIMULATED):**





# **PRODUCT** DATASHEET CA11766\_LAURA-WW

### **GENERAL INFORMATION:**

NOTE: The typical beam angle will be changed by different color, chip size and chip position tolerance. The typical total beam angle is the full angle measured where the luminous intensity is half of the peak value.

### **MATERIALS:**

As part of our continuous research and improvement processes, and to ensure the best possible quality and availability of our products, LEDiL reserves the right to change material grades without notice.

### PRODUCT DATA USER AGREEMENT AND DISCLAIMER:

The measured data in the provided downloadable LEDiL Product Datasheets and Mechanical 2D-Drawings is rounded and provided as reference for planning. LEDiL Oy's optical specifications have been verified by conducting performance testing of the products in accordance with the company's quality system. The reported data are averaged results of multiple measurements with typical variation. LEDiL Oy reserves the right to without prior notification make changes and improvements to its products.

LEDiL Oy assumes neither warranty, nor guarantee nor any other liability of any kind for the contents and correctness of the provided data. The provided data has been generated with highest diligence but the provided data may in reality not represent the complete possible variation range of all intrinsic parameters. Therefore, in certain cases a deviation from the provided data could occur.

LEDiL Oy reserves the right to undertake technical changes of its products without further notification which could lead to changes in the provided data. LEDiL Oy assumes no liability of any kind for the possible deviation from any provided data or any other damage resulting from the usage of the provided data.

The user agrees to this disclaimer and user agreement with the download or usage of the provided files.

### **LEDIL Oy**

Joensuunkatu 13 FI-24240 SALO Finland

#### LEDiL Inc.

228 West Page Street Suite D Sycamore IL 60178 USA

## **Ledil Optics Technology** (Shenzhen) Co., Ltd.

# 405, Block B Casic Motor Building Shenzhen 518057 P.R.CHINA

## Local sales and technical support

www.ledil.com/ where\_to\_buy

### **Shipping locations**

Salo, Finland Hong Kong, China

### **Distribution Partners**

www.ledil.com/ where\_to\_buy

Published: 11/07/2019