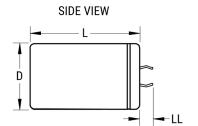


## ELD107M450AR2AA

ELD, Aluminum Electrolytic, 100 uF, 20%, 450 VDC, -25/+105°C

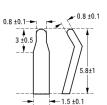


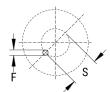


PCB LAYOUT

TERMINAL

**TERMINAL DETAIL** 





Click here for the 3D model.

Dimensions	
D	25mm +1.0mm
L	30mm +2.0mm
S	10mm +/-0.5mm
LL	5.8mm +/-1mm
F	1.5mm +/-0.1mm

## Packaging Specifications Packaging Bulk, Bag Packaging Quantity 200

General Information	
Series	ELD
Dielectric	Aluminum Electrolytic
Description	Snap-In, Aluminum Electrolytic
RoHS	Yes
Lead	2 Pin
AEC-Q200	No

Specifications		
Capacitance	100 uF	
Capacitance Tolerance	20%	
Voltage DC	450 VDC, 500 VDC (Surge)	
Temperature Range	-25/+105°C	
Rated Temperature	105°C	
Life	3000 Hrs	
Dissipation Factor	25% 120Hz 20C	
Resistance	3.316 Ohms (120Hz 20C)	
Ripple Current	0.85 Amps (120Hz 105C)	
Leakage Current	0.9 mA (5min 20°C)	

Statements of suitability for certain applications are based on our knowledge of typical operating conditions for such applications, but are not intended to constitute - and we specifically disclaim - any warranty concerning suitability for a specific customer application or use. This Information is intended for use only by customers who have the requisite experience and capability to determine the correct products for their application. Any technical advice inferred from this Information or otherwise provided by us with reference to the use of our products is given gratis, and we assume no obligation or liability for the advice given or results obtained.