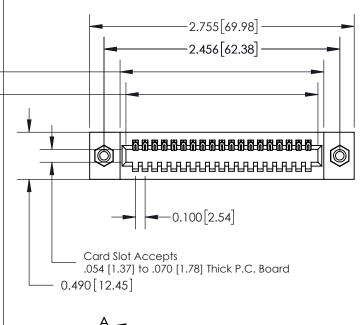
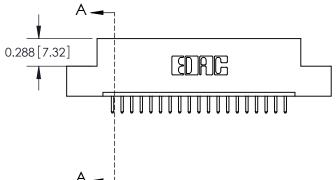
**Mounting Option** 08-#4-40 Unified Threaded Inserts **Contact Detail** 

520-P.C. Tail .025 Sq.(0.64 Sq.) - Tail LG=.175(4.45) .100 [2.54] Contact Spacing x .300 [7.62] Row Spacing





**Mounting Options** 

325 Card Edge Connector Part Number: 325-019-520-108

YOUR CONNECTION TO QUALITY & SERVICE

SHEET 1 OF 2 NTS 325 Assembly

J.LEE

See Accompanying Page for:

0.600[15.24] SECTION A-A

325 ENG MASTER

DATE: OCT. 06/09

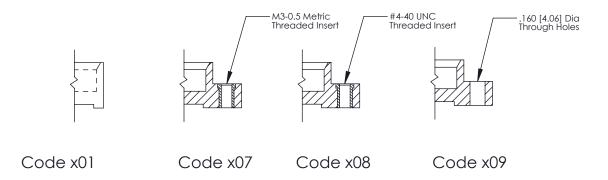
THIS IS A C.A.D. GENERATED DRAWING
DO NOT MAKE MANUAL REVISIONS TO MASTER.



SSUE NUMBER

DRIGINAL

1



	325 Card Edge Connector Mounting Options			ACAD REFERENCE NO. 325 ENG MASTER			
				DRAWN:	J.LEE	DATE: O	CT. 06/09
				CHECKED:		DATE:	
	EDAC INC TORONTO, ONTARIO CANADA YOUR CONNECTION TO QUALITY & SERVICE		OR USED AS THE BASIS FOR THE MANUFACTURE OR SALE OF APPARATUS	SCALE:	NTS	SHEET 2	2 OF 2
		ONIO, ONIARIO		DRAWING	NUMBER		ISSUE
		CANADA		3	25 Assembly		1