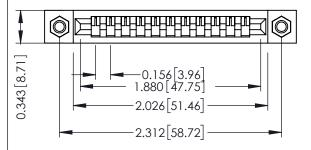
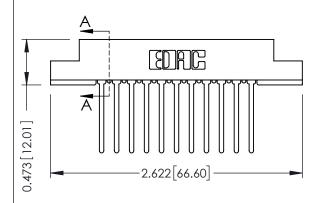
Mounting Option M3-0.5 Metric Threaded Inserts **Contact Detail**

Wire Wrap .046x.013(1.17x0.33) - Tail LG=.708(17.98) .156 [3.96] Contact Spacing x .200 [5.08] Row Spacing

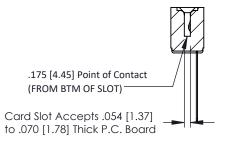




See Accompanying Pages for:

- **Contact Bend Details**
- **Mounting Options**

SECTION A-A



307 / 357 Card Edge Connector Part Number: 357-011-545-107			ACAD REFERENCE NO. 307 ENG MASTER			
			DRAWN:	J.LEE	DATE: AU	G. 11/09
			CHECKED:		DATE:	
EDAC II		THESE DRAWINGS AND SPECIFICATIONS	SCALE:	NTS	SHEET '	OF 3
TORONTO, OI	NIARIO	ARE THE PROPERTY OF EDAC INC.,AND SHALL NOT BE REPRODUCED,OR COPIED OR USED AS THE BASIS FOR THE	DRAWING	NUMBER		ISSUE
UR CONNECTION TO QUALITY & SERVICE	MANUFACTURE OR SALE OF APPARATUS	3	307 Assembly		1	
JUR CUMMECHUM TO QUALITY & 3	DELLAICE	WITHOUT WRITTEN PERMISSION.		,		



