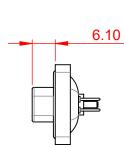


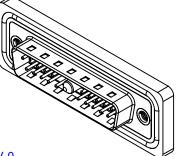
THIS IS A C.A.D. GENERATED DRAWING TOLERANCE UNLESS OTHERWISE SPECIFIED DO NOT MAKE MANUAL REVISIONS TO MASTER.



ISSUE NUMBER ORIGINAL

(1)





NOTES:

MATERIAL:

.X ±0.25

.XX ±0.13 .XXX ±0.05

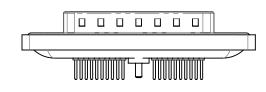
HOUSING: THERMOPLASTIC POLYESTER, UL94V-0 SHELL: STEEL, NICKEL PLATED CONTACT: COPPER ALLOY, GOLD FLASH PLATING

OPERATING TEMPERATURE:

-55°C ~ 125°C

POWER CONTACT CURRENT RATING: 20A POWER CONTACT SIGNAL CONTACT CURRENT RATING: 5A PER CONTACT SIGNAL CONTACT RESISTANCE: $10m\Omega$ MAX. **INSULATOR RESISTANCE:** 5000MΩ min. DIELECTRIC WITHSTANDING VOLTAGE: 1000V AC rms

	SW REFERENCE NO.: 627 COMBO ASSEMBLY			
COMBINATION D-SUB		DRAWN: C.B	DATE: JAN. 01/20	19
		CHECKED:	DATE:	
EDAC INC TORONTO, ONTARIO CANADA	THESE DRAWINGS AND SPECIFICATIONS ARE THE PROPERTY OF EDAC INC.,AND SHALL NOT BE REPRODUCED,OR COPIED OR USED AS THE BASIS FOR THE MANUFACTURE OR SALE OF APPARATUS WITHOUT WRITTEN PERMISSION.	SCALE: (IN C.A.D. 1:1)	SHEET 1 OF	4
		DRAWING NUMBER: 627W21W1224-1NA		ISSUE
YOUR CONNECTION TO QUALITY & SERVICE		PART NUMBER: 627W21V	V1224-1NA	1

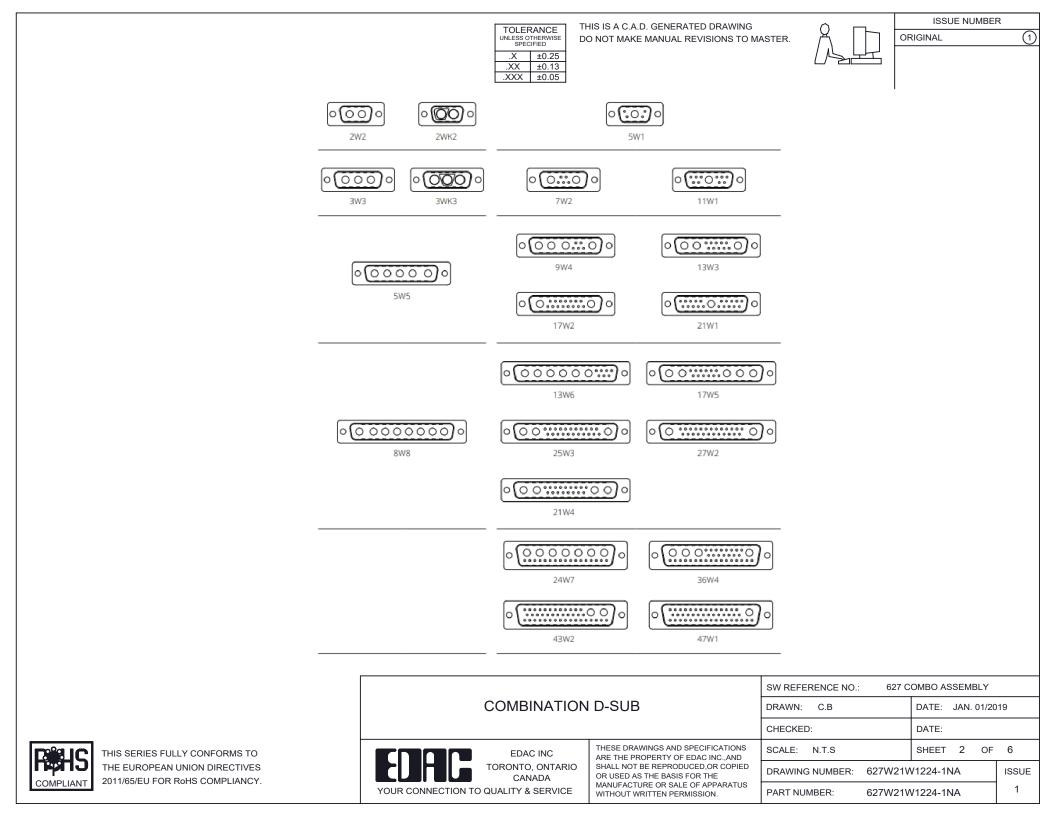


COMPLIANT

21.10

THIS SERIES FULLY CONFORMS TO THE EUROPEAN UNION DIRECTIVES 2011/65/EU FOR RoHS COMPLIANCY.





THIS IS A C.A.D. GENERATED DRAWING TOLERANCE UNLESS OTHERWISE SPECIFIED DO NOT MAKE MANUAL REVISIONS TO MASTER. .X ±0.25 .XX ±0.13 .XXX ±0.05





3W3 / 3WK3

8W8 Male

5W1 Male/Female

7W2 Male/Female





(1)

627W21W1224-1NA

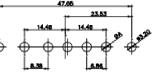
21W4 Male/Female

47.05 23.03 14.48 14.48 0 0 0 0 0 0 0 0 0 0 0 0 0		33.30 33.30 33.30 33.30 40 40 40 40 40 40 40 40 40 4		63.50 31.75 31.75 4 4 4 4 4 4 4 4 4 4 4 4 4 4 4 4 4 4 4	and a second
		11W1 Male/Female	27W2 Male/Femal	e	
47.06 - 14.48 - 14.	V8 Female 53.50 51.78 22.83 22.97 4 4 4 4 4 4 4 4	33.30 16.85 9.70 8.31 9.70		63.50 31.75 2 15.24 2 4 4 4 4 4 4 4 4 4 4 4 4 4 4 4 4 4 4	and the second
		17W2 Male/Female	21W1 Male/Femal	e	
CURRENT RATING / 0 10A / 2.2 20A / 3.3 30A / 3.7 40A / 4.2	ØA	47.05 47.05 13.85 13		47.05 23.63 4 4 4 4 4 4 4 4 4 4 4 4 4	æ
			SW REFERENCE NO.: 627 C	COMBO ASSEMBLY	
	COMBINA	COMBINATION D-SUB		DATE: JAN. 01/20)19
				DATE:	
THIS SERIES FULLY CONFORMS TO	EDAC INC	ARE THE FROFER IT OF EDAG INC., AND	SCALE: N.T.S	SHEET 3 OF	4
THE EUROPEAN UNION DIRECTIVES 2011/65/EU FOR RoHS COMPLIANCY.	TORONTO, ONT CANADA	OR USED AS THE BASIS FOR THE	DRAWING NUMBER: 627W21W1224-1NA ISSUE		
	YOUR CONNECTION TO QUALITY & SERV	VICE MANUFACTURE OR SALE OF APPARATUS	PART NUMBER: 627W21W1224-1NA 1		1

WITHOUT WRITTEN PERMISSION.

5W5 Female

5W5 Male



т 2011/65/EU FOR RoHS COMPLIANCY. COMPLIANT

THIS IS A C.A.D. GENERATED DRAWING TOLERANCE UNLESS OTHERWISE SPECIFIED DO NOT MAKE MANUAL REVISIONS TO MASTER. .X ±0.25







25W3 Male









36W4 Female



13W3 Male











13W6 Male



43W2 Male





17W5 Female



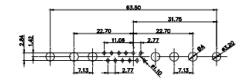


47W1 Female



17W5 Male

COMPLIANT





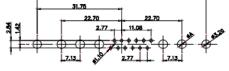
2.77

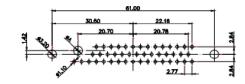


.XX ±0.13 .XXX ±0.05

9W4 Female

13W3 Female





			SW REFERENCE NO.: 627 COMBO ASSEMBLY		
	COMBINATION	DRAWN: C.B	DATE: JAN. 01/20	19	
		CHECKED:	DATE:		
THIS SERIES FULLY CONFORMS TO THE EUROPEAN UNION DIRECTIVES 2011/65/EU FOR RoHS COMPLIANCY.	EDAC INC TORONTO, ONTARIO CANADA YOUR CONNECTION TO QUALITY & SERVICE	THESE DRAWINGS AND SPECIFICATIONS ARE THE PROPERTY OF EDAC INC.,AND SHALL NOT BE REPRODUCED,OR COPIED OR USED AS THE BASIS FOR THE MANUFACTURE OR SALE OF APPARATUS WITHOUT WRITTEN PERMISSION.	SCALE: N.T.S	SHEET 4 OF	4
			DRAWING NUMBER: 627W21	V1224-1NA	ISSUE
			PART NUMBER: 627W21	V1224-1NA	1