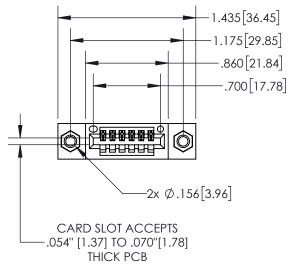
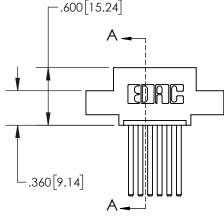
Contact Dimensions: 544-Wire Wrap .050x.025(1.27x0.64) - Tail LG=.750(19.05) .100 (2.54) Contact Spacing x .200 (5.08) Row Spacing





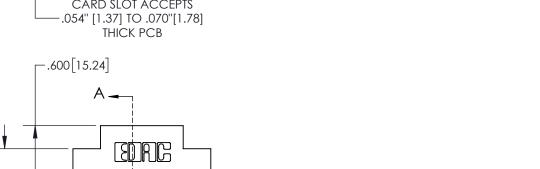
- 845/895 SERIES HIGH TEMP CARD EDGE CONNECTOR PART NUMBER: 845-006-544-407

YOUR CONNECTION TO QUALITY & SERVICE

ACAD REFERENCE NO	. 845-ENG-MASTER
DRAWN: R.STA.MONICA	DATE:MAY.16/2017
CHECKED:	DATE:
SCALE: 1:1	SHEET 1 OF 2
DRAWING NUMBER	ISSUE

845-ENG-MASTER

1.435[36.45] 1.175[29.85] -860[21.84] -700[17.78]	
CARD SLOT ACCEPTS054" [1.37] TO .070"[1.78]	



.330[8.38] **CARD SLOT**

SECTION A-A -.370[9.40]

.160[4.06] POINT OF

CONTACT

INSULATOR MATERIAL: THERMOPLASTIC, UL 94V-0

CONTACT MATERIAL; COPPER TIN ALLOY
CONTACT PLATING: GOLD ON THE MATING AREA, TIN PLATING
ON THE CONTACT TAILS, NICKEL UNDERPLATE







INSULATOR MATERIAL: THERMOPLASTIC POLYESTER, UL 94V-0 DAP MATERIAL AVAILABLE UPON REQUEST

Contact Code 558

CONTACT MATERIAL; COPPER ALLOY CONTACT PLATING: GOLD ON THE MATING AREA, TIN PLATING ON THE CONTACT TAILS, NICKEL UNDERPLATE

845/895 SERIES HIGH TEMP CARD EDGE CONNECTOR CONTACT CODE 555,556,558,559,560 DIMENSIONS

YOUR CONNECTION TO QUALITY & SERVICE

Contact Code 559

	ACAD REFERENCE NO. 845-ENG-MASTER			
	DRAWN: R.STA.MONICA	DATE:MAY.16/2017		
	CHECKED:	DATE:		
	SCALE: 1:1	SHEET 2 OF 2		
D	DRAWING NUMBER	ISSUE		

Contact Code 560

845-ENG-MASTER