

Please be informed that the data shown in this PDF Document is generated from our Online Catalog. Please find the complete data in the user's documentation. Our General Terms of Use for Downloads are valid (http://phoenixcontact.com/download)



Sensor/actuator flush-type plug, with violet contact carrier, 5-pos., M12 SPEEDCON, shielded, B-coded, rear/screw mounting with M16 thread, with straight solder connection

Your advantages

- MI standard pin assignments and codings for signal, data, and power transmission with a uniform design-in design
- For high transmission reliability: optional shield connection to the housing by means of shield contact



Key Commercial Data

| Packing unit | 20 pc |
|--------------|---------------------------|
| GTIN | 4 0 4 6 3 5 6 6 1 7 1 4 7 |
| GTIN | 4046356617147 |

Technical data

Dimensions

| Ambient conditions | Length of the solder pin | 6 mm |
|--------------------|--------------------------|------|
| | Ambient conditions | |

| Ambient temperature (operation) | -25 °C 85 °C (Plug / socket) |
|---------------------------------|------------------------------|
| Degree of protection | IP65/IP67 |

General

| Note | The electrical and mechanical data specified assume that the connector pair is correctly locked and mounted. If the connector is unlocked and if there is a danger of contamination, the connector must be sealed using a protective cap > IP54. Influences arising from litz wires, cables or PCB assembly must also be taken into consideration. |
|-----------------------|--|
| Rated current at 40°C | 4 A |
| Rated voltage | 60 V |
| Rated surge voltage | 1.5 kV |
| Number of positions | 5 |



Technical data

General

| Insulation resistance | \geq 100 M Ω |
|-----------------------------|---------------------------------|
| Coding | B - inverse |
| Standards/regulations | M12 connector IEC 61076-2-101 |
| Status display | No |
| Overvoltage category | П |
| Degree of pollution | 3 |
| Connection method | Solder pins |
| Insertion/withdrawal cycles | > 100 |
| Mounting type | Rear mounting Pg9 With flat nut |

Material

| Flammability rating according to UL 94 | V0 |
|--|------------------------------|
| Contact material | CuZn |
| Contact surface material | Au |
| Contact carrier material | PA 6.6 |
| Material, knurls | Zinc die-cast, nickel-plated |
| Sealing material | NBR |

Cable

| Standards/specifications |
|--------------------------|
|--------------------------|

Standards and Regulations

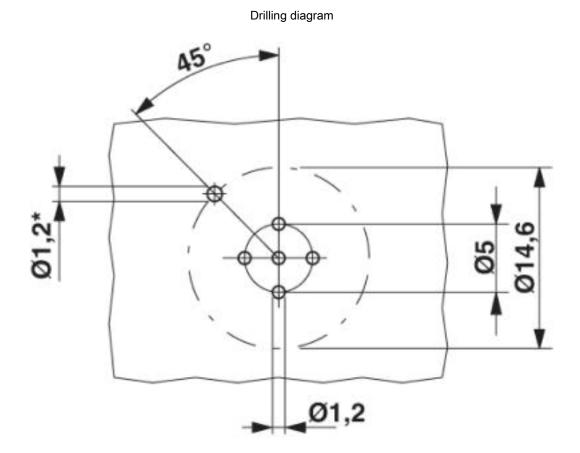
| Standard designation | M12 connector |
|--|-----------------|
| Standards/regulations | IEC 61076-2-101 |
| Flammability rating according to UL 94 | V0 |

Environmental Product Compliance

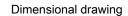
| China RoHS | Environmentally Friendly Use Period = 50 |
|------------|---|
| | For details about hazardous substances go to tab "Downloads", Category "Manufacturer's declaration" |

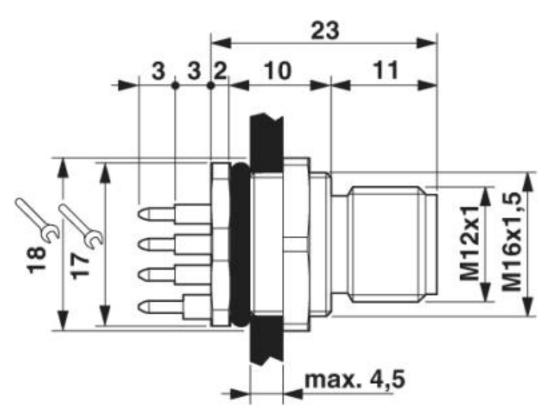
Drawings





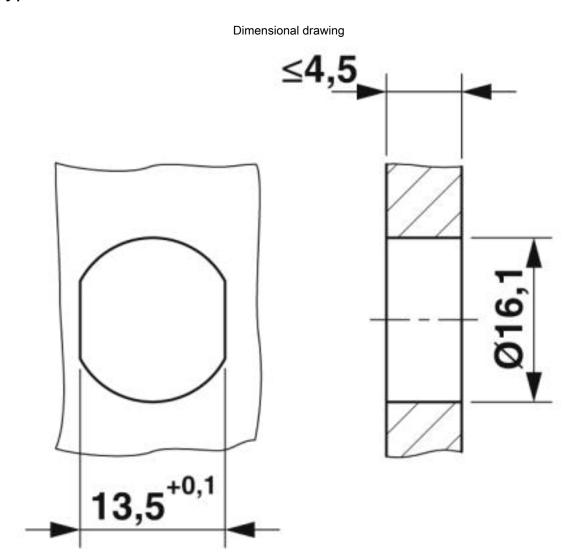






M12 flush-type connector

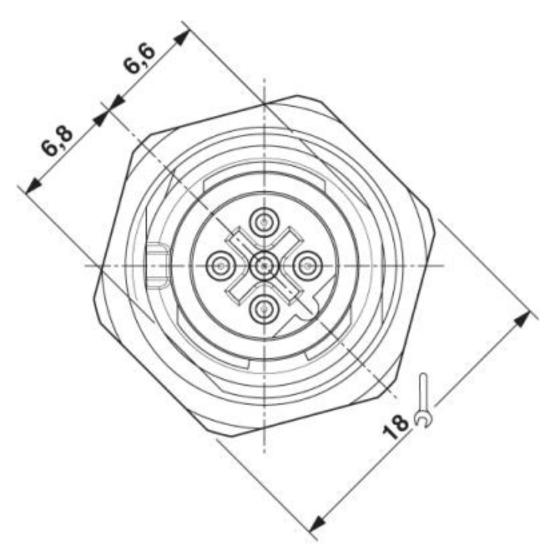




Housing cutout for M16 fastening thread, mounting panel with feed-through hole (alternatively with area as anti-rotation protection for panel thicknesses > 2 mm up to max. 4.5 mm)



Dimensional drawing



M12 front view



Pin assignment M12 male connector, 5-pos., B-coded, male side

Approval details

Approvals Approvals Approvals EAC / cULus Recognized Ex Approvals



Approvals

| EAC EFI | B.01742 |
|----------------|---------|
|----------------|---------|

| cULus Recognized | http://database.ul.com/cgi-bin/XYV/template/LISEXT/1FRAME/index.htm E221474-20140616 | |
|--------------------|--|-------|
| | | |
| Nominal voltage UN | | 60 V |
| Nominal current IN | | 4 A |
| mm²/AWG/kcmil | | 22-20 |

Phoenix Contact 2019 © - all rights reserved http://www.phoenixcontact.com

PHOENIX CONTACT GmbH & Co. KG Flachsmarktstr. 8 32825 Blomberg Germany

Tel. +49 5235 300 Fax +49 5235 3 41200

http://www.phoenixcontact.com