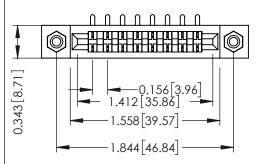
Mounting Option #4-40 Unified Threaded Inserts **Contact Detail**

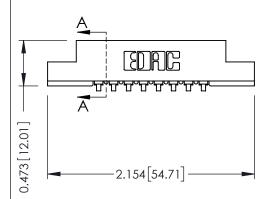
90 Degree Bend (Code 421 Contacts)

.156 [3.96] Contact Spacing x .200 [5.08] Row Spacing

THIS IS A C.A.D. GENERATED DRAWING DO NOT MAKE MANUAL REVISIONS TO MASTER.

ISSUE NUMBER 1 ORIGINAL





See Accompanying Pages for:

- **Contact Bend Details**
- **Mounting Options**

SECTION A-A

307 ENG MASTER

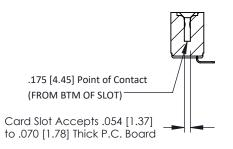
OF 3

ISSUE

DATE: AUG. 11/09

DATE:

SHEET 1



ACAD REFERENCE NO.

NTS

DRAWING NUMBER

J.LEE

307 Assembly

DRAWN:

SCALE:

CHECKED:

307 / 357 Card Edge Connector			
Part Number: 307-008-453-108			
	EDAC INC TORONTO, ONTARIO	THESE DRAWINGS AND SPECIFICATIONS ARE THE PROPERTY OF EDAC INC.,AND SHALL NOT BE REPRODUCED OR COPIED	ŀ

CANADA OR USED AS THE BASIS FOR THE MANUFACTURE OR SALE OF APPARATUS YOUR CONNECTION TO QUALITY & SERVICE WITHOUT WRITTEN PERMISSION.



