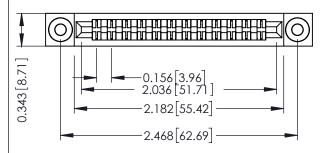
Mounting Option
.116 (2.95) I.D. Floating Eyelets

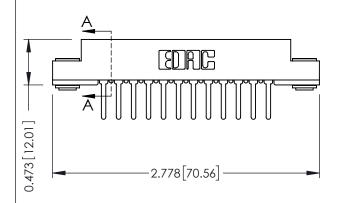
**Contact Detail** 

PC Tail .046x.013(1.17x0.33) - Tail LG=.358(9.09) .156 [3.96] Contact Spacing x .200 [5.08] Row Spacing THIS IS A C.A.D. GENERATED DRAWING DO NOT MAKE MANUAL REVISIONS TO MAS ER.

ISSUE NUMBER

ORIGINAL





## **See Accompanying Pages for:**

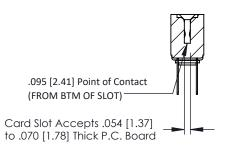
- Contact Bend Details
- Mounting Options

## SECTION A-A

307 ENG MASTER

DATE: AUG. 11/09

SHEET 1 OF 3



J.LEE

307 Assembly

NTS

307 / 357 Card Edge Connector			ACAD RE
Part Number: 307-024-422-203			DRAWN:
FUIT NUTTIDET. 30/-024-422-203			CHECKE
EDDE CONNECTION TO	EDAC INC	THESE DRAWINGS AND SPECIFICATIONS ARE THE PROPERTY OF EDAC INC.,AND SHALL NOT BE REPRODUCED,OR COPIED OR USED AS THE BASIS FOR THE MANUFACTURE OR SALE OF APPARATUS WITHOUT WPITTEN PERMISSION	SCALE:
	TORONTO, ONTARIO CANADA		DRAWING
	OHALITY & SERVICE		;



